

MENDOCINO COAST HEALTH CARE DISTRICT - FORT BRAGG, CALIFORNIA

Facility ID: 10301 NPC 4 Evaluation Report per CAC Section 1.5.2 BLD-00469 Main Hospital BLD-00470 Central Plant BLD-02787 Respiratory Neurophysiology Lab

Date: December 6, 2023 Degenkolb Job Number: C2953019.01



TABLE OF CONTENTS

1.0	Intro	oduction	2
	1.1	Evaluation Methods and Procedures (2022 CAC, Chapter 6, Article Section 1.3.4.1)	
	1.2	Survey Assumptions and Exclusions	
2.0	Site	Information	5
	2.1 2.2 2.3	Regional/Local Map (2022 CAC, Chapter 6, Section 1.3.4.5) Site Plan (2022 CAC, Chapter 6, Section 1.3.4.5) SPC/NPC Building Matrix (2022 CAC, Chapter 6, Section 1.3.4.6)	6
3.0	Buil	ding Information	8
		Exempt Buildings (2022 CAC, Chapter 6, Section 11.01.2.2) Building Descriptions	9
	3.3		
4.0		structural Evaluation1	
	4.1	NPC 4 Deficiencies (2022 CAC, Chapter 6, Section 1.3.4.3)	2
	4.2	4.1.2 Elevator Bracing	
5.0	Refe	erences1	4
Apper	ndix /	A: Critical Care (NPC 3) Areas (2022 CAC, Chapter 6, Section 1.3.4.2)	
Apper	ndix	B: OSHPD/HCAI Remodel Table and Plans	
•••		C: Department Deficiencies/Compliance Table D: NPC Equipment Inventory	
Apper	ndix	E: Reference Documents	
Apper	ndix	F: Clarification of Items to be (or not to be) Surveyed/Cataloged	
Apper	ndix	G: Letters for Buildings Exempt from NPC Evaluation	

i

1.0 Introduction

This Nonstructural Evaluation Report has been developed to meet the requirements of the 2022 California Administrative Code (CAC), Chapter 6, Section 1.5.2.1.1.1 for Mendocino Coast Health Care District (identified as Adventist Health Mendocino Coast in HCAI records) in Fort Bragg for NPC 4 upgrade.

For all acute care buildings rated NPC 2 or NPC 3, the equipment has been cataloged in the component and equipment inventory. Components and equipment with non-compliant anchorage and bracing will need to be mitigated with a bracing project under OSHPD/HCAI permit. Components that have been installed under OSHPD/HCAI permit have been identified as compliant within the inventory tables.

1.1 Evaluation Methods and Procedures (2022 CAC, Chapter 6, Article 1, Section 1.3.4.1)

Surveys of nonstructural components, including medical equipment and architectural items were performed. Architectural items include ceilings, lights, bookshelves, cabinets, and access floors. In-field survey of the above ceiling mechanical, electrical, plumbing, and fire suppression systems was not performed under this report and will therefore be listed as noncompliant where applicable.

The evaluation procedures included:

- Identification of each hospital building at the site, including the building boundaries, seismic separations, names, and dates of construction, and SPC and NPC ratings (see Section 2).
- Identify buildings that are exempt from NPC evaluation (see section 3.1)
- Identification of critical care areas per 2022 CAC Chapter 6, Section 1.3.4.2. Critical care (NPC 3) areas are typically based on department plans provided by the campus (see Appendix A).
- Collection of data including construction documents for the general acute care building and remodel projects within the acute care building (see Appendix B).
- A room-by-room virtual survey was conducted to identify nonstructural components and record detailed information about each piece (equipment type, dimensions, anchorage details, etc.). Component information was input directly into Revit.
- Catalog all surveyed equipment/components and develop an inventory of compliant and deficient components (see Appendix C and D).

1.2 Survey Assumptions and Exclusions

There are various assumptions and exclusions implemented in the development of this report including but not limited to the following:

- For Mendocino Coast Health Care District, department plans did not clearly identify all departments, and therefore, judgment and experience were used to complete Appendix A for Critical Care (NPC 3) Areas.
- Degenkolb cannot guarantee the accuracy of department boundaries. This report was generated for the purposes of achieving NPC 4 by 2030. If the owner chooses to pursue an NPC 4D project instead, then critical care area boundaries must be confirmed at that time.
- Critical care (NPC 3) area is defined per CAC Chapter 6 as follows:

... those special care units, intensive care units, coronary care units, angiography laboratories, cardiac catheterization laboratories, delivery rooms, emergency rooms, operating rooms, postoperative recovery rooms and similar areas in which patients are intended to be subjected to invasive procedures and connected to lineoperated, electromedical devices.

We understand similar (NPC 3) areas may include the following:

- Clinical Laboratory Service Areas. Inclusive is Bacteriology, and all labs required to evaluate treatment of patients in the hospital.
- Pharmaceutical services spaces Inpatient and Outpatient areas inside acute care buildings.
- Radiological services spaces.
- Central supply areas.
- Sterilization and sterile supply areas.
- Clean linen and clean linen holding areas.
- Clean linen and Sterile supply holding areas noted as critical care areas.
- Storage areas for pharmaceutical supplies and equipment.
- Storage areas for radiological supplies and equipment.
- o Outpatient laboratory spaces located in acute care hospital buildings.
- Outpatient pharmacy spaces located in acute care buildings.
- Outpatient radiological service spaces are located in acute care hospital buildings.
- Refer to Appendix F for additional clarification on the approach and assumptions in preparing the Nonstructural Evaluation Report. Appendix F provides real examples of how PIN 68 is implemented along with the types of equipment cataloged in the equipment inventory.

• For the purposes of this report, the term *survey* refers to the act of walking (physically or virtually) the facility and collecting information, and the term *catalog* refers to the act of inventorying the information in the Appendices of this report. An *inventory* is the list (Appendix D) that holds the information from the cataloging process.

2.0 Site Information

2.1 Regional/Local Map (2022 CAC, Chapter 6, Section 1.3.4.5)

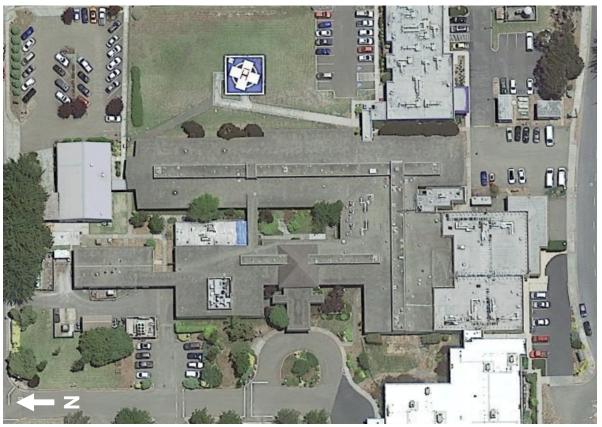
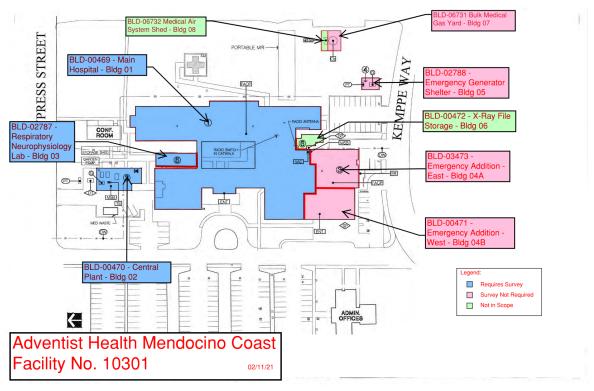


Figure Used with Courtesy of Google Maps

Figure 2.1 – Regional/Local Map



2.2 Site Plan (2022 CAC, Chapter 6, Section 1.3.4.5)

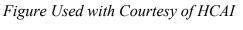


Figure 2.2 – HCAI Facility Site Plan

		•	•	•	•			
#	Building	Building ID Number	OSHPD/HCAI Permit Number	Governing Building Code	Construction Completion Date	Building Type	SPC	NPC
1	Main Hospital	BLD- 00469	None	1967 UBC	1969	02 – Wood, Commercial, Industrial	2	2
2	Central Plant	BLD- 00470	None	1967 UBC	1969	01 – Wood, Light Frame	2	2
3	Emergency Addition - West	BLD- 00471	HS912080	1989 CBC	1995	01 – Wood, Light Frame	4	2
4	X-Ray File Storage	BLD- 00472	HS982041	1995 CBC	2003	01 – Wood, Light Frame	5	4
5	Respiratory Neurophysiology Lab	BLD- 02787	H1196	1979 UBC	1982	01 – Wood, Light Frame	4	2
6	Emergency Generator Shelter	BLD- 02788	HS912080	1989 CBC	1995	01 – Wood, Light Frame	4	3
7	Emergency Addition - East	BLD- 03473	HS912080	1989 CBC	1995	01 – Wood, Light Frame	4	2
8	Bulk Medical Gas Yard	BLD- 06731	SS910594	1989 CBC	1992	00 – No Building Type	N/A	2
9	Medical Air System Shed	BLD- 06732	H210262-23- 00	2019 CBC	Under Construction	00 – No Building Type	5s	4s

2.3 SPC/NPC Building Matrix (2022 CAC, Chapter 6, Section 1.3.4.6)

3.0 Building Information

3.1 Exempt Buildings (2022 CAC, Chapter 6, Section 11.01.2.2)

Buildings may be exempt from an NPC evaluation per 2022 CAC, Chapter 6, Section 11.01.2.2 if the following criteria is met:

- A. The building was designed and constructed under a building permit issued by OSHPD/HCAI.
- B. All subsequent repairs, remodels, additions, and alterations were performed under a permit issued by OSHPD/HCAI.
- C. Fire sprinkler system was designed and installed in conformance with Table 11.1 "Nonstructural Performance Categories".

The following buildings meet criteria A and B and is exempt from criteria C as it does not have an existing fire sprinkler system installed. Therefore, the buildings are exempt from an NPC evaluation and reclassification to NPC4 is requested.

- Emergency Generator Shelter (BLD-02788)
- o Bulk Medical Gas Yard (BLD-06731)

The following buildings meet criteria A and B, but C is not verified. An equipment survey is not required, but a future project to upgrade the fire sprinkler system is required to reclassify the building(s) to NPC 4.

- Emergency Addition East (BLD-03473)
- Emergency Addition West (BLD-00471)

See Appendix G for letters requesting reclassification to NPC 4 for the above buildings. These letters have been submitted separately to HCAI and are included in this report for reference.

The remaining NPC 2 and 3 buildings are not exempt from an NPC evaluation and have therefore been surveyed and are included in this evaluation report.

- Main Hospital (BLD-00469)
- Central Plant (BLD-00470)
- Respiratory Neurophysiology Lab (BLD-02787)

It is noted that the campus may contain buildings that are already NPC 4 or NPC 5 compliant and are not referenced in this section.

3.2 Building Descriptions

Main Hospital (BLD-00469)

The Main Hospital building is a single story, wood framed building that was constructed in 1969. It's roughly a U-shaped structure in plan, built up of rectangular shapes. Above the central corridor of the structure is an attic space to accommodate the MEP that serves the building. The attic extends above the main roof and has wood diaphragms and wood shear walls that frame this space.

The gravity system for the building consists of a wood diaphragm made of wood sheathing with wood joists. The diaphragm is supported by mostly wood-bearing walls and a few steel posts. The foundation system is concrete grade beams.

The lateral system is a plywood sheathed diaphragm that spans between a combination of gypsum/plaster sheathed walls in the interior and plywood sheathed walls at the exterior. Foundation elements are grade beams along the perimeter and interior corridor wall lines. At all other locations, foundation elements are slab-on-grade. A small built-up moment frame provides lateral resistance at the north corridor that connects the east and west ends of the Main Hospital building.

The Main Hospital departments include med-surge, ICU, pharmacy, central supply, surgery, administration, kitchen, and dining departments. See Appendix A for available information regarding departments.

Central Plant (BLD-00470)

The Central Plant is a single-story, wood-frame building constructed in 1969. It's rectangular in plan.

The gravity system for the building consists of a wood diaphragm made of wood sheathing with wood joists. The diaphragm is supported by mostly wood-bearing walls and a few steel posts. The foundation system is concrete grade beams.

The lateral system is a plywood sheathed diaphragm that spans between plywood sheathed walls at the exterior. Foundation elements are grade beams along the perimeter of the building.

The Central Plant departments include mechanical and electrical/communication support spaces. See Appendix A for available information regarding departments.

Respiratory Neurophysiology Lab (BLD-02787)

The Respiratory Neurophysiology Lab is a single-story, prefabricated wood-frame building constructed in 1982. It's rectangular in plan.

The gravity system for the building consists of a wood diaphragm made of wood sheathing with wood joists. The diaphragm is supported by wood-bearing walls. The foundation system is concrete grade beams.

The lateral system is a plywood-sheathed diaphragm that spans between plywood-sheathed shear walls. Foundation elements are grade beams along the perimeter of the building.

The Respiratory Neurophysiology Lab only includes the cardiovascular department. See Appendix A for available information regarding departments.

Emergency Generator Shelter (BLD-02788)

The Emergency Generator Shelter is a single-story, wood-frame building constructed in 1995. It's rectangular in plan.

The gravity system for the building consists of a wood diaphragm made of wood sheathing with wood joists. The diaphragm is supported by mostly wood-bearing walls and a few steel posts. The foundation system is concrete grade beams.

The lateral system is a plywood sheathed diaphragm that spans between plywood sheathed walls at the exterior. Foundation elements are grade beams along the perimeter of the building.

The Emergency Generator Shelter only includes mechanical support space. See Appendix A for available information regarding departments.

Emergency Addition - East (BLD-03473)

The Emergency Addition–East is a single-story, wood-frame building constructed in 1995. It's roughly rectangular in plan.

The gravity system for the building consists of a wood diaphragm made of wood sheathing with wood joists. The diaphragm is supported by mostly wood-bearing walls and a few steel posts. The foundation system is concrete grade beams.

The lateral system is a plywood sheathed diaphragm that spans between plywood sheathed walls at the exterior. Foundation elements are grade beams along the perimeter of the building.

The Emergency Addition–East only includes the emergency department. See Appendix A for available information regarding departments.

Emergency Addition - West (BLD-06731)

The Emergency Addition–West is a single-story, wood-frame building constructed in 1995. It's roughly rectangular in plan.

The gravity system for the building consists of a wood diaphragm made of wood sheathing, and with wood joists. The diaphragm is supported by mostly wood-bearing walls and a few steel posts. The foundation system is concrete grade beams.

The lateral system is a plywood sheathed diaphragm that spans between plywood sheathed walls at the exterior. Foundation elements are grade beams along the perimeter of the building.

The Emergency Addition–West departments include the clinical lab and part of the surgery department. See Appendix A for available information regarding departments.

Bulk Medical Gas Yard (BLD-06731)

The Bulk Medical Gas Yard is an exterior equipment yard that was constructed in 1992. It contains a large liquid oxygen tank that services the facility.

3.3 OSHPD/HCAI Remodels

See Appendix E for a listing of past OSHPD/HCAI renovation projects for the building based on the documents made available prior to the issuance of this evaluation report. See Appendix B for OSHPD/HCAI Remodel Plans that graphically show the remodel history and project extents. Additional remodel project information will be incorporated into the project as new documentation is made available prior to construction.

During the document retrieval and review process, it was identified that the Mendocino Coast Heath Care District facility did not have a large quantity of OSHPD/HCAIpermitted projects. Many of these projects were also smaller in scope and focused on specific equipment or rooms rather than entire department remodels. As such, the number of reference documents considered for this facility is lower than what would be considered at other facilities of a similar size and age. Continued review of permitted projects will be conducted to limit the NPC non-compliant areas of the facility. This will come as an amendment to this report at a later date.

4.0 Nonstructural Evaluation

4.1 NPC 4 Deficiencies (2022 CAC, Chapter 6, Section 1.3.4.3)

Buildings that are rated NPC 2 or 3 and contain ceilings, partitions, components and equipment identified as deficient must be upgraded in compliance with NPC 4 requirements to achieve NPC 4 by January 1, 2030, for the building to remain in operation beyond January 1, 2030.

Appendix C is an inventory of all rooms included in the survey and identifies the NPC compliance status of components, including equipment, ceilings, and above-ceiling systems.

Appendix D is an inventory of all cataloged equipment included in the survey and identifies the NPC compliance status of each piece of equipment. All cataloged equipment is below the ceiling.

4.1.1 Flexible Utility Connections

Utilities crossing existing seismic joints shall be addressed in the following manner:

- Seismic Joints with Non-Acute Buildings: Utilities crossing existing seismic joints between two buildings in which one is a non-acute building shall be considered noncompliant unless additional investigation/validation or retrofit is conducted.
- Seismic Joints with pre-OSA Buildings: Utilities crossing existing seismic joints between two Pre-OSA buildings be considered noncompliant unless additional investigation/validation or retrofit is conducted.
- Seismic Joints with OSA Buildings: Utilities crossing existing seismic joints between two buildings in which the newer building is constructed under OSA permit shall be considered noncompliant unless additional investigation/validation or retrofit is conducted.
- Seismic Joints with OSHPD/HCAI Buildings: Utilities crossing existing seismic joints between two buildings in which the newer building is constructed under OSHPD/HCAI permit shall be considered compliant and no further action necessary.

See Appendix B for the seismic joint conditions for the site:

4.1.2 Elevator Bracing

Elevator guiderail are to be braced to meet NPC 4 requirements. Elevators are identified in Appendix C. All elevator equipment is assumed to be non-compliant at this time.

4.2 NPC 5 Deficiencies (2022 CAC, Chapter 6, Article 11, Section 11.2.4)

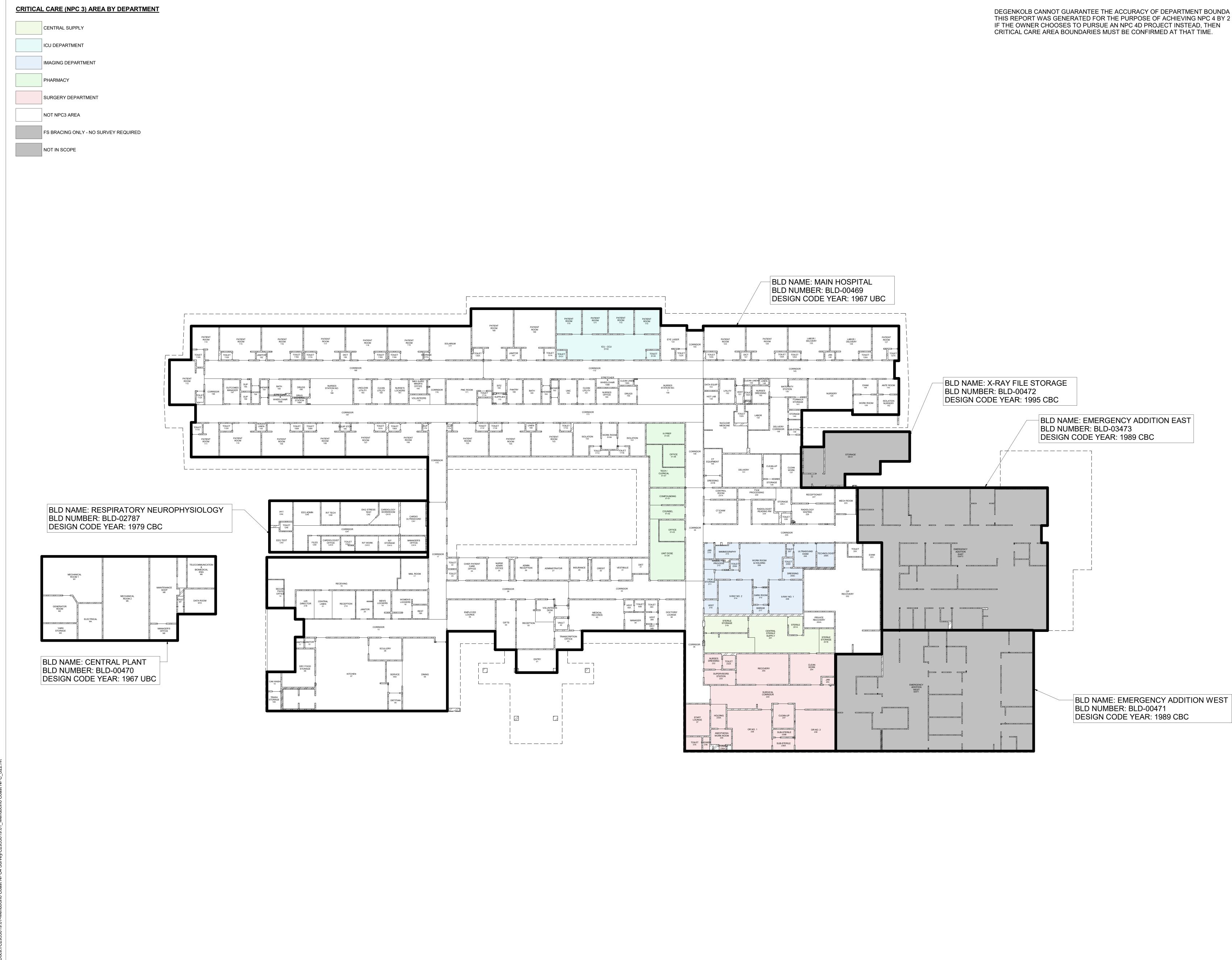
NPC 5 is not included in this report and will be submitted separately.

5.0 References

International Code Council. 2022. California Administrative Code. California Code of Regulations. Chapter 6, Part 1, Title 24. Washington, D.C.

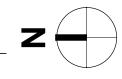
Appendix A

Critical Care (NPC 3) Areas (2022 CAC Chapter 6, Section 1.3.4.2)




MAIN FLOOR - CRITICAL CARE (NPC 3) AREAS

DEGENKOLB CANNOT GUARANTEE THE ACCURACY OF DEPARTMENT BOUNDA THIS REPORT WAS GENERATED FOR THE PURPOSE OF ACHIEVING NPC 4 BY 2 IF THE OWNER CHOOSES TO PURSUE AN NPC 4D PROJECT INSTEAD, THEN CRITICAL CARE AREA BOUNDARIES MUST BE CONFIRMED AT THAT TIME.



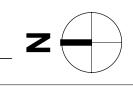
IF THIS D	RAWING IS NOT 30inx42in IT IS A REDU	CED PRINT
Ad	ventist Health	oast
OWNEF	2:	
428 J S Sacram 916.418 www.de	Degenkolb KOLB ENGINEERS treet, Suite 500 ento, CA 95814 .9100 PHONE genkolb.com Number:	
Revisior No	Description	Date
Enlarge	d Plan	
Project		
Н	MENDOCINO COAS ⁻ EALTH CARE DISTRI	
	700 RIVER DRIVE FORT BRAGG, CA 95437	
NC Sheet T	T FOR CONSTRUCT	ION
С	RITICAL CARE (NPC AREAS	3)
Scale:	As	indicated
Job Nun Drawn b		/////// Author
Design I	by:	Designer
Checked Date:	1 by:	Checker
Drawing	Number:	
	A100	
	of She	eets

Appendix B OSHPD/HCAI Remodel Table and Plans



1 MAIN FLOOR - OSHPD/HCAi REMODEL

2/6/2023 4:07



IF THIS D	DRAWING IS NOT 30inx42in IT IS A REDU	CED PRINT
Ad	Ventist Health	loast
OWNER	R:	
	Degenkolb	
428 J S	KOLB ENGINEERS treet, Suite 500 ento, CA 95814	
916.418 www.de	9.9100 PHONE genkolb.com Number:	
Consulta		
Revisior	1	
No	Description	Date
Enlarge	d Plan	
Project		
Н	MENDOCINO COAS ⁻ EALTH CARE DISTRI	
	700 RIVER DRIVE FORT BRAGG, CA 95437	
NC Sheet T		ION
С	DIAGRAMMATIC SHPD/HCAI REMOD PLANS	EL
Scale:	As	indicated
Job Nur		///////
Drawn b Design l		Author Designer
Checke	d by:	Checker
Date: Drawing	Number:	
	A200	
	of She	eets

Appendix C Room Deficiencies/Compliance Table

				â			NPC Com	pliant (X for Def		Applicable)	ject # (Partial) for Comp	oliant or N/	A for Non
Building	Floor	Department	Room Number	Critical Care (Y/N)	Approx Area (SF)	Ceiling Type	Equipment	Ducts	Pipes	ove-Ceiling/Ove	rhead Components Caple Laxo Caple Caple Caple	Fire Sprinklers	Ceiling/Lights
3LD-00469 - MAIN 1OSPITAL - BLDG 01 3LD-00469 - MAIN	Main Floor Main Floor	ADMINISTRATION	13	No	548.26 ft ²	SUSPENDED T-BAR HARD LID							
10SPITAL - BLDG 01 10SPITAL - BLDG 01 1100469 - MAIN	Main Floor	ADMINISTRATION	18 	No No	43.79 ft ²	HARD LID							
OSPITAL - BLDG 01 LD-00469 - MAIN	Main Floor	ADMINISTRATION	19	No	100.80 ft ²	HARD LID							
IOSPITAL - BLDG 01 ILD-00469 - MAIN	Main Floor	ADMINISTRATION	20	No	98.23 ft ²	HARD LID							
IOSPITAL - BLDG 01 BLD-00469 - MAIN	Main Floor	ADMINISTRATION	21A	No	136.63 ft ²	SUSPENDED							
IOSPITAL - BLDG 01 BLD-00469 - MAIN IOSPITAL - BLDG 01	Main Floor	ADMINISTRATION	21	No	106.90 ft ²	T-BAR SUSPENDED T-BAR							
BLD-00469 - MAIN IOSPITAL - BLDG 01	Main Floor	ADMINISTRATION	21B	No	105.53 ft ²	SUSPENDED T-BAR							
BLD-00469 - MAIN OSPITAL - BLDG 01	Main Floor	ADMINISTRATION	14	No	92.40 ft ²	HARD LID							
BLD-00469 - MAIN HOSPITAL - BLDG 01	Main Floor	ADMINISTRATION	17	No	187.68 ft ²	HARD LID							
BLD-00469 - MAIN IOSPITAL - BLDG 01	Main Floor	ADMINISTRATION	15	No	882.42 ft ²	HARD LID							
BLD-00469 - MAIN OSPITAL - BLDG 01	Main Floor	ADMINISTRATION	17	No	437.67 ft ²	SUSPENDED T-BAR							
3LD-00469 - MAIN 1OSPITAL - BLDG 01 3LD-00469 - MAIN	Main Floor Main Floor	ADMINISTRATION	01	No No	294.23 ft ²	SUSPENDED T-BAR HARD LID							
IOSPITAL - BLDG 01 BLD-00469 - MAIN	Main Floor	ADMINISTRATION	02	No	300.57 ft ²	SUSPENDED							
IOSPITAL - BLDG 01 BLD-00469 - MAIN	Main Floor	ADMINISTRATION	02	No	199.47 ft ²	T-BAR SUSPENDED							
IOSPITAL - BLDG 01 BLD-00469 - MAIN	Main Floor	ADMINISTRATION	04	No	307.25 ft ²	T-BAR SUSPENDED							
IOSPITAL - BLDG 01 BLD-00469 - MAIN IOSPITAL - BLDG 01	Main Floor	ADMINISTRATION	41	No	84.96 ft ²	T-BAR SUSPENDED T-BAR							
BLD-00469 - MAIN OSPITAL - BLDG 01	Main Floor	ADMINISTRATION	42	No	30.28 ft ²	SUSPENDED T-BAR							
BLD-00469 - MAIN OSPITAL - BLDG 01	Main Floor	ADMINISTRATION	43	No	98.42 ft ²	SUSPENDED T-BAR							
BLD-00469 - MAIN OSPITAL - BLDG 01	Main Floor	ADMINISTRATION	33	No	466.88 ft ²	SUSPENDED T-BAR							
BLD-00469 - MAIN IOSPITAL - BLDG 01	Main Floor	ADMINISTRATION	28	No	482.27 ft ²	SUSPENDED T-BAR							
BLD-00469 - MAIN IOSPITAL - BLDG 01	Main Floor	ADMINISTRATION	22	No	22.08 ft ²	HARD LID							
BLD-00469 - MAIN IOSPITAL - BLDG 01	Main Floor	ADMINISTRATION	23	No	22.13 ft ²	HARD LID							
BLD-00469 - MAIN OSPITAL - BLDG 01	Main Floor		24	No	132.88 ft ²	SUSPENDED T-BAR							
3LD-00469 - MAIN 1OSPITAL - BLDG 01 3LD-00469 - MAIN	Main Floor Main Floor	ADMINISTRATION	25	No No	101.21 ft ² 106.25 ft ²	SUSPENDED T-BAR SUSPENDED							
IOSPITAL - BLDG 01 BLD-00469 - MAIN	Main Floor	ADMINISTRATION	27	No	142.63 ft ²	T-BAR SUSPENDED							
HOSPITAL - BLDG 01 BLD-00469 - MAIN	Main Floor	ADMINISTRATION	29	No	80.83 ft ²	T-BAR SUSPENDED							
OSPITAL - BLDG 01 BLD-00469 - MAIN	Main Floor	ADMINISTRATION	30	No	80.83 ft ²	T-BAR SUSPENDED							
IOSPITAL - BLDG 01 BLD-00469 - MAIN IOSPITAL - BLDG 01	Main Floor	ADMINISTRATION	31	No	99.58 ft ²	T-BAR SUSPENDED T-BAR							
BLD-00469 - MAIN OSPITAL - BLDG 01	Main Floor	ADMINISTRATION	156	No	241.49 ft ²	SUSPENDED T-BAR							
BLD-00469 - MAIN OSPITAL - BLDG 01	Main Floor	ADMINISTRATION	35	No	346.67 ft ²	SUSPENDED T-BAR							
BLD-00469 - MAIN IOSPITAL - BLDG 01	Main Floor	ADMINISTRATION	36	No	476.78 ft ²	SUSPENDED T-BAR							
BLD-00469 - MAIN IOSPITAL - BLDG 01	Main Floor	ADMINISTRATION	41.1	No	33.33 ft ²	SUSPENDED T-BAR							
BLD-00469 - MAIN IOSPITAL - BLDG 01	Main Floor	AUXILIARY	11	No	15.75 ft ²	HARD LID							
BLD-00469 - MAIN OSPITAL - BLDG 01	Main Floor	AUXILIARY	10	No	49.69 ft ²	HARD LID							
3LD-00469 - MAIN 1OSPITAL - BLDG 01 3LD-00469 - MAIN	Main Floor Main Floor	AUXILIARY	10A 31	No	49.69 ft ²	HARD LID SUSPENDED	HS000745-23	HS090745-23(p	HS000745-23(n	HS000745-23(n	HS090745-23(p HS090)745-23(p	45000744
IOSPITAL - BLDG 01 BLD-00469 - MAIN	Main Floor	AUXILIARY	EXT	No	410.33 ft ²	T-BAR HARD LID	113090743-23	artial)	artial)	artial)		rtial)	
IOSPITAL - BLDG 01 BLD-00469 - MAIN	Main Floor	BIOMED	231B	No	43.53 ft ²	SUSPENDED							
HOSPITAL - BLDG 01 BLD-00469 - MAIN	Main Floor	BIOMED	154	No	99.09 ft ²	T-BAR SUSPENDED							
OSPITAL - BLDG 01 BLD-00469 - MAIN	Main Floor	BIOMED	133	No	368.28 ft ²	T-BAR HARD LID			HS982041(parti				HS9820
IOSPITAL - BLDG 01 BLD-00469 - MAIN IOSPITAL - BLDG 01	Main Floor	CENTRAL SUPPLY	201	Yes	419.22 ft ²	HARD LID		al)	al)	al)	al)		
BLD-00469 - MAIN IOSPITAL - BLDG 01	Main Floor	CENTRAL SUPPLY	201A	Yes	57.50 ft ²	HARD LID							
BLD-00469 - MAIN IOSPITAL - BLDG 01	Main Floor	CENTRAL SUPPLY	201B	Yes	77.58 ft ²	HARD LID							
BLD-00469 - MAIN IOSPITAL - BLDG 01	Main Floor	CENTRAL SUPPLY	218	Yes	150.79 ft ²	HARD LID							
BLD-00469 - MAIN IOSPITAL - BLDG 01	Main Floor	CENTRAL SUPPLY	201.1	Yes	199.40 ft ²	HARD LID						_	
BLD-00469 - MAIN IOSPITAL - BLDG 01	Main Floor		D131	Yes	19.13 ft ²	HARD LID							
LD-00469 - MAIN IOSPITAL - BLDG 01	Main Floor		170	Yes	127.56 ft ²	SUSPENDED T-BAR							
LD-00469 - MAIN OSPITAL - BLDG 01 LD-00469 - MAIN	Main Floor Main Floor	ICU DEPARTMENT	171	Yes	127.69 ft ²	SUSPENDED T-BAR SUSPENDED							
IOSPITAL - BLDG 01 ISLD-00469 - MAIN	Main Floor		172	Yes	127.69 It ⁻	T-BAR SUSPENDED							
OSPITAL - BLDG 01 LD-00469 - MAIN	Main Floor		D135	Yes	26.71 ft ²	T-BAR HARD LID							
IOSPITAL - BLDG 01 SLD-00469 - MAIN	Main Floor	ICU DEPARTMENT	D132	Yes	496.97 ft ²	SUSPENDED							
OSPITAL - BLDG 01 LD-00469 - MAIN	Main Floor	IMAGING DEPARTMENT	231	No	163.54 ft²	T-BAR SUSPENDED							
OSPITAL - BLDG 01 LD-00469 - MAIN	Main Floor	IMAGING DEPARTMENT	231A	No	77.35 ft ²	T-BAR SUSPENDED							
OSPITAL - BLDG 01 LD-00469 - MAIN OSPITAL - BLDG 01	Main Floor	IMAGING DEPARTMENT	226	No	176.23 ft²	T-BAR HARD LID							
LD-00469 - MAIN OSPITAL - BLDG 01	Main Floor	IMAGING DEPARTMENT	227	No	132.46 ft ²	HARD LID							
LD-00469 - MAIN OSPITAL - BLDG 01	Main Floor	IMAGING DEPARTMENT	228	No	21.65 ft ²	HARD LID							
LD-00469 - MAIN IOSPITAL - BLDG 01	Main Floor	IMAGING DEPARTMENT	229	No	119.41 ft ²	HARD LID							
	Main Floor	IMAGING DEPARTMENT	230	No	88.21 ft ²	SUSPENDED		1					

				Main Hospital	- Rooms Deficie	ncies/Compliance		oliant (X for Def	icient, HCAI Proj	ect # HCAI Pro	iect # (Partial) fo	r Compliant or N	N/A for No
uilding	5	artment	oom Number	tical Care (Y/N)	Approx Area (SF)	eiling Type	duipment		Ab	Applicable)	rhead Compone	-	eiling/Lights
.D-00469 - MAIN	Main Floor		2 09A	Critic Yes	18.33 ft ²	HARD LID	Equ	Ď	Pipe	CO	Cal	Fig	Cei
DSPITAL - BLDG 01 D-00469 - MAIN	Main Floor	IMAGING DEPARTMENT	210	Yes	48.75 ft ²	HARD LID							
DSPITAL - BLDG 01 D-00469 - MAIN	Main Floor	IMAGING DEPARTMENT	213	Yes	72.31 ft²	HARD LID							
SPITAL - BLDG 01 D-00469 - MAIN	Main Floor	IMAGING DEPARTMENT	215	Yes	32.29 ft ²	HARD LID							
SPITAL - BLDG 01 D-00469 - MAIN	Main Floor	IMAGING DEPARTMENT	211	Yes	74.21 ft ²	HARD LID							
SPITAL - BLDG 01 D-00469 - MAIN	Main Floor	IMAGING DEPARTMENT	205	No	706.99 ft ²	SUSPENDED							
SPITAL - BLDG 01 D-00469 - MAIN	Main Floor	IMAGING DEPARTMENT	206A	Yes	88.90 ft ²	T-BAR SUSPENDED							
SPITAL - BLDG 01 D-00469 - MAIN	Main Floor	IMAGING DEPARTMENT	206	Yes	111.54 ft ²	T-BAR SUSPENDED							
SPITAL - BLDG 01 D-00469 - MAIN SPITAL - BLDG 01	Main Floor	IMAGING DEPARTMENT	209D	Yes	19.83 ft ²	T-BAR HARD LID							
D-00469 - MAIN DSPITAL - BLDG 01	Main Floor	IMAGING DEPARTMENT	207	Yes	19.17 ft ²	HARD LID							
D-00469 - MAIN DSPITAL - BLDG 01	Main Floor	IMAGING DEPARTMENT	208	Yes	242.65 ft ²	HARD LID							
D-00469 - MAIN DSPITAL - BLDG 01	Main Floor	IMAGING DEPARTMENT	209C	Yes	48.17 ft ²	HARD LID							
D-00469 - MAIN DSPITAL - BLDG 01	Main Floor	IMAGING DEPARTMENT	209	Yes	403.70 ft ²	SUSPENDED T-BAR							
D-00469 - MAIN DSPITAL - BLDG 01	Main Floor	IMAGING DEPARTMENT	212	Yes	52.48 ft ²	HARD LID							
D-00469 - MAIN DSPITAL - BLDG 01	Main Floor	IMAGING DEPARTMENT	217	Yes	29.13 ft ²	HARD LID							
D-00469 - MAIN DSPITAL - BLDG 01	Main Floor	IMAGING DEPARTMENT	214	Yes	243.50 ft ²	HARD LID							
D-00469 - MAIN DSPITAL - BLDG 01	Main Floor	IMAGING DEPARTMENT	216	Yes	40.67 ft ²	HARD LID							
D-00469 - MAIN DSPITAL - BLDG 01	Main Floor	IMAGING DEPARTMENT	226.1	No	77.27 ft ²	HARD LID							
.D-00469 - MAIN DSPITAL - BLDG 01	Main Floor	KITCHEN & DINING	12	No	20.98 ft ²	HARD LID							
D-00469 - MAIN DSPITAL - BLDG 01	Main Floor	KITCHEN & DINING	09	No	192.38 ft ²	HARD LID							
_D-00469 - MAIN OSPITAL - BLDG 01	Main Floor	KITCHEN & DINING	05	No	653.10 ft ²	SUSPENDED T-BAR							
LD-00469 - MAIN OSPITAL - BLDG 01	Main Floor	KITCHEN & DINING	05A	No	101.90 ft ²	HARD LID							
_D-00469 - MAIN OSPITAL - BLDG 01	Main Floor	KITCHEN & DINING	06	No	46.15 ft ²	HARD LID							
-D-00469 - MAIN OSPITAL - BLDG 01	Main Floor	KITCHEN & DINING	07	No	1118.10 ft ²	HARD LID							
.D-00469 - MAIN DSPITAL - BLDG 01	Main Floor	KITCHEN & DINING	08	No	151.92 ft ²	HARD LID							
.D-00469 - MAIN DSPITAL - BLDG 01	Main Floor	MECHANICAL SUPPORT SPACE	225	No	109.99 ft ²	HARD LID							
.D-00469 - MAIN DSPITAL - BLDG 01	Main Floor	MED-SURGE UNIT	112	No	264.07 ft ²	SUSPENDED T-BAR							
-D-00469 - MAIN OSPITAL - BLDG 01	Main Floor	MED-SURGE UNIT	112A	No	17.65 ft ²	HARD LID							
LD-00469 - MAIN OSPITAL - BLDG 01	Main Floor	MED-SURGE UNIT	114	No	154.65 ft ²	SUSPENDED T-BAR							
LD-00469 - MAIN OSPITAL - BLDG 01	Main Floor	MED-SURGE UNIT	114A	No	35.69 ft ²	HARD LID							
LD-00469 - MAIN OSPITAL - BLDG 01	Main Floor	MED-SURGE UNIT	115	No	249.23 ft ²	SUSPENDED T-BAR							
LD-00469 - MAIN OSPITAL - BLDG 01	Main Floor	MED-SURGE UNIT	115A	No	17.69 ft²	HARD LID							
LD-00469 - MAIN OSPITAL - BLDG 01	Main Floor	MED-SURGE UNIT	116	No	249.21 ft ²	SUSPENDED T-BAR							
LD-00469 - MAIN OSPITAL - BLDG 01	Main Floor	MED-SURGE UNIT	116A	No	18.40 ft ²	HARD LID							
LD-00469 - MAIN OSPITAL - BLDG 01	Main Floor	MED-SURGE UNIT	192	No	16.40 ft ²	HARD LID							
LD-00469 - MAIN OSPITAL - BLDG 01	Main Floor	MED-SURGE UNIT	117	No	249.21 ft ²	SUSPENDED T-BAR							
LD-00469 - MAIN OSPITAL - BLDG 01	Main Floor	MED-SURGE UNIT	117A	No	18.40 ft ²	HARD LID							
D-00469 - MAIN DSPITAL - BLDG 01	Main Floor	MED-SURGE UNIT	184	No	16.38 ft ²	HARD LID							
D-00469 - MAIN DSPITAL - BLDG 01	Main Floor	MED-SURGE UNIT	118	No	249.21 ft ²	SUSPENDED T-BAR							
D-00469 - MAIN DSPITAL - BLDG 01	Main Floor	MED-SURGE UNIT	118A	No	18.40 ft ²	HARD LID							
D-00469 - MAIN DSPITAL - BLDG 01	Main Floor	MED-SURGE UNIT	119	No	248.21 ft ²	SUSPENDED T-BAR							
.D-00469 - MAIN DSPITAL - BLDG 01 .D-00469 - MAIN	Main Floor	MED-SURGE UNIT	119A 177	No	18.40 ft ²	HARD LID							
.D-00469 - MAIN DSPITAL - BLDG 01 .D-00469 - MAIN	Main Floor	MED-SURGE UNIT	177 177A	No	284.43 ft ²	SUSPENDED T-BAR HARD LID							
.D-00469 - MAIN DSPITAL - BLDG 01 .D-00469 - MAIN	Main Floor Main Floor	MED-SURGE UNIT	177A 120A	No	8.58 ft ² 25.25 ft ²	HARD LID							
D-00469 - MAIN DSPITAL - BLDG 01 D-00469 - MAIN	Main Floor Main Floor	MED-SURGE UNIT	120A 121A	No	25.25 ft ²	HARD LID							
D-00469 - MAIN DSPITAL - BLDG 01 .D-00469 - MAIN	Main Floor	MED-SURGE UNIT	121A	NO	32.21 ft ²	HARD LID							
D-00469 - MAIN DSPITAL - BLDG 01 .D-00469 - MAIN	Main Floor Main Floor	MED-SURGE UNIT	167	No	32.21 π ² 383.72 ft ²	SUSPENDED							
D-00469 - MAIN DSPITAL - BLDG 01 .D-00469 - MAIN	Main Floor	MED-SURGE UNIT	169	No	383.80 ft ²	T-BAR SUSPENDED							
D-00469 - MAIN DSPITAL - BLDG 01 .D-00469 - MAIN	Main Floor	MED-SURGE UNIT	109 106A	No No	18.54 ft ²	T-BAR HARD LID							
D-00409 - MAIN DSPITAL - BLDG 01 .D-00469 - MAIN	Main Floor	MED-SURGE UNIT	100A 107A	No	18.42 ft ²	HARD LID							
D-00469 - MAIN DSPITAL - BLDG 01 D-00469 - MAIN	Main Floor	MED-SURGE UNIT	107A 108A	N0 No	20.02 ft ²	HARD LID							
D-00469 - MAIN DSPITAL - BLDG 01 D-00469 - MAIN	Main Floor	MED-SURGE UNIT	100A 109A	No	20.02 ft ²	HARD LID							
D-00469 - MAIN D-00469 - MAIN	Main Floor	MED-SURGE UNIT	110A	No	20.02 ft ²	HARD LID							<u> </u>
DSPITAL - BLDG 01 D-00469 - MAIN	Main Floor	MED-SURGE UNIT	111A	No	22.52 ft ²	HARD LID							
D-00403 - MAIN DSPITAL - BLDG 01 .D-00469 - MAIN	Main Floor	MED-SURGE UNIT	178	No	8.58 ft ²	HARD LID							
D-00469 - MAIN DSPITAL - BLDG 01 .D-00469 - MAIN	Main Floor	MED-SURGE UNIT	178	No	16.38 ft ²	HARD LID							
D-00469 - MAIN DSPITAL - BLDG 01 .D-00469 - MAIN	Main Floor Main Floor	MED-SURGE UNIT	185	NO NO	16.88 ft ²	HARD LID							
D-00469 - MAIN DSPITAL - BLDG 01 .D-00469 - MAIN	Main Floor Main Floor	MED-SURGE UNIT	106	No	239.42 ft ²	SUSPENDED							
D-00469 - MAIN DSPITAL - BLDG 01 .D-00469 - MAIN	Main Floor Main Floor	MED-SURGE UNIT	106	No	239.42 π ² 248.05 ft ²	SUSPENDED T-BAR SUSPENDED							
.D-00469 - MAIN DSPITAL - BLDG 01 .D-00469 - MAIN			107			SUSPENDED T-BAR SUSPENDED							
OSPITAL - BLDG 01	Main Floor			No	248.05 ft ²	T-BAR							-
-D-00469 - MAIN OSPITAL - BLDG 01	Main Floor	MED-SURGE UNIT	109	No	248.05 ft ²	SUSPENDED T-BAR							

IF THIS C	RAWING IS NOT 30inx42in IT IS A REDU	CED PRINT
Ad	ventist Health	loast
OWNEF	R:	
428 J S Sacram 916.418 www.de DE Job	Degenkolb KOLB ENGINEERS treet, Suite 500 ento, CA 95814 9100 PHONE genkolb.com Number:	
Consult	ants	
Revisior No	Description	Date
Enlarge	d Plan	
Project	MENDOCINO COAS EALTH CARE DISTRI	
NC Sheet T		ION
MA	AIN HOSPITAL - ROC ICIENCIES/COMPLIA TABLE	
Scale: Job Nun Drawn b Design I Checked Date: Drawing	ıy: by:	/////// Author Designer Checker
	A300	
	of She	eets

				Main Hospital	- Rooms Deficie	encies/Compliance		nliant (Y for Def	cient HCAL Pre-		viect # (Partial) &	or Compliant or N	N/A for No
				,		-	NPC Com	pliant (X for Def		Applicable)	oject # (Partial) fo	or Compliant or N	I/A for Noi
Building	Floor	Department	Room Number	Critical Care (Y/N)	Approx Area (SF)	Ceiling Type	Equipment	Ducts	Pipes	Conduits	Cable Trays	ire Sprinklers	Ceiling/Lights
D-00469 - MAIN DSPITAL - BLDG 01	Main Floor	MED-SURGE UNIT	110	No	248.05 ft ²	SUSPENDED T-BAR			-				
D-00469 - MAIN DSPITAL - BLDG 01	Main Floor	MED-SURGE UNIT	111	No	156.21 ft ²	SUSPENDED T-BAR							
D-00469 - MAIN SPITAL - BLDG 01	Main Floor	MED-SURGE UNIT	189	No	64.21 ft ²	HARD LID							
D-00469 - MAIN SPITAL - BLDG 01	Main Floor	MED-SURGE UNIT	190	No	68.83 ft ²	HARD LID							
D-00469 - MAIN SPITAL - BLDG 01	Main Floor	MED-SURGE UNIT	191	No	28.57 ft ²	HARD LID							
D-00469 - MAIN DSPITAL - BLDG 01	Main Floor		194	No	28.66 ft ²	HARD LID							
D-00469 - MAIN DSPITAL - BLDG 01 D-00469 - MAIN	Main Floor Main Floor	MED-SURGE UNIT	195	No	24.23 ft ² 24.23 ft ²	HARD LID							
D-00469 - MAIN SPITAL - BLDG 01 D-00469 - MAIN	Main Floor	MED-SURGE UNIT	190	No	81.79 ft ²	HARD LID							
D-00409 - MAIN DSPITAL - BLDG 01 D-00469 - MAIN	Main Floor	MED-SURGE UNIT	188B	No	39.99 ft ²	HARD LID							
DSPITAL - BLDG 01 D-00469 - MAIN	Main Floor	MED-SURGE UNIT	188A	No	19.50 ft ²	HARD LID							
DSPITAL - BLDG 01	Main Floor	MED-SURGE UNIT	188	No	237.24 ft ²	SUSPENDED							
DSPITAL - BLDG 01	Main Floor	MED-SURGE UNIT	176	No	89.33 ft ²	T-BAR SUSPENDED							
DSPITAL - BLDG 01 D-00469 - MAIN	Main Floor	MED-SURGE UNIT	179	No	41.96 ft ²	T-BAR SUSPENDED							
DSPITAL - BLDG 01 -D-00469 - MAIN	Main Floor	MED-SURGE UNIT	180	No	52.75 ft ²	T-BAR HARD LID							
DSPITAL - BLDG 01 -D-00469 - MAIN	Main Floor	MED-SURGE UNIT	181	No	88.65 ft ²	HARD LID							
DSPITAL - BLDG 01	Main Floor	MED-SURGE UNIT	182	No	89.84 ft ²	HARD LID							
OSPITAL - BLDG 01 LD-00469 - MAIN	Main Floor	MED-SURGE UNIT	183	No	90.09 ft ²	HARD LID							
OSPITAL - BLDG 01 LD-00469 - MAIN OSPITAL - BLDG 01	Main Floor	MED-SURGE UNIT	186	No	1073.59 ft ²	SUSPENDED T-BAR							
LD-00469 - MAIN OSPITAL - BLDG 01	Main Floor	MED-SURGE UNIT	187	No	1077.79 ft ²	SUSPENDED T-BAR							
LD-00469 - MAIN OSPITAL - BLDG 01	Main Floor	MED-SURGE UNIT	198	No	98.65 ft ²	SUSPENDED T-BAR							
LD-00469 - MAIN OSPITAL - BLDG 01	Main Floor	MED-SURGE UNIT	174	No	7.04 ft ²	HARD LID							
LD-00469 - MAIN OSPITAL - BLDG 01	Main Floor	MED-SURGE UNIT	122	No	149.65 ft ²	SUSPENDED T-BAR							
LD-00469 - MAIN OSPITAL - BLDG 01	Main Floor	MED-SURGE UNIT	122A	No	22.32 ft ²	HARD LID							
LD-00469 - MAIN OSPITAL - BLDG 01	Main Floor	MED-SURGE UNIT	161	No	89.54 ft ²	HARD LID							
LD-00469 - MAIN OSPITAL - BLDG 01	Main Floor	MED-SURGE UNIT	162	No	89.75 ft ²	HARD LID							
LD-00469 - MAIN OSPITAL - BLDG 01	Main Floor	MED-SURGE UNIT	163	No	26.07 ft ²	HARD LID							
LD-00469 - MAIN OSPITAL - BLDG 01	Main Floor	MED-SURGE UNIT	164	No	30.47 ft ²	HARD LID							
LD-00469 - MAIN OSPITAL - BLDG 01	Main Floor	MED-SURGE UNIT	165	No	88.46 ft ²	HARD LID							
LD-00469 - MAIN OSPITAL - BLDG 01	Main Floor	MED-SURGE UNIT	166	No	78.23 ft ²	HARD LID							
LD-00469 - MAIN OSPITAL - BLDG 01	Main Floor	MED-SURGE UNIT	169	No	35.83 ft ²	HARD LID							
LD-00469 - MAIN OSPITAL - BLDG 01	Main Floor	MED-SURGE UNIT	170	No	27.56 ft ²	HARD LID							
LD-00469 - MAIN OSPITAL - BLDG 01	Main Floor		171	No	189.10 ft²	HARD LID							
LD-00469 - MAIN OSPITAL - BLDG 01	Main Floor		171A	No	16.96 ft ²	HARD LID							
LD-00469 - MAIN OSPITAL - BLDG 01 LD-00469 - MAIN	Main Floor Main Floor	MED-SURGE UNIT	171B 171C	No	31.47 ft ² 31.47 ft ²	HARD LID							
D-00469 - MAIN OSPITAL - BLDG 01 LD-00469 - MAIN	Main Floor Main Floor	MED-SURGE UNIT	171C	No	17.67 ft ²	HARD LID							
OSPITAL - BLDG 01 LD-00469 - MAIN	Main Floor	MED-SURGE UNIT	171D	No	20.00 ft ²	HARD LID							
OSPITAL - BLDG 01 LD-00469 - MAIN	Main Floor	MED-SURGE UNIT	171E	No	20.00 ft ²	HARD LID							
OSPITAL - BLDG 01 LD-00469 - MAIN	Main Floor	MED-SURGE UNIT	101	No	163.81 ft ²	SUSPENDED							
OSPITAL - BLDG 01 LD-00469 - MAIN	Main Floor	MED-SURGE UNIT	102	No	163.81 ft ²	T-BAR SUSPENDED							
OSPITAL - BLDG 01 LD-00469 - MAIN	Main Floor	MED-SURGE UNIT	103	No	248.62 ft ²	T-BAR SUSPENDED							
OSPITAL - BLDG 01 LD-00469 - MAIN	Main Floor	MED-SURGE UNIT	104	No	248.62 ft ²	T-BAR SUSPENDED							
OSPITAL - BLDG 01 LD-00469 - MAIN	Main Floor	MED-SURGE UNIT	105	No	248.62 ft ²	T-BAR SUSPENDED							
OSPITAL - BLDG 01 LD-00469 - MAIN	Main Floor	MED-SURGE UNIT	D106	No	85.66 ft ²	T-BAR HARD LID							
OSPITAL - BLDG 01 LD-00469 - MAIN	Main Floor	MED-SURGE UNIT	168	No	16.88 ft ²	HARD LID							
OSPITAL - BLDG 01 LD-00469 - MAIN	Main Floor	MED-SURGE UNIT	158A	No	19.50 ft ²	HARD LID							
OSPITAL - BLDG 01 LD-00469 - MAIN	Main Floor	MED-SURGE UNIT	158B	No	40.00 ft ²	HARD LID							
OSPITAL - BLDG 01 LD-00469 - MAIN	Main Floor	MED-SURGE UNIT	159	No	64.21 ft ²	HARD LID							
DSPITAL - BLDG 01	Main Floor	MED-SURGE UNIT	160	No	70.19 ft ²	HARD LID							
OSPITAL - BLDG 01 LD-00469 - MAIN OSPITAL - BLDG 01	Main Floor	MED-SURGE UNIT	158	No	364.57 ft ²	SUSPENDED T-BAR							
DSPITAL - BLDG 01 D-00469 - MAIN DSPITAL - BLDG 01	Main Floor	MED-SURGE UNIT	155	No	101.25 ft ²	SUSPENDED T-BAR							
DSPITAL - BLDG 01 D-00469 - MAIN DSPITAL - BLDG 01	Main Floor	MED-SURGE UNIT	172	No	846.80 ft ²	SUSPENDED T-BAR							
DSPITAL - BLDG 01 D-00469 - MAIN DSPITAL - BLDG 01	Main Floor	MED-SURGE UNIT	173	No	889.76 ft ²	SUSPENDED T-BAR							
DSPITAL - BLDG 01 D-00469 - MAIN DSPITAL - BLDG 01	Main Floor	OLD MED-SURGE UNIT	131	No	273.45 ft ²	HARD LID							
LD-00469 - MAIN OSPITAL - BLDG 01	Main Floor	OLD MED-SURGE UNIT	135	No	88.44 ft ²	HARD LID							
LD-00469 - MAIN DSPITAL - BLDG 01	Main Floor	OLD MED-SURGE UNIT	136	No	28.63 ft ²	HARD LID							
_D-00469 - MAIN OSPITAL - BLDG 01	Main Floor	OLD MED-SURGE UNIT	137	No	133.42 ft ²	HARD LID							
LD-00469 - MAIN OSPITAL - BLDG 01	Main Floor	OLD MED-SURGE UNIT	148	No	11.46 ft ²	HARD LID							
D-00469 - MAIN DSPITAL - BLDG 01	Main Floor	OLD MED-SURGE UNIT	149	No	19.50 ft ²	HARD LID							
LD-00469 - MAIN OSPITAL - BLDG 01	Main Floor	OLD MED-SURGE UNIT	150	No	61.92 ft²	HARD LID							
D-00469 - MAIN DSPITAL - BLDG 01	Main Floor	OLD MED-SURGE UNIT	151	No	27.57 ft ²	HARD LID							

BLD-00469 - MAIN				~						Applicable)			
BLD-00469 - MAIN	Floor	epartment	oom Number	Critical Care (Y/N)	Approx Area (SF)	eiling Type	Equipment	Ducts	Pipes	ove-Ceiling/Ove	erhead Componei sós un componei	nts Sprinklers	eiling/Lights
HOSPITAL - BLDG 01	Main Floor	OLD MED-SURGE UNIT	152	No	⋖ 76.25 ft²	HARD LID	ш		<u>د</u>	Ŭ	U U	Щ	Ŭ
BLD-00469 - MAIN HOSPITAL - BLDG 01	Main Floor	OLD MED-SURGE UNIT	153	No	33.54 ft²	HARD LID							
BLD-00469 - MAIN HOSPITAL - BLDG 01	Main Floor	OLD MED-SURGE UNIT	150A	No	19.50 ft ²	HARD LID							
BLD-00469 - MAIN HOSPITAL - BLDG 01	Main Floor		132	No	114.50 ft ²	SUSPENDED T-BAR							
BLD-00469 - MAIN HOSPITAL - BLDG 01 BLD-00469 - MAIN	Main Floor Main Floor	OLD MED-SURGE UNIT	132A 134	No	41.59 ft ² 38.29 ft ²	HARD LID		HS02041/parti	45092041(porti	45092041/parti	HS982041(parti		HS982041
HOSPITAL - BLDG 01 BLD-00469 - MAIN	Main Floor	OLD MED-SURGE UNIT	134	No	249.00 ft ²	SUSPENDED		al)	al)	al)	al)		H3962041
HOSPITAL - BLDG 01 BLD-00469 - MAIN	Main Floor	OLD MED-SURGE UNIT	123	No	249.00 ft ²	T-BAR SUSPENDED							
HOSPITAL - BLDG 01 BLD-00469 - MAIN	Main Floor	OLD MED-SURGE UNIT	125	No	249.00 ft ²	T-BAR SUSPENDED							
HOSPITAL - BLDG 01 BLD-00469 - MAIN	Main Floor	OLD MED-SURGE UNIT	126	No	249.08 ft ²	T-BAR SUSPENDED							
HOSPITAL - BLDG 01 BLD-00469 - MAIN HOSPITAL - BLDG 01	Main Floor	OLD MED-SURGE UNIT	127	No	148.88 ft ²	T-BAR SUSPENDED T-BAR							
BLD-00469 - MAIN HOSPITAL - BLDG 01	Main Floor	OLD MED-SURGE UNIT	123A	No	17.54 ft ²	HARD LID							
BLD-00469 - MAIN HOSPITAL - BLDG 01	Main Floor	OLD MED-SURGE UNIT	147	No	16.29 ft ²	HARD LID							
BLD-00469 - MAIN HOSPITAL - BLDG 01	Main Floor	OLD MED-SURGE UNIT	124A	No	19.88 ft ²	HARD LID							
BLD-00469 - MAIN HOSPITAL - BLDG 01	Main Floor	OLD MED-SURGE UNIT	125A	No	19.88 ft ²	HARD LID							
BLD-00469 - MAIN HOSPITAL - BLDG 01	Main Floor		146	No	16.50 ft ²	HARD LID							
3LD-00469 - MAIN HOSPITAL - BLDG 01 3LD-00469 - MAIN	Main Floor Main Floor	OLD MED-SURGE UNIT	126A 127A	No	19.88 ft ² 22.00 ft ²	HARD LID							
HOSPITAL - BLDG 01 BLD-00469 - MAIN	Main Floor	OLD MED-SURGE UNIT	127A	No	93.21 ft ²	HARD LID							
HOSPITAL - BLDG 01 BLD-00469 - MAIN	Main Floor	OLD MED-SURGE UNIT	142	No	77.29 ft ²	HARD LID							
HOSPITAL - BLDG 01 BLD-00469 - MAIN	Main Floor	OLD MED-SURGE UNIT	143	No	61.54 ft ²	HARD LID							
HOSPITAL - BLDG 01 BLD-00469 - MAIN	Main Floor	OLD MED-SURGE UNIT	144	No	74.10 ft ²	HARD LID							
IOSPITAL - BLDG 01 BLD-00469 - MAIN	Main Floor	OLD MED-SURGE UNIT	129	No	278.75 ft ²	HARD LID							
IOSPITAL - BLDG 01 BLD-00469 - MAIN IOSPITAL - BLDG 01	Main Floor	OLD MED-SURGE UNIT	141	No	45.25 ft ²	HARD LID							
LD-00469 - MAIN IOSPITAL - BLDG 01	Main Floor	OLD MED-SURGE UNIT	130	No	139.82 ft ²	SUSPENDED T-BAR							
BLD-00469 - MAIN IOSPITAL - BLDG 01	Main Floor	OLD MED-SURGE UNIT	145	No	729.99 ft ²	SUSPENDED T-BAR							
BLD-00469 - MAIN IOSPITAL - BLDG 01	Main Floor	OLD MED-SURGE UNIT	138	No	371.47 ft ²	HARD LID							
BLD-00469 - MAIN HOSPITAL - BLDG 01	Main Floor	OLD MED-SURGE UNIT	139	No	37.50 ft ²	HARD LID							
BLD-00469 - MAIN HOSPITAL - BLDG 01	Main Floor		140	No	23.25 ft ²		110000745-00	110000745 02/2	110000745 02/-	110000745 02/2	110000745 02/2	110000745 00	110000745
3LD-00469 - MAIN HOSPITAL - BLDG 01 3LD-00469 - MAIN	Main Floor Main Floor	PHARMACY	01-01	Yes	121.31 ft ² 100.81 ft ²	SUSPENDED T-BAR SUSPENDED		artial)	artial)	artial)	HS090745-23(p artial) HS090745-23(p		HS090745-2
HOSPITAL - BLDG 01 BLD-00469 - MAIN	Main Floor	PHARMACY	01-02	Yes	114.50 ft ²	T-BAR SUSPENDED		artial)	artial)	artial)	artial)		
HOSPITAL - BLDG 01 BLD-00469 - MAIN	Main Floor	PHARMACY	01-04	Yes	322.83 ft ²	T-BAR SUSPENDED		artial) HS090745-23(p	artial) HS090745-23(p	artial) HS090745-23(p	artial) HS090745-23(p		
HOSPITAL - BLDG 01 BLD-00469 - MAIN	Main Floor	PHARMACY	01-05	Yes	167.83 ft²	T-BAR SUSPENDED	HS090745-23				artial) HS090745-23(p	HS090745-23	HS090745-2
HOSPITAL - BLDG 01 BLD-00469 - MAIN HOSPITAL - BLDG 01	Main Floor	PHARMACY	01-06	Yes	102.45 ft ²	T-BAR SUSPENDED T-BAR	HS090745-23				artial) HS090745-23(p	HS090745-23	HS090745-2
BLD-00469 - MAIN HOSPITAL - BLDG 01	Main Floor	PHARMACY	01-07	Yes	213.48 ft ²	SUSPENDED T-BAR	HS090745-23	artial) HS090745-23(p artial)	artial) HS090745-23(p artial)	artial) HS090745-23(p artial)	artial) HS090745-23(p artial)	HS090745-23	HS090745-2
BLD-00469 - MAIN HOSPITAL - BLDG 01	Main Floor	SURGERY DEPARTMENT	203	No	96.45 ft ²	HARD LID							
BLD-00469 - MAIN HOSPITAL - BLDG 01	Main Floor	SURGERY DEPARTMENT	204	No	39.18 ft ²	HARD LID							
BLD-00469 - MAIN HOSPITAL - BLDG 01	Main Floor	SURGERY DEPARTMENT	202A	No	100.33 ft ²	HARD LID							
BLD-00469 - MAIN HOSPITAL - BLDG 01	Main Floor		253	Yes	19.15 ft ²	HARD LID							
8LD-00469 - MAIN 1OSPITAL - BLDG 01 8LD-00469 - MAIN	Main Floor Main Floor	SURGERY DEPARTMENT	254	Yes	264.91 ft ² 57.87 ft ²	HARD LID							
10SPITAL - BLDG 01 3LD-00469 - MAIN	Main Floor	SURGERY DEPARTMENT	232 232A	Yes	37.43 ft ²	HARD LID							
IOSPITAL - BLDG 01 BLD-00469 - MAIN	Main Floor	SURGERY DEPARTMENT	233	Yes	97.41 ft ²	HARD LID							
IOSPITAL - BLDG 01 BLD-00469 - MAIN	Main Floor	SURGERY DEPARTMENT	255	Yes	337.25 ft ²	HARD LID							
IOSPITAL - BLDG 01	Main Floor	SURGERY DEPARTMENT	238	Yes	337.35 ft ²	HARD LID							
IOSPITAL - BLDG 01 BLD-00469 - MAIN IOSPITAL - BLDG 01	Main Floor	SURGERY DEPARTMENT	236A	Yes	56.06 ft ²	HARD LID							
BLD-00469 - MAIN IOSPITAL - BLDG 01	Main Floor	SURGERY DEPARTMENT	236B	Yes	35.03 ft ²	HARD LID							
BLD-00469 - MAIN IOSPITAL - BLDG 01	Main Floor	SURGERY DEPARTMENT	237	Yes	108.71 ft²	HARD LID							
BLD-00469 - MAIN HOSPITAL - BLDG 01	Main Floor	SURGERY DEPARTMENT	234	Yes	580.35 ft ²	HARD LID							
BLD-00469 - MAIN IOSPITAL - BLDG 01	Main Floor		236	Yes	351.96 ft ²	HARD LID							
BLD-00469 - MAIN OSPITAL - BLDG 01	Main Floor		235	Yes	68.00 ft ²								
3LD-00469 - MAIN HOSPITAL - BLDG 01 3LD-00469 - MAIN	Main Floor		234A 37	Yes	78.70 ft ²								
BLD-00469 - MAIN HOSPITAL - BLDG 01 BLD-00469 - MAIN	Main Floor Main Floor	SURGERY DEPARTMENT	37 37A	Yes	160.43 ft ² 44.00 ft ²	SUSPENDED T-BAR HARD LID							
10SPITAL - BLDG 01 3LD-00469 - MAIN	Main Floor		37A 37B	Yes	19.00 ft ²	HARD LID							
HOSPITAL - BLDG 01 BLD-00469 - MAIN	Main Floor	SURGERY DEPARTMENT	235A	Yes	7.04 ft ²	HARD LID							
HOSPITAL - BLDG 01 BLD-00469 - MAIN	Main Floor	SURGERY DEPARTMENT	202	No	1172.19 ft ²	HARD LID							
HOSPITAL - BLDG 01 BLD-00469 - MAIN HOSPITAL - BLDG 01	Catwalk	MECHANICAL SUPPORT SPACE	CW-01	No	6822.98 ft ²	EXPOSE TO							
		MECHANICAL SUPPORT SPACE	01-RF	No	47825.56 ft ²	STRUCTURE ABOVE NO CEILINGS							

IF THIS D	DRAWING IS NOT 30inx42in IT IS A REDU	CED PRINT
Ad	ventist Health	loast
OWNEF	2:	
428 J S Sacram 916.418 www.de	Decencion KOLB ENGINEERS treet, Suite 500 ento, CA 95814 29100 PHONE genkolb.com Number:	
Revisior No	Description	Date
Enlarge	d Plan	
Project		
H	MENDOCINO COAS EALTH CARE DISTRI	
NC Sheet T		ION
	AIN HOSPITAL - ROC ICIENCIES/COMPLIA TABLE	
Scale: Job Nun Drawn b Design I Checked Date: Drawing	ıy: by:	/////// Author Designer Checker
	of She	eets

				Rooms Defic	iencies/Complia	nce Table - Bldg 0	0470										
							NPC Com	pliant (X for Def	icient, HCAI Pro	oject #, HCAI Pro Applicable)	ject # (Partial) for	Compliant or	N/A for Non				
				ź	Ē				Above-Ceiling/Overhead Components								
Building	Floor	Department	Room Number	Critical Care (Y/N)	Approx Area (SF)	Ceiling Type	Equipment	Ducts	Pipes	Conduits	Cable Trays	Fire Sprinklers	Ceiling/Lights				
BLD-00470 - CENTRAL PLANT - BLDG 02	Main Floor	ADMINISTRATION	38	No	167.26 ft ²	SUSPENDED T-BAR											
BLD-00470 - CENTRAL PLANT - BLDG 02	Main Floor	ADMINISTRATION	38A	No	29.27 ft ²	HARD LID											
BLD-00470 - CENTRAL PLANT - BLDG 02	Main Floor	ADMINISTRATION	38B	No	14.35 ft ²	HARD LID											
BLD-00470 - CENTRAL PLANT - BLDG 02	Main Floor	ADMINISTRATION	39	No	72.71 ft ²	SUSPENDED T-BAR											
BLD-00470 - CENTRAL PLANT - BLDG 02	Main Floor	ADMINISTRATION	40	No	352.17 ft ²	SUSPENDED T-BAR											
BLD-00470 - CENTRAL PLANT - BLDG 02	Main Floor	ADMINISTRATION	40A	No	23.42 ft ²	HARD LID											
BLD-00470 - CENTRAL PLANT - BLDG 02	Main Floor	ADMINISTRATION	40B	No	24.58 ft ²	HARD LID											
BLD-00470 - CENTRAL PLANT - BLDG 02	Main Floor	ADMINISTRATION	38C	No	29.92 ft ²	HARD LID											
BLD-00470 - CENTRAL PLANT - BLDG 02	Main Floor	ELECTRICAL / COMMUNICATION SPACE	M4	No	181.50 ft²	HARD LID											
BLD-00470 - CENTRAL PLANT - BLDG 02	Main Floor	ELECTRICAL / COMMUNICATION SPACE	M9	No	175.00 ft ²	HARD LID	HS021153-0 (Partial)	HS021153-0 (Partial)	HS021153-0 (Partial)	HS021153-0 (Partial)	HS021153-0 (Partial)		HS021153 (Partial)				
BLD-00470 - CENTRAL PLANT - BLDG 02	Main Floor	ELECTRICAL / COMMUNICATION SPACE	M10	No	152.17 ft²	HARD LID	HS021153-0 (Partial)	HS021153-0 (Partial)	HS021153-0 (Partial)	HS021153-0 (Partial)	HS021153-0 (Partial)		HS021153 (Partial)				
BLD-00470 - CENTRAL PLANT - BLDG 02	Main Floor	MECHANICAL SUPPORT SPACE	M1	No	512.27 ft ²	HARD LID											
BLD-00470 - CENTRAL PLANT - BLDG 02	Main Floor	MECHANICAL SUPPORT SPACE	M2	No	189.43 ft ²	HARD LID											
BLD-00470 - CENTRAL PLANT - BLDG 02	Main Floor	MECHANICAL SUPPORT SPACE	M3	No	114.19 ft ²	HARD LID											
BLD-00470 - CENTRAL PLANT - BLDG 02	Main Floor	MECHANICAL SUPPORT SPACE	M5	No	791.00 ft ²	HARD LID	HS021153-0 (Partial)	HS021153-0 (Partial)	HS021153-0 (Partial)	HS021153-0 (Partial)	HS021153-0 (Partial)		HS021153 (Partial)				
BLD-00470 - CENTRAL PLANT - BLDG 02	Main Floor	MECHANICAL SUPPORT SPACE	M6	No	375.50 ft ²	HARD LID	HS021153-0 (Partial)	HS021153-0 (Partial)	HS021153-0 (Partial)	HS021153-0 (Partial)	HS021153-0 (Partial)		HS021153 (Partial)				
BLD-00470 - CENTRAL PLANT - BLDG 02	Main Floor	MECHANICAL SUPPORT SPACE	M8	No	86.75 ft ²	HARD LID	HS021153-0 (Partial)	HS021153-0 (Partial)	HS021153-0 (Partial)	HS021153-0 (Partial)	HS021153-0 (Partial)		HS021153 (Partial)				
BLD-00470 - CENTRAL PLANT - BLDG 02	Main Floor	MECHANICAL SUPPORT SPACE	M7	No	20.56 ft ²	HARD LID	HS021153-0 (Partial)	HS021153-0 (Partial)	HS021153-0 (Partial)	HS021153-0 (Partial)	HS021153-0 (Partial)		HS021153 (Partial)				
BLD-00470 - CENTRAL PLANT - BLDG 02	Main Floor	MECHANICAL SUPPORT SPACE	M6.1	No	56.83 ft ²	HARD LID											

IF THIS D	RAWING IS NOT 30inx42in IT IS A REDU	CED PRINT
Ad	ventist Health	loast
OWNEF	2:	
	Degenkolb	
428 J S Sacram	KOLB ENGINEERS treet, Suite 500 ento, CA 95814 99100 PHONE	
www.de	genkolb.com Number:	
Consulta	ants	
Revisior No	Description	Date
Enlarge	d Plan	
Project		
	MENDOCINO COAS	Т
H	EALTH CARE DISTRI	СТ
	700 RIVER DRIVE FORT BRAGG, CA 95437	
NC	T FOR CONSTRUCT	ION
Sheet T		
	CENTRAL PLANT - ROOMS ICIENCIES/COMPLIA	
νcΓ	TABLE	
Scale: Job Nur	nber:	///////
Drawn b	-	Author
Design I Checked	·	Designer Checker
Date: Drawing	Number:	
	Λつつ	
	A302	
	of She	eets

				ophysiology L			NPC Compliant (X for Deficient, HCAI Project #, HCAI Project # (Partial) for Complian											
				(N/A)	Ē	-		· · ·		Applicable)	erhead Compone	-						
Building	Floor	Department	Room Number	Critical Care (Y/	Approx Area (SF)	Ceiling Type	Equipment	Ducts	Pipes	Conduits	Cable Trays	Fire Sprinklers	Ceiling/Lights					
BLD-02787 - RESPIRATORY NEUROPHYSIOLOGY LAB - BLDG 03	Main Floor	CARDIOLOGY	CA1	No	184.21 ft ²	HARD LID							H119					
3LD-02787 - RESPIRATORY NEUROPHYSIOLOGY LAB - BLDG 03	Main Floor	CARDIOLOGY	CA2	No	174.97 ft ²	HARD LID							H119					
BLD-02787 - RESPIRATORY NEUROPHYSIOLOGY LAB - BLDG 03	Main Floor	CARDIOLOGY	CA3	No	99.54 ft²	HARD LID							H119					
BLD-02787 - RESPIRATORY NEUROPHYSIOLOGY LAB - BLDG 03	Main Floor	CARDIOLOGY	CA4	No	100.39 ft ²	HARD LID							H119					
BLD-02787 - RESPIRATORY NEUROPHYSIOLOGY LAB - BLDG 03	Main Floor	CARDIOLOGY	CA5	No	136.69 ft ²	HARD LID							H119					
BLD-02787 - RESPIRATORY NEUROPHYSIOLOGY LAB - BLDG 03	Main Floor	CARDIOLOGY	CA6	No	22.83 ft ²	HARD LID							H119					
BLD-02787 - RESPIRATORY NEUROPHYSIOLOGY LAB - BLDG 03	Main Floor	CARDIOLOGY	CA7	No	263.87 ft ²	HARD LID							H119					
BLD-02787 - RESPIRATORY NEUROPHYSIOLOGY LAB - BLDG 03	Main Floor	CARDIOLOGY	CA8	No	90.67 ft ²	HARD LID							H119					
BLD-02787 - RESPIRATORY NEUROPHYSIOLOGY LAB - BLDG 03	Main Floor	CARDIOLOGY	CA9	No	39.38 ft ²	HARD LID							H119					
BLD-02787 - RESPIRATORY NEUROPHYSIOLOGY LAB - BLDG 03	Main Floor	CARDIOLOGY	CA10	No	59.94 ft ²	HARD LID							H119					
BLD-02787 - RESPIRATORY NEUROPHYSIOLOGY LAB - BLDG 03	Main Floor	CARDIOLOGY	CA11	No	42.65 ft ²	HARD LID							H119					
3LD-02787 - RESPIRATORY NEUROPHYSIOLOGY LAB - BLDG 03	Main Floor	CARDIOLOGY	CA12	No	72.87 ft ²	HARD LID							H119					
3LD-02787 - RESPIRATORY NEUROPHYSIOLOGY LAB - BLDG 03	Main Floor	CARDIOLOGY	CA13	No	64.78 ft ²	HARD LID							H119					
BLD-02787 - RESPIRATORY IEUROPHYSIOLOGY LAB - BLDG 03	Main Floor	CARDIOLOGY	CA14	No	80.62 ft ²	HARD LID							H119					
3LD-02787 - RESPIRATORY NEUROPHYSIOLOGY LAB - BLDG 03	Main Floor	CARDIOLOGY	CA15	No	107.03 ft ²	HARD LID							H119					

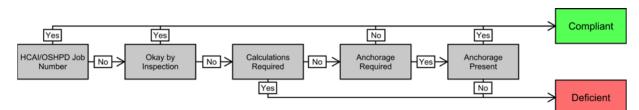
IF THIS D	RAWING IS NOT 30inx42in IT IS A REDU	CED PRINT
Ad	ventist Health	loast
OWNER	:	
	Degenkolb	
428 J St Sacramo 916.418 www.de	KOLB ENGINEERS reet, Suite 500 ento, CA 95814 .9100 PHONE genkolb.com	
DE Job		
Revision		
No	Description	Date
Enlarged	I Plan	
Project		
	MENDOCINO COAS ⁻ EALTH CARE DISTRI	
	700 RIVER DRIVE FORT BRAGG, CA 95437	
NO Sheet Ti		ION
	RESPIRATORY	AR
	- ROOMS ICIENCIES/COMPLIA TABLE	
Job Num	ıber:	///////
Drawn b ———— Design b	-	Author Designer
Checked		Checker
Date: Drawing	Number:	
	A303	
	of She	eets

Appendix D NPC Equipment Inventory

Appendix D: NPC Equipment Inventory

Notes:

- 1. "Area Served" includes only critical care areas, clinical laboratory service spaces, pharmaceutical service spaces, radiological service spaces, and central and sterile supply areas (CAC 2019 Table 11.1).
- 2. Mounting Type is based on the PIN 68 equipment type and includes the following:
 - **Countertop equipment** typically remains on a countertop, work bench, shelf, or support other than the floor during its service life.
 - **Fixed equipment** is directly attached to the building utility services, such as electricity, gas, or water, and that typically remains in one fixed location during its service life. This includes, but is not limited to, MEP, medical, laboratory, or other equipment not intended to be moved.
 - **Mobile equipment** is typically used in a different location than where it is stored. This may include, but is not limited to, carts, wheeled shelving, and equipment with or without wheels.
 - **Movable equipment** is directly attached to the building or services as defined in fixed equipment. However, is required to periodically be moved for cleaning or servicing. Items may include kitchen equipment and ductless hoods.
 - **Other equipment** is not directly attached to the building utility services and not included under countertop, fixed, mobile, or movable. Items are typically used at a single location during their service life and may be connected to the building electrical distribution system with cords plugged into receptables, not hard wired, when applicable. This can include, but is not limited to, refrigerators or floor supported lab equipment.
 - Hazardous is any item that contains hazardous materials.
 - Other AME is an item that is not considered hospital equipment and is not included in one of the previous sections and may or may not be included in the survey.
 - Architectural Furniture is for furniture items including, but not limited to, chairs, desks, or bookshelves, that may or may not be included in the survey.
- 3. Condition Per PIN 68 include the following:
 - CD Seismic design calculations and attachment detail drawings are required
 - **D** Support and attachment detail drawings are required
 - E Exempt, no design calculations or detail drawings are required
- 4. Equipment Status include the following:
 - Compliant the equipment meets the anchorage requirements for its condition
 - Deficient the equipment does not meet the anchorage requirements for its condition
- 5. Equipment Status determination follows the logic below:



- 6. **Density** is based on a visual inspection of the surveyed equipment.
 - 10 pcf is assumed for light fixtures, etc.
 - **20 pcf** is assumed for cabinets, mechanical equipment, electrical equipment not including large floor mounted electrical equipment, etc.
 - 40 pcf is assumed for large floor mounted electrical equipment.
 - 62.4 pcf is assumed for all tanks.
- 7. **Center of Mass** is defined as elevation from finished floor. Unless more detailed equipment information is known, the following assumptions are made:
 - Center of Mass for floor mounted equipment will be 2/3rds the height of equipment.
- Center of Mass for non-floor mounted equipment will be assumed to be at least 4

Matrix Matrix<	2	Name				¥	ber		ē	is in Critical Care	t Category	Type	Location	CAi Project# CAi Detail#	(5			Gravity cf)	u) resent	ial (Y/N) ent Vicinity (Y/N)	ss Path (Y	per PIN-68 e Required		by Inspection? inment Status (C/D)
B B	nomen	lipment	lding	2		vartmen	Mun N Mi		om Nan	ves or i	lipment	Inting 1	unting L	НРD/НС	ight (lbs)	tth (in)	ght (in)	ter of (hors Pl	Essenti n Datiel	n Egres	ndition	Seismic Ca	OK by Inspe Equipment
Base of the state of	Ŭ	Shelf, General, Floor Standing	ഥ BLD-00469 -	Ē	ADMINISTRAT		Ř	RE		••			Floor	Ö Ö Ö	3	Nau 60 12	2 78	-					Seis	OK OK
Addr/Addr/Addr/Addr/Addr/Addr/Addr/Add	D		HOSPITAL - BLDG 01 BLD-00469 -	Main Floor	ADMINISTRAT	ION	15	RE	ECEIVING	No	Arch	Architectural	Floor		320	24 12	2 96	64 2 [,]	0 No	No N ^r	o No	CD Yes	Yes N	No Defic
	<u> </u>		HOSPITAL - BLDG 01	Main Eleor			15	DE		No	Arch		Floor		320	24 1'	2 96	64 2		No. N			Voc I	No Defi
Normality Normality <t< td=""><td>,</td><td>Bookshell, Floor Standing</td><td>MAIN HOSPITAL -</td><td></td><td></td><td></td><td>13</td><td></td><td></td><td>NU</td><td>AIGH</td><td></td><td>FIOOI</td><td></td><td>520</td><td>24 12</td><td>2 90</td><td>04 20</td><td></td><td></td><td></td><td>CD Tes</td><td>Tes N</td><td>lo Dell</td></t<>	,	Bookshell, Floor Standing	MAIN HOSPITAL -				13			NU	AIGH		FIOOI		520	24 12	2 90	04 20				CD Tes	Tes N	lo Dell
Def Arrian Monther Terms Des Des <thdes< th=""> Des Des<</thdes<>)	Shelf, General, Floor Standing	MAIN HOSPITAL -	Main Floor	ADMINISTRAT	ION	15	RE	ECEIVING	No	Arch		Floor		360	36 12	2 72	48 20) No	No No	o No	CD Yes	Yes N	No Defi
1. Surfard Area for Sure. 1. Sur)	Shelf, General, Floor Standing	BLD-00469 - MAIN	Main Floor	ADMINISTRAT	ION	15	RE	ECEIVING	No	Arch		Floor		490	42 12	2 84	56 20	D No	No Ne	o No	CD Yes	Yes N	No Def
And Service)	Shelf, General, Floor Standing	BLDG 01 BLD-00469 -	Main Floor	ADMINISTRAT	ION	15	RE	ECEIVING	No	Arch		Floor		490	42 12	2 84	56 20	0 No	No Nr	o No	CD Yes	Yes N	No Def
A. Sourisson (a) Sourisson (b) A. Sourisson (b) Sourisso)	Shelf, General, Floor Standing	HOSPITAL - BLDG 01 BLD-00469 -	Main Floor	ADMINISTRAT	ION	15	RE	ECEIVING	No	Arch	Architectural	Floor		490	42 12	2 84	56 2 [,]	0 No	No N	o No	CD Yes	Yes 1	No Def
Androm Andro Andro Andro <td></td> <td>Chalf, Cananal, Elaan Otandian</td> <td>HOSPITAL - BLDG 01</td> <td>Main Elson</td> <td></td> <td></td> <td>45</td> <td></td> <td></td> <td>Na</td> <td>Anak</td> <td></td> <td><u> </u></td> <td></td> <td>400</td> <td>40 44</td> <td>0.04</td> <td>50 0</td> <td></td> <td></td> <td></td> <td></td> <td>Vec N</td> <td>la Def</td>		Chalf, Cananal, Elaan Otandian	HOSPITAL - BLDG 01	Main Elson			45			Na	Anak		<u> </u>		400	40 44	0.04	50 0					Vec N	la Def
1 1.1.1.2)	Shelf, General, Floor Standing	MAIN HOSPITAL -	Main Floor	ADMINISTRAT	ION	15	RE		NO	Arch		Floor		490	42 12	2 84	56 20) No) NO	CD Yes	Yes N	No Defi
International Analysis Example And Probability Example And Pro)	Shelf, General, Floor Standing	MAIN HOSPITAL -	Main Floor	ADMINISTRAT	ION	15	RE	ECEIVING	No	Arch		Floor		490	42 12	2 84	56 20) No	No No	o No	CD Yes	Yes N	No Defi
D D)	Shelf, General, Floor Standing	BLD-00469 - MAIN	Main Floor	ADMINISTRAT	ION	15	RE	ECEIVING	No	Arch		Floor		490	42 12	2 84	56 20	0 No	No No	o No	CD Yes	Yes N	No Def
Independent property and analyzed property analyzed properoperty and analyzed property analyzed property anal)	Shelf, General, Floor Standing	BLDG 01 BLD-00469 -	Main Floor	ADMINISTRAT	ION	15	RE	ECEIVING	No	Arch		Floor		450	36 12	2 90	60 21	0 No	No N	o No	CD Yes	Yes N	No Def
Normal Action Normal A)		HOSPITAL - BLDG 01	Main Floor	ADMINISTRAT		15	RE	ECEIVING	No	Arch		Floor		450	36 12	2 90	60 2	0 No	No N	o No	CD Yes	Yes 1	No Def
Immer Immer <th< td=""><td></td><td></td><td>HOSPITAL - BLDG 01</td><td></td><td></td><td></td><td></td><td></td><td></td><td></td><td></td><td></td><td></td><td></td><td></td><td></td><td></td><td></td><td></td><td></td><td></td><td></td><td></td><td></td></th<>			HOSPITAL - BLDG 01																					
Normal Marker Normal Marker Address Address Marker Address Marker Normal Marker Address Marker Normal Marker <		Shelf, General, Floor Standing	MAIN HOSPITAL -	Main Floor	ADMINISTRAT	ION	15	RE		NO	Arch		Floor		450	36 12	2 90	60 20) No) NO	CD Yes	Yes N	No Def
Mode Server Device D	I	Shelf, General, Floor Standing	MAIN HOSPITAL -	Main Floor	ADMINISTRAT	ION	15	RE	ECEIVING	No	Arch		Floor		450	36 12	2 90	60 20) No	No No	o No	CD Yes	Yes N	No Def
Deside developer Ford		Shelf, General, Floor Standing	BLD-00469 - MAIN	Main Floor	ADMINISTRAT	ION	15	RE	ECEIVING	No	Arch		Floor		450	36 12	2 90	60 20	D No	No No	o No	CD Yes	Yes N	No Def
ALC-201 The ADDAMES AND TOP ADDAMES AND TOP ADDALES AND TOP ADDA		Shelf, General, Floor Standing	BLDG 01 BLD-00469 - MAIN	Main Floor	ADMINISTRAT	ION	15	RE	ECEIVING	No	Arch		Floor		450	36 12	2 90	60 20	0 No	No Nr	o No	CD Yes	Yes N	No Def
Normalian Normalian <t< td=""><td></td><td></td><td>BLDG 01 BLD-00469 -</td><td>Main Floor</td><td>ADMINISTRAT</td><td>ION</td><td>17</td><td>MA</td><td></td><td>No</td><td>Arch</td><td></td><td>Floor</td><td></td><td>1140</td><td>114 12</td><td>2 72</td><td>48 2[,]</td><td>0 No</td><td>No N</td><td>o No</td><td>CD Yes</td><td>Yes N</td><td>No Def</td></t<>			BLDG 01 BLD-00469 -	Main Floor	ADMINISTRAT	ION	17	MA		No	Arch		Floor		1140	114 12	2 72	48 2 [,]	0 No	No N	o No	CD Yes	Yes N	No Def
Barel on all and all and all all all all all all all all all al		Shalf Canaral Wall Mauntad	HOSPITAL - BLDG 01							No	Arch				100	60 6	24	76 0						íes Con
India or operation of a state of a column with the problem w		Shen, General, Wai Mounted	MAIN HOSPITAL -				20		ANTOR	NU	AIGH		vvan		102		24	/0 20	JTes			CD Tes		es Con
Deals Server AutREDUCTION 20 JunitioN No No April Address Fer April Address April Addres April Addres April Ad		Shelf, General, Floor Standing	MAIN HOSPITAL -	Main Floor	ADMINISTRAT	ION	20	١L	ANITOR	No	Arch		Floor		300	30 12	2 72	48 20) No	No No	o No	CD Yes	Yes N	No Def
Experime Experim Experime Experime)	Shelf, General, Floor Standing	BLD-00469 - MAIN	Main Floor	ADMINISTRAT	ION	20	J	ANITOR	No	Arch		Floor		300	30 12	2 72	48 20	J No	No No	o No	CD Yes	Yes N	No Def
BLOD 31: DUD 31:)		BLDG 01 BLD-00469 - MAIN	Main Floor	ADMINISTRAT	ION	19			No	Arch		Floor		650	60 12	2 78	52 21	0 No	No Ne	o No	CD Yes	Yes N	No Def
Biochemin Biochemin Biochemin - Bio)		BLDG 01 BLD-00469 -	Main Floor	ADMINISTRAT	TION	19			No	Arch		Floor		585	54 12	2 78	52 2	0 No	No N [,]	o No	CD Yes	Yes N	No Def
MMN MMN <td></td> <td>Locker</td> <td>HOSPITAL - BLDG 01</td> <td>Main Floor</td> <td>ADMINISTRAT</td> <td></td> <td>18</td> <td></td> <td></td> <td>No</td> <td>Arch</td> <td></td> <td>Floor</td> <td></td> <td>1690</td> <td>156 12</td> <td>2 78</td> <td>52 2</td> <td>0 No</td> <td>No N</td> <td>0 No</td> <td>CD Yes</td> <td>Yes 1</td> <td>No Def</td>		Locker	HOSPITAL - BLDG 01	Main Floor	ADMINISTRAT		18			No	Arch		Floor		1690	156 12	2 78	52 2	0 No	No N	0 No	CD Yes	Yes 1	No Def
MARE MULTOR	,		MAIN HOSPITAL -							NO	Alon		11001		1000									
Sholf, Caronal, Wall Mounded Mark New Mark N	1	Shelf, General, Wall Mounted	MAIN HOSPITAL -	Main Floor	ADMINISTRAT	ION	18			No	Arch	Other AME	Wall		133	78 6	24	88 20) Yes	No No	o No	CD Yes	Yes Ye	′es Com
Bedoched, Fier Running Breide, Fier Runing Breide, Fier Running Breide, Fier Running Breide	1	Shelf, General, Wall Mounted	BLD-00469 - MAIN	Main Floor	ADMINISTRAT	ION	41.1	1 51	TORAGE	No	Arch	Other AME	Wall		200	60 12	2 24	88 20) Yes	No No	o No	CD Yes	Yes Y	′es Com
Indication Indication <td>)</td> <td>Bookshelf, Floor Standing</td> <td>BLDG 01 BLD-00469 - MAIN</td> <td>Main Floor</td> <td>ADMINISTRAT</td> <td>TION</td> <td>42</td> <td></td> <td>VAULT</td> <td>No</td> <td>Arch</td> <td></td> <td>Floor</td> <td></td> <td>480</td> <td>48 12</td> <td>2 72</td> <td>48 21</td> <td>0 No</td> <td>No No</td> <td>o No</td> <td>CD Yes</td> <td>Yes N</td> <td>lo Def</td>)	Bookshelf, Floor Standing	BLDG 01 BLD-00469 - MAIN	Main Floor	ADMINISTRAT	TION	42		VAULT	No	Arch		Floor		480	48 12	2 72	48 21	0 No	No No	o No	CD Yes	Yes N	lo Def
HOSPITAL- BLOG 01)		BLDG 01 BLD-00469 -	Main Floor	ADMINISTRAT	TION	27	ADM		No	Arch		Floor		480	36 16	6 72	48 2	0 No	No N ⁱ	o No	CD Yes	Yes N	No Def
MANN BLDG 01 MANN BLDG 01 MAN BLDG 01 MAN BLDG 01 MAN BLDG 01 MAN BLDG 01 <td></td> <td>Shelf. General Wall Mounted</td> <td>HOSPITAL - BLDG 01</td> <td>Main Floor</td> <td>ADMINISTRAT</td> <td></td> <td></td> <td></td> <td></td> <td>Νο</td> <td>Arch</td> <td></td> <td>Wall</td> <td></td> <td>120</td> <td>36 1'</td> <td>2 24</td> <td>81 2</td> <td>0 Yee</td> <td></td> <td>0 No</td> <td>CD Yee</td> <td>Yes v</td> <td>íes Com</td>		Shelf. General Wall Mounted	HOSPITAL - BLDG 01	Main Floor	ADMINISTRAT					Νο	Arch		Wall		120	36 1'	2 24	81 2	0 Yee		0 No	CD Yee	Yes v	íes Com
NAME HADE BLDE 00489 - BLDE 00499 - BLDE 00499 - HADE HADE BLDE 00499 - BLDE 010 -EXTPATIO PATIONoArch Arc			MAIN HOSPITAL - BLDG 01						OR															
Electrical Equipment BLD-00489- MAIN Main Floor Main Floor <t< td=""><td>)</td><td></td><td>MAIN HOSPITAL -</td><td>Main Floor</td><td>ADMINISTRAT</td><td>ION</td><td>27</td><td>ADN</td><td></td><td>No</td><td>Arch</td><td>Other AME</td><td>Wall</td><td></td><td>120</td><td>36 12</td><td>2 24</td><td>69 20</td><td>) Yes</td><td>No No</td><td>) No</td><td>CD Yes</td><td>Yes Ye</td><td>′es Corr</td></t<>)		MAIN HOSPITAL -	Main Floor	ADMINISTRAT	ION	27	ADN		No	Arch	Other AME	Wall		120	36 12	2 24	69 20) Yes	No No) No	CD Yes	Yes Ye	′es Corr
BLD O 01 BLD O 0469 Main Floor BIOMED 231B DRESSING No Architectural Printure Floor Self S			BLD-00469 - MAIN HOSPITAL -	Main Floor	AUXILIARY		EXT	Г	PATIO	No	Elec	Fixed	Floor		900	30 18	8 72	48 40) No	No No	o No	CD Yes	Yes N	No Def
Image: bit product register in the bit product register		Metro Shelf	BLDG 01 BLD-00469 - MAIN	Main Floor	BIOMED		231E	B DF	RESSING	No	Arch		Floor		480	48 12	2 72	48 20	0 No	No No	o No	CD Yes	Yes N	No Def
Index in the conditional state		Shelf, General, Wall Mounted	BLDG 01 BLD-00469 -	Main Floor	BIOMED		154			No	Arch	Other AME	Wall		160	48 12	2 24	40 2	0 Yes	No N	o No	CD Yes	Yes Y	íes Corr
MAIN HSOPITAL- BLD G01 MAIN HSOPITAL- BLD G01 MAIN HSOPITAL- BLD G01 MAIN HSOPITAL- BLD G01 Main Floor BOMED 154 CT EQUIPMENT No Arch Other AME Wall Main 160 12 24 76 20 Ve No CD Yes Ve)	Shelf, General, Wall Mounted	HOSPITAL - BLDG 01 BLD-00469 -	Main Floor	BIOMED		154		СТ	No	Arch	Other AME	Wall		160	48 12	2 24	64 2	0 Yes	No N	o No	CD Yes	Yes Y	res Corr
MAIN HOSPITAL- BLDG 01 MAIN HOSPITAL- BLDG 01 Main Floor Main Floor BIOMED Image: All of the control of the co			MAIN HOSPITAL - BLDG 01					EQ	QUIPMENT															
Metro Shelf BLD-00469 - MAIN HOSPITAL - BLD 00169 Main Floor BIOMED 133 NUCLEAR MEDICINE No Arch Furniture Floor Floor 1080 72 18 72 48 20 No No CD Yes 0 Metro Shelf BLD-00469 - MAIN HOSPITAL - Main Floor BIOMED 133 NUCLEAR MEDICINE No Arch Architectural Furniture Floor 1080 72 18 72 48 20 No No <t< td=""><td>)</td><td></td><td>MAIN HOSPITAL -</td><td>Main Floor</td><td>BIOMED</td><td></td><td> 154</td><td></td><td></td><td>No</td><td>Arch</td><td>Other AME</td><td>Wall</td><td></td><td>160</td><td>48 12</td><td>2 24</td><td>76 20</td><td>ן Yes</td><td>No No</td><td>) No</td><td>CD Yes</td><td>Yes Ye</td><td>′es Com</td></t<>)		MAIN HOSPITAL -	Main Floor	BIOMED		154			No	Arch	Other AME	Wall		160	48 12	2 24	76 20	ן Yes	No No) No	CD Yes	Yes Ye	′es Com
BLDG 01 BLDO469- Main Floor BIOMED 133 NUCLEAR No Arch Architectural Floor Instant)		BLD-00469 - MAIN HOSPITAL -	Main Floor	BIOMED		133			No	Arch		Floor		1080	72 18	8 72	48 20) No	No No	o No	CD Yes	Yes N	No Def
)	Metro Shelf	BLDG 01 BLD-00469 - MAIN	Main Floor	BIOMED		133	3 NU MI	UCLEAR	No	Arch		Floor		1080	72 18	8 72	48 20	0 No	No No	o No	CD Yes	Yes N	No Def
Metro Shelf BLD-00469 - MAIN Main Floor BIOMED 133 NUCLEAR MEDICINE No Arch MEDICINE Floor Furniture Floor 720 48 18 72 48 20 No No CD Yes)		BLDG 01 BLD-00469 -	Main Floor	BIOMED		133			No	Arch		Floor		720	48 18	8 72	48 2	0 No	No N	o No	CD Yes	Yes 1	No Def

ncs://C2953019 01-Mendocino Coast NPC4 Survey/C2953019 01 Mendocino Coast NPC

IF THIS D	RAWING IS NOT 30inx42in IT IS A REDU	CED PRINT
Ad	ventist Health	loast
OWNEF	<u>.</u>	
DEGEN 428 J S Sacram 916.418 www.de	Degenkolb KOLB ENGINEERS treet, Suite 500 ento, CA 95814 29100 PHONE genkolb.com Number:	
Revisior No	Description	Date
Enlarge	d Plan	
Project		
-	MENDOCINO COAS [®] EALTH CARE DISTRI	
	700 RIVER DRIVE FORT BRAGG, CA 95437	
NC Sheet T		ION
-	MAIN HOSPITAL - NF QUIPMENT INVENTC	-
Scale: Job Nur Drawn b Design I Checker Date: Drawing	ıy: by:	/////// Author Designer Checker
	of She	eets

Cabinet, Floor 3 Metro Shelf Locker Cabinet, Floor 3 Shelf, General, Shelf, General,	loor Standing loor Standing loor Standing Floor Standing Floor Standing	BLD-00469 - MAIN HOSPITAL - BLDG 01 BLD-00469 - MAIN HOSPITAL - BLDG 01 BLD-00469 - MAIN HOSPITAL - BLDG 01 BLD-00469 - MAIN HOSPITAL - BLDG 01	Main Floor	BIOMED	Department	:	Number	ame	s in Critical Care Ar	Category	8	cation	Project#	-			avity	sent	(Y/N) Vicinity (Y/N)	s Path (Y/N)	er PIN-68	ge Kequired Calculations Required	by Inspection?	tus (C/D)
Cabinet, Floor Cabinet, Floor Cabinet, Floor Sterilizer, Floor Cabinet, Floor	loor Standing loor Standing loor Standing Floor Standing Floor Standing	mBLD-00469 -MAINHOSPITAL -BLDG 01BLD-00469 -MAINHOSPITAL -BLDG 01BLD-00469 -MAINHOSPITAL -BLDG 01BLDG 01BLDG 01	Main Floor	BIOMED	Departr				ori	ent (IVT Br	Jg Loc	/HCAi	(lbs)	(ii) (ii)	(in)	of Gra	s Pre	ential	Egress	ם כ	age k Calc	nsper	Fouribment Status
Cabinet, Floor Cabinet, Floor Cabinet, Floor Sterilizer, Floor Cabinet, Floor	loor Standing loor Standing loor Standing Floor Standing Floor Standing	MAIN HOSPITAL - BLDG 01 BLD-00469 - MAIN HOSPITAL - BLDG 01 BLD-00469 - MAIN HOSPITAL - BLDG 01 BLD-00469 - MAIN		BIOMED			Room	Room N	Serves o	Equipm	Mountii	Mountii	NGGHSO	Weight (lbs)	Width Depth	Height	Center of Densitv	Anchor	(1) Esse (2) In Pa	(1) II	2 C <	Anchora Seismic	о К	
Cabinet, Floor Cabinet, Floor Sterilizer, Floor Sterilizer, Floor Cabinet, Vall Cabinet, Wall Cabinet, Wall Cabinet, Floor Cab	loor Standing loor Standing Floor Standing Floor Standing	BLDG 01 BLD-00469 - MAIN HOSPITAL - BLDG 01 BLD-00469 - MAIN HOSPITAL - BLDG 01 BLD-00469 - MAIN	Main Floor			1	133	NUCLEAR MEDICINE	No	Arch	Architectural Furniture	Floor		720			48 20	0 No		> No	CD Y			Defi
Cabinet, Floor Sterilizer, Floor Sterilizer, Floor Cabinet, Wall Cabinet, Wall Cabinet, Wall Cabinet, Floor Cab	Toor Standing Floor Standing Floor Standing	HOSPITAL - BLDG 01 BLD-00469 - MAIN HOSPITAL - BLDG 01 BLD-00469 - MAIN		CENTRAL SUF	PPLY	20	01.1	UNSTERILE STORAGE	Yes	Arch	Architectural Furniture	Floor		711	48 16	3 80	53 20	0 No `	Yes No) Yes	CD Y	es Yes	No	Defi
Cabinet, Floor Sterilizer, Floor Sterilizer, Floor Cabinet, Wall Cabinet, Wall Cabinet, Wall Cabinet, Floor Cab	Toor Standing Floor Standing Floor Standing	MAIN HOSPITAL - BLDG 01 BLD-00469 - MAIN										_												
Sterilizer, Floor Sterilizer, Floor Purification Sys Cabinet, Floor Sterilizer, Floor Cabinet, Floor Sterilizer, Floor Cabinet, Wall Cabinet, Wall Cabinet, Wall Cabinet, Floor Cabinet, Wall Cabinet, Floor Cabinet, Wall Cabinet, Floor Cabinet, Floor Shelf, General, Cabinet, Floor Shelf, General, Cabinet, Floor Shelf, General, Cabinet, Floor Shelf, General, Shelf, General, Shelf, General, Shelf, General,	Floor Standing Floor Standing n System, Air	BLD-00469 - MAIN	Main Floor	CENTRAL SUF	PPLY	20	01.1	UNSTERILE STORAGE	Yes	Arch	Architectural Furniture	Floor		533	36 16	i 80	53 20	0 No `	Yes No	Yes	CD Ye	es Yes	No	Def
Sterilizer, Floor Purification System Cabinet, Floor Sterilizer, Floor Sterilizer, Floor Cabinet, Floor Sterilizer, Floor Cabinet, Floor Cabinet, Floor Sterilizer, Floor Cabinet, Wall Cabinet, Wall Cabinet, Floor Cabinet, Floor Cabinet, Floor Cabinet, Floor Cabinet, Floor Metro Shelf Locker Shelf, General, Shelf, General, Shelf, General, Shelf, General,	Floor Standing n System, Air		Main Floor	CENTRAL SUF	PPLY	20	01.1	UNSTERILE STORAGE	Yes	Arch	Architectural Furniture	Floor		533	36 16	3 80	53 20	0 No `	Yes No) Yes	CD Y	es Yes	No	Def
Sterilizer, Floor Purification System Cabinet, Floor Sterilizer, Floor Sterilizer, Floor Cabinet, Floor Sterilizer, Floor Cabinet, Floor Cabinet, Floor Sterilizer, Floor Cabinet, Wall Cabinet, Wall Cabinet, Floor Cabinet, Floor Cabinet, Floor Cabinet, Floor Cabinet, Floor Metro Shelf Locker Shelf, General, Shelf, General, Shelf, General, Shelf, General,	Floor Standing n System, Air	HOSPITAL - BLDG 01 BLD-00469 -	Main Floor	CENTRAL SUF	PPLY	20	01.1	UNSTERILE	Yes	Med	Other	Floor		660	33 36	3 48	32 21	0 No	Yes No	> No	CD Y	es Yes	No	Def
Purification System Cabinet, Floor Cabinet, Vall Cabinet, Wall Cabinet, Wall Cabinet, Floor Shelf, General, Cabinet, Floor Shelf, General, Cabinet, Floor Shelf, General, S	n System, Air	MAIN HOSPITAL - BLDG 01						STORAGE																
Cabinet, Floor Cabinet, Floor	•	BLD-00469 - MAIN HOSPITAL -	Main Floor	CENTRAL SUF	PPLY	20	01.1	UNSTERILE STORAGE	Yes	Med	Other	Floor		300	30 18	3 48	32 20) No	Yes No) No	E N	o No	No	Cor
Cabinet, Floor 3 Cabinet, Floor 3 Cabinet, Floor 3 Cabinet, Floor 3 Cabinet, Floor 3 Cabinet, Floor 3 Cabinet, Floor 3 Sterilizer, Floor 3 Cabinet, Floor 3 Sterilizer, Floor 3 Cabinet, Floor 3 Cabinet, Wall 3 Cabinet, Wall 3 Cabinet, Wall 3 Cabinet, Wall 3 Cabinet, Floor 3 Shelf, General, 3 Cabinet, Floor 3 Shelf, General, 3 Cabinet, Floor 3	loor Standing	BLDG 01 BLD-00469 - MAIN	Main Floor	CENTRAL SUF	PPLY	20	01.1	UNSTERILE STORAGE	Yes	Other	Other	Floor		191	18 18	3 51	34 20	0 No	Yes No	> No	EN	lo No	No	Cor
Cabinet, Floor 3 Cabinet, Floor 3 Cabinet, Floor 3 Cabinet, Floor 3 Cabinet, Floor 3 Cabinet, Floor 3 Cabinet, Floor 3 Sterilizer, Floor 3 Cabinet, Floor 3 Sterilizer, Floor 3 Cabinet, Floor 3 Cabinet, Wall 3 Cabinet, Wall 3 Cabinet, Wall 3 Cabinet, Wall 3 Cabinet, Floor 3 Shelf, General, 3 Cabinet, Floor 3 Shelf, General, 3 Cabinet, Floor 3	loor Standing	HOSPITAL - BLDG 01 BLD-00469 -	Main Floor	CENTRAL SUF	עוסס		218	STERILE	Yes	Arch	Architectural	Floor		630	42 16	0.01	<u> </u>		Vaa Ni				No	Def
Cabinet, Floor 3 Cabinet, Floor 3 Cabinet, Floor 3 Cabinet, Floor 3 Cabinet, Floor 3 Cabinet, Floor 3 Sterilizer, Floor 3 Sterilizer, Floor 3 Sterilizer, Floor 3 Cabinet, Floor 3 Sterilizer, Floor 3 Cabinet, Wall 3 Cabinet, Wall 3 Cabinet, Wall 3 Cabinet, Wall 3 Cabinet, Wall 3 Cabinet, Floor 3 Shelf, General, 3 Shelf, General, 3 Shelf, General, 3 Shelf, General, 3 Shelf, General, 3		MAIN HOSPITAL - BLDG 01		CENTRAL SUP	FFLI	2	210	STORAGE	Tes	AICH	Furniture	FIOU		030	42 10	, 01	54 20		res no	165		55 165		Dei
Cabinet, Floor 3 Cabinet, Floor 3 Cabinet, Floor 3 Sterilizer, Table Casework Casework Cabinet, Floor 3 Sterilizer, Floor Cabinet, Floor 3 Sterilizer, Floor Cabinet, Wall Cabinet, Wall Cabinet, Wall Cabinet, Wall Cabinet, Floor 3 Shelf, General, Cabinet, Floor 3 Shelf, General, Cabinet, Floor 3	loor Standing	BLD-00469 - MAIN	Main Floor	CENTRAL SUF	PPLY	2	218	STERILE STORAGE	Yes	Arch	Architectural Furniture	Floor		630	42 16	3 81	54 20) No	Yes Nc	> Yes	CD Y	es Yes	No	Det
Cabinet, Floor 3 Cabinet, Floor 3 Sterilizer, Table Casework Casework Cabinet, Floor 3 Sterilizer, Floor Cabinet, Floor Cabinet, Wall Cabinet, Wall Cabinet, Wall Cabinet, Wall Cabinet, Wall Cabinet, Floor 3 Shelf, General, Cabinet, Floor 3 Shelf, General, Cabinet, Floor 3 Shelf, General, Cabinet, Floor 3	loor Standing	HOSPITAL - BLDG 01 BLD-00469 -	Main Floor	CENTRAL SUF	PPLY	2	218	STERILE	Yes	Arch	Architectural	Floor		630	42 16	3 81	54 20	0 No	Yes No	> Yes	CD Y	es Yes	No	De
Cabinet, Floor 3 Cabinet, Floor 3 Sterilizer, Table Casework Casework Cabinet, Floor 3 Sterilizer, Floor Cabinet, Floor Cabinet, Wall Cabinet, Wall Cabinet, Wall Cabinet, Wall Cabinet, Wall Cabinet, Floor 3 Shelf, General, Cabinet, Floor 3 Shelf, General, Cabinet, Floor 3 Shelf, General, Cabinet, Floor 3		MAIN HOSPITAL - BLDG 01						STORAGE			Furniture												-	
Cabinet, Floor 3 Sterilizer, Table Casework Casework Cabinet, Floor Sterilizer, Floor Sterilizer, Floor Sterilizer, Floor Cabinet, Wall Cabinet, Wall Cabinet, Wall Cabinet, Wall Cabinet, Wall Cabinet, Floor 3 Shelf, General, Cabinet, Floor 3 Shelf, General, Cabinet, Floor 3	loor Standing	BLD-00469 - MAIN HOSPITAL -	Main Floor	CENTRAL SUF	ΥΡΓΑ	2	218	STERILE STORAGE	Yes	Arch	Architectural Furniture	Floor		630	42 16	i 81	54 20) No	res No	Yes	CD Ye	es Yes	No	De
Sterilizer, Table Casework Sterilizer, Floor Cabinet, Floor Sterilizer, Floor Sterilizer, Floor Cabinet, Wall Cabinet, Wall Cabinet, Wall Cabinet, Wall Cabinet, Wall Cabinet, Floor Cabinet, Floor Cabinet, Floor Shelf, General, Metro Shelf Cabinet, Floor Shelf, General, Shelf, General, Shelf, General,	loor Standing	BLDG 01 BLD-00469 - MAIN	Main Floor	CENTRAL SUF	PPLY	2	218	STERILE STORAGE	Yes	Arch	Architectural Furniture	Floor		630	42 16	3 81	54 20) No	Yes No	> Yes	CD Y	es Yes	No	De
Sterilizer, Table Casework Sterilizer, Floor Cabinet, Floor Sterilizer, Floor Sterilizer, Floor Cabinet, Wall Cabinet, Wall Cabinet, Wall Cabinet, Wall Cabinet, Wall Cabinet, Floor Cabinet, Floor Cabinet, Floor Shelf, General, Metro Shelf Cabinet, Floor Shelf, General, Shelf, General, Shelf, General,	loor Standing	HOSPITAL - BLDG 01 BLD-00469 -	Main Floor	CENTRAL SUF	PPLY	2	218	STERILE	Yes	Arch	Architectural	Floor		630	42 16	3 81	54 21	0 No	Yes No) Yes	CD Y	es Yes	No	De
Casework Casework Sterilizer, Floor Cabinet, Floor Sterilizer, Floor Cabinet, Wall Cabinet, Wall Cabinet, Wall Cabinet, Wall Cabinet, Wall Cabinet, Floor Cabinet, Floor Shelf, General, Metro Shelf Locker Shelf, General, Shelf, General,		MAIN HOSPITAL - BLDG 01						STORAGE		,	Furniture	1.001												20
Sterilizer, Floor Cabinet, Floor Sterilizer, Floor Sterilizer, Floor Cabinet, Wall Cabinet, Wall Cabinet, Wall Cabinet, Wall Cabinet, Floor Cabinet, Floor Cabinet, Floor Cabinet, Floor Shelf, General, Cabinet, Floor Shelf, General, Shelf, General,	Table Top	BLD-00469 - MAIN HOSPITAL -	Main Floor	CENTRAL SUF	PPLY	2	201	CENTRAL STERILE SUPPLY	Yes	Med	Movable	Counter		111	23 25	، 17	47 20) No)	Yes Nc	> No	CD Y	es Yes	No	De
Cabinet, Floor S Sterilizer, Floor Sterilizer, Floor Cabinet, Wall Cabinet, Wall Cabinet, Wall Cabinet, Wall Cabinet, Floor S Metro Shelf Locker Cabinet, Floor S Shelf, General, Shelf, General,		BLDG 01 BLD-00469 -	Main Floor	CENTRAL SUF	PPLY	2	201	CENTRAL	Yes	Arch	Architectural	Floor		320	48 16	3 36	24 20	0 No	Yes No	o No	EN	lo No	No	Cor
Cabinet, Floor S Sterilizer, Floor Sterilizer, Floor Cabinet, Wall Cabinet, Wall Cabinet, Wall Cabinet, Wall Cabinet, Floor S Metro Shelf Locker Cabinet, Floor S Shelf, General, Shelf, General,		MAIN HOSPITAL - BLDG 01						STERILE SUPPLY			Furniture	_												
Sterilizer, Floor Sterilizer, Floor Cabinet, Wall Cabinet, Wall Cabinet, Wall Cabinet, Wall Cabinet, Wall Cabinet, Floor Metro Shelf Locker Cabinet, Floor Shelf, General, Shelf, General,	Floor Standing	BLD-00469 - MAIN HOSPITAL -	Main Floor	CENTRAL SUF	PPLY	20	01A	STERILE	Yes	Med	Fixed	Floor		2250	72 36	÷ 75	50 20) No)	Yes No) No	CD Ye	es Yes	No	De
Sterilizer, Floor Cabinet, Wall Shelf, General, Cabinet, Wall Cabinet, Wall Cabinet, Wall Shelf, General, Metro Shelf Locker Cabinet, Floor Shelf, General, Shelf, General,	loor Standing	BLDG 01 BLD-00469 - MAIN	Main Floor	CENTRAL SUF	PPLY	2	201	CENTRAL STERILE	Yes	Arch	Architectural Furniture	Floor		630	42 16	3 81	54 20	J No	Yes No	> No	CD Y	es Yes	No	Def
Cabinet, Wall Shelf, General, Cabinet, Wall Cabinet, Wall Cabinet, Wall Cabinet, Floor Cabinet, Floor Cabinet, Floor Cabinet, Floor Shelf, General, Shelf, General, Shelf, General,	Floor Standing	HOSPITAL - BLDG 01 BLD-00469 -	Main Floor	CENTRAL SUF	PPLY	2	201	SUPPLY	Yes	Med	Fixed	Floor		400	24 30	J 48	32 20	0 No	Yes No	o No	CD Y	es Yes	No	De
Cabinet, Wall Shelf, General, Cabinet, Wall Cabinet, Wall Cabinet, Wall Cabinet, Floor Cabinet, Floor Cabinet, Floor Cabinet, Floor Shelf, General, Shelf, General, Shelf, General,	Ŭ	MAIN HOSPITAL - BLDG 01						STERILE SUPPLY																
Shelf, General, Cabinet, Wall Cabinet, Wall Cabinet, Wall Shelf, General, Locker Cabinet, Floor Cabinet, Floor Shelf, General, Shelf, General,	Floor Standing	BLD-00469 - MAIN HOSPITAL -	Main Floor	CENTRAL SUF	PPLY	20	01B	STERILE STORAGE	Yes	Med	Fixed	Floor		720	24 36	، 72	48 20) No	Yes No) No	CD Y	es Yes	No	De
Cabinet, Wall Cabinet, Wall Cabinet, Wall Shelf, General, Cabinet, Floor Cabinet, Floor Cabinet, Floor Shelf, General, Shelf, General, Shelf, General,	Vall	BLDG 01 BLD-00469 - MAIN	Main Floor	ICU DEPARTM	IENT	D,	132	ICU - CCU	Yes	Arch	Architectural Furniture	Wall		420	36 12	2 84	56 20	0 Yes	Yes Ye	s Yes	CD Y	es Yes	No	De
Cabinet, Wall Cabinet, Wall Cabinet, Wall Shelf, General, Cabinet, Floor Cabinet, Floor Cabinet, Floor Shelf, General, Shelf, General, Shelf, General,	eral Wall Mounted	HOSPITAL - BLDG 01 BLD-00469 -	Main Floor	ICU DEPARTM		, ,	132	ICU - CCU	Yes	Arch	Other AME	Wall		100	30 12	2 24	52 21	0 Yes	Yes Ye	S Yes		es Yes	Yes	Cor
Cabinet, Wall Shelf, General, Cabinet, Floor Metro Shelf Locker Cabinet, Floor Shelf, General, Shelf, General, Shelf, General,		MAIN HOSPITAL - BLDG 01					102		103	Aidh		vvan		100	00 12	. 24	52 20	, 103		5 103		100		001
Shelf, General, Cabinet, Floor Metro Shelf Locker Cabinet, Floor Shelf, General, Shelf, General,	Vall	BLD-00469 - MAIN HOSPITAL -	Main Floor	ICU DEPARTM	MENT	D	132	ICU - CCU	Yes	Arch	Architectural Furniture	Wall		560	48 12	2 84	56 20) Yes	Yes Ye:	s Yes	CD Y	es Yes	No	De
Cabinet, Floor 3 Metro Shelf Locker Cabinet, Floor 3 Shelf, General, Shelf, General,	Vall	BLDG 01 BLD-00469 -	Main Floor	ICU DEPARTM	/ENT	D,	132	ICU - CCU	Yes	Arch	Architectural	Wall		490	42 12	2 84	56 20	0 Yes	Yes Ye	s Yes	CD Y	es Yes	No	De
Cabinet, Floor 3 Metro Shelf Locker Cabinet, Floor 3 Shelf, General, Shelf, General,		MAIN HOSPITAL - BLDG 01									Furniture													
Metro Shelf Locker Cabinet, Floor	neral, Floor Standing	BLD-00469 - MAIN HOSPITAL -	Main Floor	ICU DEPARTM	<i>I</i> ENT	D,	132	ICU - CCU	Yes	Arch	Architectural Furniture	Floor		630	54 12	2 84	56 20) No)	Yes Yes	s No	CD Ye	es Yes	No	De
Locker Cabinet, Floor Shelf, General, Shelf, General,	loor Standing	BLDG 01 BLD-00469 - MAIN	Main Floor	ICU DEPARTM	IENT	D,	132	ICU - CCU	Yes	Arch	Architectural Furniture	Floor		320	24 16	3 72	48 20	J No	Yes Ye	s No	CD Y	es Yes	No	De
Locker Cabinet, Floor Shelf, General, Shelf, General,	lf		Main Floor	IMAGING DEP	PARTMENT	2	216	VEST	Yes	Arch	Architectural	Floor		540	36 18	3 72	48 21	0 No	Yes No	> Yes	CD Y	es Yes	No	Det
Cabinet, Floor Shelf, General, Shelf, General,		MAIN HOSPITAL - BLDG 01									Furniture													
Shelf, General, Shelf, General,		BLD-00469 - MAIN HOSPITAL -	Main Floor	IMAGING DEP	PARTMENT	2	211	FILM STORAGE	Yes	Arch	Architectural Furniture	Floor		910	84 12	2 78	52 20) No '	Yes No) No	CD Y	es Yes	No	Det
Shelf, General,	loor Standing	BLDG 01 BLD-00469 - MAIN	Main Floor	IMAGING DEP	PARTMENT	2	210	MAMMO FILM PROCESS	Yes	Arch	Architectural Furniture	Floor		520	36 16	3 78	52 20	D No	Yes No	> No	CD Y	es Yes	No	Def
Shelf, General,	neral, Wall Mounted	HOSPITAL - BLDG 01 BLD-00469 -	Main Floor	IMAGING DEP			210	MAMMO FILM	Yes	Arch	Other AME	Wall		80	24 12	2 24	52 2	0 Yee	Yes Nr) Yes	CD V	es Yes	Yes	Con
		MAIN HOSPITAL - BLDG 01						PROCESS	, 03	ווסורק		, , an				. 27	20			100		103		501
Shelf, General,	neral, Wall Mounted	BLD-00469 - MAIN HOSPITAL -	Main Floor	IMAGING DEP	PARTMENT	2	210	MAMMO FILM PROCESS	Yes	Arch	Other AME	Wall		80	24 12	2 24	64 20) Yes	Yes No	> Yes	CD Y	es Yes	Yes	Con
		BLDG 01 BLD-00469 - MAIN	Main Floor	IMAGING DEP	PARTMENT	2	210	MAMMO FILM PROCESS	Yes	Arch	Other AME	Wall		80	24 12	2 24	76 20	0 Yes	Yes No	> Yes	CD Y	es Yes	Yes	Con
	neral, Wall Mounted	HOSPITAL - BLDG 01	NA 1				245			A -	0.1								V		05		V	-
Snelt, General,	·	BLD-00469 - MAIN HOSPITAL - BLDC 01	Main Floor	IMAGING DEP	AKIMENT	2	215	JAN	Yes	Arch	Other AME	Wall		160	48 12	24	ชช 20	ע Yes	res No	No	CD Ye	es Yes	Yes	Con
Cabinet, Floor	neral, Wall Mounted	BLDG 01 BLD-00469 - MAIN	Main Floor	IMAGING DEP	PARTMENT	2	215	JAN	Yes	Arch	Architectural Furniture	Floor		560	36 16	3 84	56 20) No	Yes No	> No	CD Y	es Yes	No	Def
Shelf, General.	neral, Wall Mounted	HOSPITAL - BLDG 01 BLD-00469 -	Main Floor	IMAGING DEP	PARTMENT	2	215	JAN	Yes	Arch	Other AME	Wall		80	24 12	2 24	76 24	0 Yes	Yes No	> No	CD Y	es Yes	Yes	Con
	neral, Wall Mounted	MAIN HOSPITAL -					_																	
X-Ray Scanner	eral, Wall Mounted	BLDG 01	Main Floor	IMAGING DEP	PARTMENT	2	214	X-RAY NO. 2	Yes	Med	Fixed	Floor		1530	102 36	; 36	24 20	0 No 1	Yes No) No	CD Y	es Yes	No	Def
X-Ray-Flurosco	neral, Wall Mounted	BLD-00469 - MAIN HOSPITAL -	1		PARTMENT	2	214	X-RAY NO. 2	Yes	Med	Fixed	Floor		825	30 27	7 88	59 20	J No	Yes No	> No	CD Y	es Yes	No	Def
Y Dour Original	neral, Wall Mounted	BLD-00469 - MAIN HOSPITAL - BLDG 01 BLD-00469 -	Main Floor	IMAGING DEP				1						1										
X-Ray Generat	neral, Wall Mounted Toor Standing neral, Wall Mounted	BLD-00469 - MAIN HOSPITAL - BLDG 01		IMAGING DEP			214	X-RAY NO. 2	Yes	Med	Fixed	Floor			38 22	, 70	FO				CD		NI-	Def

cs://C2953019 01-Mendocino Coast NPC4 Survev/C2953019 01 Mendocino Coast NF

IF THIS D	RAWING IS NOT 30inx42in IT IS A REDU	CED PRINT
Ad	ventist Health	loast
OWNEF	R:	
428 J S Sacram 916.418 www.de	KOLB ENGINEERS treet, Suite 500 ento, CA 95814 99100 PHONE genkolb.com Number:	
Consulta	ants	
Revisior		
Enlarge	Description	Date
Project		
Н	MENDOCINO COAS [.] EALTH CARE DISTRI	
	700 RIVER DRIVE FORT BRAGG, CA 95437	
NC Sheet T		ION
	MAIN HOSPITAL - NP QUIPMENT INVENTO	
Scale:		
Job Nun Drawn b		Author
Design I	-	Designer
Checked Date:	d by:	Checker
Drawing	Number:	
	A401	
	of She	eets

	2	Name				er		in Critical Care Area? (Y/N)	Category	ype	ocation	Ai Project# Ai Detail#				ravity) esent	l (Y/N) t Vicinity (Y/N)	s Path (Y/N)	er PIN-68 Required	Calculations Required	by Inspection?	nt Status (C/D)
ent		bment	uilding		Itment	u Numb	n Name	es or is	nent	T fing T	nting Lo	PD/HC	(eight (lbs)	Width (in)	ht (in)	Center of Gr	iny (poi	sentia	Egres	ition p orage	nic Cal	y Inspe	Ō
D Equipm		X-Ray Generator	BLD-00469 -	Main Eloor		214	X-RAY NO. 2	Yes	Equipr Med	Fixed	Floor	HSO IHSO	Neid 1509					й Ч (г) Yes No		An Co	Sei	N	Deficient
	5		MAIN HOSPITAL - BLDG 01			214	A-101 110.2	163	Med	Tixed	11001		1009	50 2	2 70	52 4					5 163		Dencient
ID)	Panel, Elec/Mech	BLD-00469 - MAIN	Main Floor	IMAGING DEPARTMENT	214	X-RAY NO. 2	Yes	Elec	Fixed	Wall		15	18 4	18	96 2	0 No	Yes No	o No	E No) No	No (Compliant
	<u> </u>		HOSPITAL - BLDG 01 BLD-00469 -	Main Floor	IMAGING DEPARTMENT	214	X-RAY NO. 2	Yes	Elec	Fixed	Wall		21	18 /	24	64 2	0 No	Yes No	n No		s Ves '	Ves (Compliant
			MAIN HOSPITAL - BLDG 01			217		100	LICO	TIXCU	VVan												Jonphant
ID)		BLD-00469 - MAIN	Main Floor	IMAGING DEPARTMENT	214	X-RAY NO. 2	Yes	Elec	Fixed	Wall		10	12 4	18	60 2	0 No	Yes No	o No	E No) No	No (Compliant
)		HOSPITAL - BLDG 01 BLD-00469 -	Main Floor	IMAGING DEPARTMENT	214	X-RAY NO. 2	Yes	Elec	Fixed	Wall		23	18 9) 12	56 2	0 No	Yes No	D NO	CD Ye	s Yes '	Yes (Compliant
			MAIN HOSPITAL - BLDG 01																				·
ID)		BLD-00469 - MAIN HOSPITAL -	Main Floor	IMAGING DEPARTMENT	214	X-RAY NO. 2	Yes	Med	Fixed	Suspended - Ceiling		3960	144 2	7 88	95 2	0 No	Yes No	o No	CD Ye	3 Yes	No	Deficient
ID)		BLDG 01 BLD-00469 -	Main Floor	IMAGING DEPARTMENT	214	X-RAY NO. 2	Yes	Med	Fixed	Floor		375	30 1	8 60	40 2	0 No	Yes No	o No	D Ye	s No	No	Deficient
			MAIN HOSPITAL - BLDG 01																				
ID)	Metro Shelf	BLD-00469 - MAIN HOSPITAL -	Main Floor	IMAGING DEPARTMENT	209	WORK ROOM & HOLDING	Yes	Arch	Architectural Furniture	I Floor		1170	72 1	8 78	52 2	0 No	Yes No	o No	CD Ye	3 Yes	No	Deficient
ID)		BLDG 01 BLD-00469 - MAIN	Main Floor	IMAGING DEPARTMENT	226.1	STORAGE	No	Elec	Fixed	Wall		35	22 4	34	47 2	0 No	No No	o No	CD Ye	s Yes '	Yes (Compliant
			HOSPITAL - BLDG 01																	_			2
ID	נ		BLD-00469 - MAIN HOSPITAL -	Main Floor	IMAGING DEPARTMENT	226.1	STORAGE	No	Elec	Fixed	Wall		15	18 4	18	36 2	U No	No No	D No	E No	No	NO C	Compliant
ID)	Panel, Elec/Mech	BLDG 01 BLD-00469 - MAIN	Main Floor	IMAGING DEPARTMENT	226.1	STORAGE	No	Elec	Fixed	Wall		15	18 4	18	60 2	0 No	No No	o No	E No	> No	No (Compliant
			HOSPITAL - BLDG 01	Main El			EUNA	N1-	Λ1	Other Alter	\\\-"				2 04	10 0		No			e V-	Voo	Compliant
ID	,		BLD-00469 - MAIN HOSPITAL - BLDG 01	ivial∩ Floor	IMAGING DEPARTMENT	230	FILM PROCESSING	No	Arch	Other AME	Wall		320	1 ספ 1	2 24	4∪ 2	v res	No No		U Ye	, res \	cs (Compliant
ID	0		BLD-00469 - MAIN	Main Floor	IMAGING DEPARTMENT	230	FILM PROCESSING	No	Arch	Other AME	Wall		320	96 1	2 24	52 2	0 Yes	No No	D No	CD Ye	s Yes `	(es (Compliant
)		HOSPITAL - BLDG 01 BLD-00469 -	Main Floor	IMAGING DEPARTMENT	230	FILM	No	Arch	Other AME	Wall		320	96 1	2 24	64 2	0 Yes	No No	o No	CD Ye	s Yes '	Yes (Compliant
			MAIN HOSPITAL - BLDG 01			200	PROCESSING																Sompliant
ID)		BLD-00469 - MAIN	Main Floor	IMAGING DEPARTMENT	230	FILM PROCESSING	No	Arch	Other AME	Wall		320	96 1	2 24	76 2	0 Yes	No No	o No	CD Ye	s Yes `	/es (Compliant
ID)	Metro Shelf	HOSPITAL - BLDG 01 BLD-00469 -	Main Floor	IMAGING DEPARTMENT	231	CT EXAM	No	Arch	Architectural	l Floor		360	36 1	2 72	48 2	0 No	No No	o No	CD Ye	s Yes	No	Deficient
			MAIN HOSPITAL - BLDG 01							Furniture													
ID)	Metro Shelf	BLD-00469 - MAIN HOSPITAL -	Main Floor	IMAGING DEPARTMENT	231	CT EXAM	No	Arch	Architectural Furniture	l Floor		360	36 1	2 72	48 2	0 No	No No	o No	CD Ye	3 Yes	No	Deficient
ID)		BLDG 01 BLD-00469 -	Main Floor	IMAGING DEPARTMENT	231A	CONTROL	No	Arch	Architectura	I Floor		480	48 1	2 72	48 2	0 No	No No	o No	CD Ye	s Yes	No	Deficient
			MAIN HOSPITAL - BLDG 01				ROOM			Furniture													
ID)		BLD-00469 - MAIN HOSPITAL -	Main Floor	KITCHEN & DINING	07	KITCHEN	No	Arch	Other	Floor		840	36 2	4 84	56 2	0 No	No No	o Yes	CD Ye	3 Yes	No	Deficient
ID)		BLDG 01 BLD-00469 - MAIN	Main Floor	KITCHEN & DINING	12	JANITOR	No	Arch	Other AME	Wall		160	48 1	2 24	88 2	0 Yes	No No	o No	CD Ye	s Yes '	res (Compliant
	<u> </u>		HOSPITAL - BLDG 01 BLD-00469 -	Main Elear	KITCHEN & DINING	12	JANITOR	No	Arch	Other AME	Wall		120	26 1	2 24	00 7	0 . Voo	No No	n No			Yos (Compliant
	,		MAIN HOSPITAL - BLDG 01		RITCHEN & DINING	12	JANTOR	NO	Alon		VVali		120	30 1	2 24	00 2					5 165	es c	Sompliant
ID)		BLD-00469 - MAIN	Main Floor	KITCHEN & DINING	09	DRY FOOD STORAGE	No	Arch	Architectural Furniture	I Floor		840	48 1	8 84	56 2	0 Yes	No No	o No	CD Ye	s Yes	No	Deficient
ID)		HOSPITAL - BLDG 01 BLD-00469 -	Main Floor	KITCHEN & DINING	09	DRY FOOD	No	Arch	Architectural	I Floor		840	48 1	8 84	56 2	0 Yes	No No	o No	CD Ye	s Yes	No	Deficient
			MAIN HOSPITAL - BLDG 01				STORAGE			Furniture													
ID)	Metro Shelf	BLD-00469 - MAIN HOSPITAL -	Main Floor	KITCHEN & DINING	09	DRY FOOD STORAGE	No	Arch	Architectural Furniture	l Floor		840	48 1	8 84	56 2	0 Yes	No No	o No	CD Ye	3 Yes	No	Deficient
ID)		BLDG 01 BLD-00469 - MAIN	Main Floor	KITCHEN & DINING	09	DRY FOOD	No	Arch	Architectura	l Floor		525	30 1	8 84	56 2	0 Yes	No No	o No	CD Ye	s Yes	No	Deficient
			HOSPITAL - BLDG 01				STORAGE			Furniture													
ID)	Metro Shelf	MAIN HOSPITAL -	Main Floor	KITCHEN & DINING	09	DRY FOOD STORAGE	No	Arch	Architectural Furniture	I Floor		840	48 1	8 84	56 2	0 Yes	No No	o No	CD Ye	3 Yes	No	Deficient
ID)		BLDG 01 BLD-00469 - MAIN	Main Floor	KITCHEN & DINING	09	DRY FOOD STORAGE	No	Arch	Architectural Furniture	I Floor		840	48 1	8 84	56 2	0 Yes	No No	o No	CD Ye	s Yes	No	Deficient
			HOSPITAL - BLDG 01 BLD-00469 -	Main Elear	KITCHEN & DINING	09	DRY FOOD	No	Arch	Architectural	l Floor		420	20 1	0 70	49 2	0 . Voo	No No				No	Deficient
	5		MAIN HOSPITAL - BLDG 01			03	STORAGE	NO	Aidi	Furniture			420	20 1		40 2					5 163		Dencient
ID)		BLD-00469 - MAIN	Main Floor	KITCHEN & DINING	09	DRY FOOD STORAGE	No	Arch	Architectural Furniture	l Floor		1050	60 1	8 84	56 2	0 Yes	No No	D NO	CD Ye	s Yes	No	Deficient
ID)		HOSPITAL - BLDG 01 BLD-00469 -	Main Floor	KITCHEN & DINING	09	DRY FOOD	No	Arch	Architectural	I Floor		1050	60 1	8 84	56 2	0 Yes	No No	D No	CD Ye	s Yes	No	Deficient
			MAIN HOSPITAL - BLDG 01				STORAGE			Furniture													
ID)		BLD-00469 - MAIN HOSPITAL -	Main Floor	KITCHEN & DINING	09	DRY FOOD STORAGE	No	Arch	Architectural Furniture	l Floor		840	48 1	8 84	56 2	0 Yes	No No	D No	CD Ye	3 Yes	No	Deficient
ID)		BLDG 01 BLD-00469 -	Main Floor	KITCHEN & DINING	09	DRY FOOD	No	Arch	Architectural	l Floor		840	48 1	8 84	56 2	0 Yes	No No	D No	CD Ye	s Yes	No	Deficient
			MAIN HOSPITAL - BLDG 01				STORAGE			Furniture													
ID	ס		BLD-00469 - MAIN HOSPITAL -	Main Floor	KITCHEN & DINING	09	DRY FOOD STORAGE	No	Arch	Architectural Furniture	l Floor		540	36 1	8 72	48 2	0 No	No No	D No	CD Ye	3 Yes	No	Deficient
ID	2		BLDG 01 BLD-00469 -	Main Floor	KITCHEN & DINING	07	KITCHEN	No	Med	Other	Floor		23273	174 10	07 108	72 2	0 No	No No	D No	CD Ye	s Yes	No	Deficient
			MAIN HOSPITAL - BLDG 01																				
ID)		BLD-00469 - MAIN HOSPITAL -	Main Floor	KITCHEN & DINING	07	KITCHEN	No	Arch	Other AME	Wall		200	60 1	2 24	76 2	0 Yes	No No	o No	CD Ye	3 Yes Y	res C	Compliant
ID	2		BLDG 01 BLD-00469 - MAIN	Main Floor	KITCHEN & DINING	07	KITCHEN	No	Arch	Other AME	Wall		200	60 1	2 24	76 2	0 Yes	No No	D No	CD Ye	s Yes `	res (Compliant
			HOSPITAL - BLDG 01				VITOUES				0					400	0					No	Defi
ID	נ		BLD-00469 - MAIN HOSPITAL -	Iviain Floor	KITCHEN & DINING	07	KITCHEN	No	Mech	Fixed	Ceiling		3960	144 6	o 36	108 2	U Yes	No No	D No	CD Ye	3 Yes	NO	Deficient
			BLDG 01																				

Jocs://C2953019 01-Mendocino Coast NPC4 Survev/C2953019 01 Mendocino Co

IF THIS D	DRAWING IS NOT 30inx42in IT IS A REDU	CED PRINT
Ad	ventist Health	loast
OWNEF	k:	
428 J S Sacram 916.418 www.de	Decencion KOLB ENGINEERS treet, Suite 500 ento, CA 95814 9100 PHONE genkolb.com Number:	
Revisior No	Description	Date
Enlarge	d Plan	
Project	MENDOCINO COAS EALTH CARE DISTRI	
	FORT BRAGG, CA 95437	
NC Sheet T	T FOR CONSTRUCT	ION
_	MAIN HOSPITAL - NF QUIPMENT INVENTC	-
Scale: Job Nun Drawn b Design I Checked Date: Drawing	y: by:	/////// Author Designer Checker
		eets

E E	nt Name			mber	e	r is in Critical Care Area? (Y/N)	nt Category	I Type	J Location	ICAi Project# ICAi Detail#	ps)			Gravity	pcf) Present	ttial (Y/N)	ient Vicinity (Y/N) ess Path (Y/N)	P P P		by Inspection?	nt Status (C/D)
Equipment	Iduipme	Building	Departme	Room NL	Room Na	èerves o	Equipme	Aountinç	Aounting	OSHPD/HC.	Veight (Ib	Width (in)	Depth (in) Height (in)	Center of	Density (pcf) Anchors Pre	(1) Esser	(2) In Pati (3) In Egr	Conditio	eismic	OK by In	Equipme
ID	Metro Shelf	BLD-00469 - Main Floor MAIN HOSPITAL -	KITCHEN & DINING	07	KITCHEN	No	Arch	Architectural Furniture	Floor		540	36	18 72	48			No No				Deficient
ID	Metro Shelf	BLDG 01 BLD-00469 - Main Floor MAIN HOSPITAL -	KITCHEN & DINING	07	KITCHEN	No	Arch	Architectural Furniture	Floor		540	36	18 72	48	20 No	No	No No	CD Ye	es Yes	No	Deficient
ID	Panel, Elec/Mech	BLDG 01	KITCHEN & DINING	07	KITCHEN	No	Elec	Fixed	Wall		44	24	8 20	85	20 Yes	No	No No	CD Ye	es Yes	Yes	Compliant
ID	Shelf, General, Wall Mounted	HOSPITAL - BLDG 01 BLD-00469 - Main Floor	KITCHEN & DINING	07	KITCHEN	No	Arch	Other AME	Wall		120	36	12 24	64	20 Yes	No	No No	CD Ye	es Yes	Yes	Compliant
	Chelf Canadal Well Mayertad	MAIN HOSPITAL - BLDG 01	KITCHEN & DINING	07			Anak		\A/=!!		100	20	10 04	70	20 Yes	Na	No. No.			No.	Compliant
ID	Shelf, General, Wall Mounted	BLD-00469 - Main Floor MAIN HOSPITAL - BLDG 01	KII CHEN & DINING	07	KITCHEN	No	Arch	Other AME	Wall		120	30	12 24	70	20 res					res	Compliant
ID	Metro Shelf	BLD-00469 - Main Floor MAIN HOSPITAL - BLDG 01	KITCHEN & DINING	07	KITCHEN	No	Arch	Architectural Furniture	Floor		720	48	18 72	48	20 No	No	No No	CD Ye	es Yes	No	Deficient
ID	Kitchen Equipment		KITCHEN & DINING	07	KITCHEN	No	Other	Other	Floor		1027	48	33 56	37	20 No	No	No No	CD Ye	es Yes	No	Deficient
ID	Kitchen Equipment	BLDG 01 BLD-00469 - Main Floor MAIN	KITCHEN & DINING	07	KITCHEN	No	Other	Other	Floor		1027	48	33 56	37	20 No	No	No No	CD Ye	es Yes	No	Deficient
ID	Metro Shelf	HOSPITAL - BLDG 01 BLD-00469 - MAIN	KITCHEN & DINING	07	KITCHEN	No	Arch	Architectural Furniture	Floor		720	48	18 72	48	20 No	No	No No	CD Ye	es Yes	No	Deficient
ID	Refrigerator	HOSPITAL - BLDG 01	KITCHEN & DINING	07	KITCHEN	No	Arch	Furniture Other	Floor		1040	48	24 78	52	20 No	No	No Yes	CD Ye	es Yes	No	Deficient
		MAIN HOSPITAL - BLDG 01																			
ID	Kitchen Equipment	BLD-00469 - Main Floor MAIN HOSPITAL - BLDG 01	KITCHEN & DINING	07	KITCHEN	No	Other	Other	Floor		1080	72	36 36	24	20 No	No	No No	CD Ye	es Yes	No	Deficient
ID	Metro Shelf	BLD-00469 - Main Floor MAIN HOSPITAL -	KITCHEN & DINING	08	SCULLERY	No	Arch	Architectural Furniture	Floor		780	48	18 78	52	20 No	No	No No	CD Ye	es Yes	No	Deficient
ID	Kitchen Equipment	BLDG 01 BLD-00469 - Main Floor MAIN HOSPITAL -	KITCHEN & DINING	08	SCULLERY	No	Other	Other	Floor		1150	48	30 69	46	20 No	No	No No	CD Ye	es Yes	No	Deficient
ID	Shelf, General, Wall Mounted	BLDG 01 BLD-00469 - Main Floor MAIN	KITCHEN & DINING	08	SCULLERY	No	Arch	Other AME	Wall		80	24	12 24	52	20 Yes	No	No No	CD Ye	es Yes	Yes	Compliant
ID	Shelf, General, Wall Mounted	HOSPITAL - BLDG 01 BLD-00469 - MAIN	KITCHEN & DINING	06	DIETITIAN	No	Arch	Other AME	Wall		280	84	12 24	88	20 Yes	No	No No	CD Ye	es Yes	Yes	Compliant
ID	Shelf, General, Wall Mounted	HOSPITAL - BLDG 01 BLD-00469 - Main Floor	KITCHEN & DINING	06	DIETITIAN	No	Arch	Other AME	Wall		80	24	12 24	76	20 Yes	No	No No	CD Ye	es Yes	Yes	Compliant
		MAIN HOSPITAL - BLDG 01											10 04								
ID	Shelf, General, Wall Mounted	BLD-00469 - Main Floor MAIN HOSPITAL - BLDG 01	KITCHEN & DINING	06	DIETITIAN	No	Arch	Other AME	Wall		80	24	12 24	64	20 Yes	NO	NO NO	CD Ye	es Yes	Yes	Compliant
ID	Shelf, General, Wall Mounted	BLD-00469 - Main Floor MAIN HOSPITAL - BLDG 01	KITCHEN & DINING	05	DINING	No	Arch	Other AME	Wall		120	36	12 24	52	20 Yes	No	No No	CD Ye	es Yes	Yes	Compliant
ID	Vending Machine, Foodservice		KITCHEN & DINING	05	DINING	No	Arch	Other	Floor		1125	45	30 72	48	20 No	No	No No	CD Ye	es Yes	No	Deficient
ID	Vending Machine, Foodservice	BLDG 01 BLD-00469 - Main Floor MAIN HOSPITAL -	KITCHEN & DINING	05	DINING	No	Arch	Other	Floor		750	30	30 72	48	20 No	No	No No	CD Ye	es Yes	No	Deficient
ID	Light, Exam/Surgical	BLDG 01	MECHANICAL SUPPORT SPACE	CW-01	CATWALK	No	Elec	Fixed	Suspended - Ceiling	· SS000111 7/A1.1	80	12	12 48	140	20 Yes	Yes	Yes No	CD Ye	es Yes	No	Compliant
ID	Cabinet, Floor Standing		MED-SURGE UNIT	112	PATIENT	No	Arch	Architectural	Floor		568	42	16 73	49	20 No	No	Yes No	CD Ye	es Yes	No	Deficient
ID	Shelf, General, Wall Mounted	MAIN HOSPITAL - BLDG 01 BLD-00469 - Main Floor	MED-SURGE UNIT	192	JANITOR	No	Arch	Furniture Other AME	Wall		160	18	12 24	82	20 Yes	No	No No			Voc	Compliant
	Shell, General, Wall Mounted	MAIN HOSPITAL - BLDG 01	MED-SURGE UNIT	192	JANITOK	NO	AICH		vvan		100	40	12 24	02	20 165					res	Compliant
ID	Shelf, General, Wall Mounted	BLD-00469 - Main Floor MAIN HOSPITAL - BLDG 01	MED-SURGE UNIT	192	JANITOR	No	Arch	Other AME	Wall		160	48	12 24	82	20 Yes	No	No No	CD Ye	es Yes	Yes	Compliant
ID	Shelf, General, Wall Mounted		MED-SURGE UNIT	192	JANITOR	No	Arch	Other AME	Wall		133	40	12 24	82	20 Yes	No	No No	CD Ye	es Yes	Yes	Compliant
ID	Shelf, General, Wall Mounted	BLDG 01 BLD-00469 - Main Floor MAIN	MED-SURGE UNIT	184	DICT	No	Arch	Other AME	Wall		120	36	12 24	82	20 Yes	No	No No	CD Ye	es Yes	Yes	Compliant
ID	Cabinet, Floor Standing	MAIN	MED-SURGE UNIT	197	OUTCOMES MANAGER	No	Arch	Architectural Furniture	Floor		480	36	16 72	48	20 No	No	No Yes	CD Ye	es Yes	No	Deficient
ID	Shelf, General, Wall Mounted	HOSPITAL - BLDG 01 BLD-00469 - Main Floor	MED-SURGE UNIT	197	OUTCOMES	No	Arch	Other AME	Wall		280	84	12 24	82	20 Yes	No	No No	CD Ye	es Yes	Yes	Compliant
ID	Shelf, General, Wall Mounted	MAIN HOSPITAL - BLDG 01 BLD-00469 - Main Floor	MED-SURGE UNIT	197	OUTCOMES	No	Arch	Other AME	Wall		200	Q.1	12 24	80	20 Yes	No	No No		as Vec	Yes	Compliant
		MAIN HOSPITAL - BLDG 01			MANAGER																
ID	Shelf, General, Wall Mounted	BLD-00469 - Main Floor MAIN HOSPITAL - BLDG 01	MED-SURGE UNIT	193	SOILED LINEN	No	Arch	Other AME	Wall		128	51	12 18	72	20 Yes	No	No No	CD Ye	es Yes	Yes	Compliant
	Shelf, General, Wall Mounted	BLD-00469 - Main Floor MAIN HOSPITAL -	MED-SURGE UNIT	193	SOILED LINEN	No	Arch	Other AME	Wall		45	18	12 18	72	20 Yes	No	No No	CD Ye	es Yes	Yes	Compliant
	Shelf, General, Wall Mounted	BLDG 01 BLD-00469 - Main Floor MAIN	MED-SURGE UNIT	185	EQUIP STOR	No	Arch	Other AME	Wall		98	39	12 18	72	20 Yes	No	No No	CD Ye	es Yes	Yes	Compliant
	Shelf, General, Wall Mounted	HOSPITAL - BLDG 01 BLD-00469 - MAIN	MED-SURGE UNIT	185	EQUIP STOR	No	Arch	Other AME	Wall		98	39	12 18	72	20 Yes	No	No No	CD Ye	es Yes	Yes	Compliant
	Shelf, General, Floor Standing	HOSPITAL - BLDG 01 BLD-00469 - Main Floor	MED-SURGE UNIT	196	SUP	No	Arch	Architectural	Floor		390	36	12 78	52	20 No	No	No No	CD Ye	es Yes	No	Deficient
		MAIN HOSPITAL - BLDG 01						Furniture													
	Shelf, General, Floor Standing	BLD-00469 - Main Floor MAIN HOSPITAL - BLDG 01	MED-SURGE UNIT	196	SUP	No	Arch	Architectural Furniture	Floor		455	42	12 78	52	20 No	No	NO NO	CD Ye	es Yes	NO	Deficient
	Shelf, General, Floor Standing	BLD-00469 - Main Floor MAIN HOSPITAL -	MED-SURGE UNIT	182	CLEAN UTILITY	No	Arch	Architectural Furniture	Floor		493	48	12 74	49	20 No	No	No Yes	CD Ye	es Yes	No	Deficient
	Shelf, General, Floor Standing	MAIN HOSPITAL -	MED-SURGE UNIT	181	NURSE'S LOCKERS	No	Arch	Architectural Furniture	Floor		250	24	12 75	50	20 No	No	No No	CD Ye	es Yes	No	Deficient
		BLDG 01																			

ocs://C2953019 01-Mendocino Coast NPC4 Survey/C2953019 01 Mendocino Coa

IF THIS D	RAWING IS NOT 30inx42in IT IS A REDU	CED PRINT
Ad	ventist Health	loast
OWNER		
428 J St Sacrame 916.418	Degenkolb KOLB ENGINEERS reet, Suite 500 ento, CA 95814 9100 PHONE genkolb.com Number:	
Consulta	nts	
Revision		Dete
Enlargec	Description	Date
	MENDOCINO COAS ⁻ EALTH CARE DISTRI	
	700 RIVER DRIVE FORT BRAGG, CA 95437	
NO Sheet Tir		ION
	/AIN HOSPITAL - NP QUIPMENT INVENTO	
Scale:	bor	,,,,,,,,,,,,,,,,,,,,,,,,,,,,,,,,,,,,,,,
Job Num Drawn b		Author
Design b		Designer
Checked Date:	<i>у</i> .	Checker
Drawing	Number: A403	
	of She	eets

	ment Name	Бu		tment	Number	Name	s or is in Critical Care Area?	ment Category	ting Type	ting Location	OSHPD/HCAi Project# OSHPD/HCAi Detail# Weight (lbs)	(in) (in)	t (in) r of Gravity	ocf)	Present tial (Y/N)	Patient Vicinity (Y/N) Eqress Path (Y/N)	per PIN	orage Required	smic Calculations Required by Inspection?	
)	Shelf, General, Floor Standing	BLD-00469 -	Loor	MED-SURGE UNIT	181	NURSE'S	Serve No	Arch	Architectural	Floor	Arrow Contraction of the second secon	Width (in) 87 Depth (in)	2 84 56			(2) In Patie		Anchorage	Sei: OK	
,		MAIN HOSPITAL - BLDG 01			101	LOCKERS	NO	Aidi	Furniture	FIOOI	500	40 12	. 64 50	20		NO TE	SCD	Tes	res no	
)	Shelf, General, Floor Standing	BLD-00469 - MAIN HOSPITAL -	Main Floor	MED-SURGE UNIT	181	NURSE'S LOCKERS	No	Arch	Architectural Furniture	Floor	852	73 12	2 84 56	20	No No	No Ye	s CD	Yes	Yes N	o Defi
)		BLDG 01 BLD-00469 - MAIN	Main Floor	MED-SURGE UNIT	181	NURSE'S LOCKERS	No	Arch	Architectural Furniture	Floor	560	48 12	2 84 56	20	No No	No Ye	s CD	Yes	Yes N	o Defi
)		HOSPITAL - BLDG 01 BLD-00469 -	Main Floor	MED-SURGE UNIT	167	JANITOR	No	Arch	Architectural	Floor	700	60 12	2 84 56	20	No. No.	No N	O CD	Yes	Yes N	o Defi
,		MAIN HOSPITAL - BLDG 01			107		NO	Aidh	Furniture	11001		00 12		20				103	163 14	
)		BLD-00469 - MAIN HOSPITAL -	Main Floor	MED-SURGE UNIT	167	JANITOR	No	Arch	Other AME	Wall	150	60 12	2 18 72	20	Yes No	No No	5 CD	Yes	Yes Ye	es Com
)	Refrigerator/Freezer,Med/Counte	BLDG 01	Main Floor	MED-SURGE UNIT	159	DRUGS	No	Med	Other	Floor	567	24 34	60 40	20	No No	No N	o CD	Yes	Yes N	lo Defi
)		HOSPITAL - BLDG 01 BLD-00469 -	Main Floor	MED-SURGE UNIT	159	DRUGS	No	Hazardous	o Other	Floor	107	24 16	6 24 16	20	No No	No N	0 F	No	No N	o Com
	Hazardous	MAIN HOSPITAL - BLDG 01				Directo								20						
)	Shelf, General, Floor Standing	BLD-00469 - MAIN HOSPITAL -	Main Floor	MED-SURGE UNIT	161	CLEAN UTILITY	No	Arch	Architectural Furniture	Floor	780	78 12	2 72 48	20	No No	No No) CD	Yes	Yes No	o Def
)		BLDG 01	Main Floor	MED-SURGE UNIT	161	CLEAN UTILITY	No	Arch	Architectural Furniture	Floor	480	48 12	2 72 48	20	No No	No Ne	o CD	Yes	Yes N	o Def
)	Shelf, General, Floor Standing	HOSPITAL - BLDG 01 BLD-00469 -	Main Floor	MED-SURGE UNIT	161	CLEAN	No	Arch	Architectural	Floor	240	24 12	2 72 48	20	No. No.	No. N		Ves	Ves N	o Def
,		MAIN HOSPITAL - BLDG 01				UTILITY	NO	Aidi	Furniture	FIOO		24 12	2 72 40	20				Tes	Tes Inc	
)			Main Floor	MED-SURGE UNIT	166	PANTRY	No	Arch	Other	Floor	1120	36 28	3 96 64	20	No No	No No	ס CD	Yes	Yes No	o Def
)		BLDG 01 BLD-00469 - MAIN	Main Floor	MED-SURGE UNIT	161	CLEAN UTILITY	No	Elec	Fixed	Wall	540	36 18	3 36 24	40	No No	No N ^r	o CD	Yes	Yes N	o Def
)		HOSPITAL - BLDG 01	Main Elect	MED-SURGE UNIT	170	SUPPLIES	No	Arch	Other AME	Wall	147	44 12	2 24 88	20 \	Vac No	No. N		Voc	Voc V(es Con
,		MAIN HOSPITAL - BLDG 01			170	SUPPLIES	NO	Aich		vvan		44 12	2 24 00	20	res no			res	ies ie	is Con
)		BLD-00469 - MAIN HOSPITAL -	Main Floor	MED-SURGE UNIT	170	SUPPLIES	No	Arch	Other AME	Wall	147	44 12	2 24 88	20	Yes No	No No) CD	Yes	Yes Ye	es Con
)		BLDG 01 BLD-00469 - MAIN	Main Floor	MED-SURGE UNIT	171	PMC ROOM	No	Arch	Architectural	Floor	1105	102 12	2 78 52	20	No No	No N	o CD	Yes	Yes N	o Def
		HOSPITAL - BLDG 01	Marine Eller en		474			Anala	Furniture	C lassing	010	04 40	70 50	00	NI- NI-			X		
)		BLD-00469 - MAIN HOSPITAL - BLDG 01	Main Floor	MED-SURGE UNIT	171	PMC ROOM	No	Arch	Architectural Furniture	Floor	910	84 12	2 78 52	20	NO NO) CD	Yes	Yes No	o Def
)		BLD-00469 - MAIN HOSPITAL -	Main Floor	MED-SURGE UNIT	171	PMC ROOM	No	Arch	Architectural Furniture	Floor	520	48 12	2 78 52	20	No No	No No	o CD	Yes	Yes N	o Def
)	Locker	BLDG 01 BLD-00469 - MAIN	Main Floor	MED-SURGE UNIT	171	PMC ROOM	No	Arch	Architectural Furniture	Floor	240	24 12	2 72 48	20	No No	No N	o CD	Yes	Yes N	lo Def
<u> </u>		HOSPITAL - BLDG 01 BLD-00469 -	Main Floor	MED-SURGE UNIT	174	SUP	No	Arch	Architectural	Floor	071	24 12	8 78 52	20	No. No.	No. N		Vee	Vee N	o Def
)		MAIN HOSPITAL - BLDG 01			174	30F	NO	Aidi	Furniture	FIOOI		24 13	5 76 52	20				Tes	Tes Inc	
)		BLD-00469 - MAIN HOSPITAL -	Main Floor	MED-SURGE UNIT	182	CLEAN UTILITY	No	Med	Other	Floor	387	24 24	58 39	20	No No	No No) E	No	No No	o Com
)		BLDG 01 BLD-00469 - MAIN	Main Floor	OLD MED-SURGE UNIT	146	JAN	No	Arch	Other AME	Wall	160	48 12	2 24 88	20	Yes No	No N	o CD	Yes	Yes Ye	es Com
)		HOSPITAL - BLDG 01 BLD-00469 -	Main Floor	OLD MED-SURGE UNIT	146	JAN	No	Arch	Other AME	Wall	80	24 12	2 24 88	20	Yes No	No N	o CD	Yes	Yes Yr	es Com
•		MAIN HOSPITAL - BLDG 01						Aidh		vvan		27 12		20						
)	Shelf, General, Wall Mounted	BLD-00469 - MAIN HOSPITAL -	Main Floor	OLD MED-SURGE UNIT	146	JAN	No	Arch	Other AME	Wall	80	24 12	2 24 88	20	Yes No	No No	CD	Yes	Yes Ye	es Com
)		BLDG 01 BLD-00469 - MAIN	Main Floor	OLD MED-SURGE UNIT	143	ANTE ROOM	No	Arch	Other AME	Wall	160	48 12	2 24 88	20	Yes No	No N	o CD	Yes	Yes Ye	es Com
)		HOSPITAL - BLDG 01 BLD-00469 -	Main Floor	OLD MED-SURGE UNIT	143	ANTE ROOM	No	Arch	Other AME	Wall	160	48 12	2 24 70	20 \	Ves No	No. N		Ves	Ves Va	es Con
,		MAIN HOSPITAL - BLDG 01						Aidh		vvan		40 12		20						
)	Shelf, General, Wall Mounted	BLD-00469 - MAIN HOSPITAL -	Main Floor	OLD MED-SURGE UNIT	143	ANTE ROOM	No	Arch	Other AME	Wall	120	36 12	2 24 76	20	Yes No	No No) CD	Yes	Yes Ye	s Con
)		BLDG 01	Main Floor	OLD MED-SURGE UNIT	142	ISOLATION NURSERY	No	Arch	Architectural Furniture	Floor	225	18 18	8 60 40	20	No No	No Ye	s E	No	No N	o Com
)		HOSPITAL - BLDG 01 BLD-00469 -	Main Floor	OLD MED-SURGE UNIT	142	ISOLATION	No	Arch	Architectural	Floor	360	36 12	2 72 48	20	No No	No Ye	s CD	Yes	Yes N	o Def
		MAIN HOSPITAL - BLDG 01				NURSERY			Furniture											
)	Cabinet, Floor Standing, Hazardous	BLD-00469 - MAIN HOSPITAL -	Main Floor	OLD MED-SURGE UNIT	134	HOT LAB	No	Hazardous	o Other	Counter	90	18 18	3 24 52	20	No No	No No	D C	Yes	No No	lo Defi
)		BLDG 01 BLD-00469 - MAIN	Main Floor	OLD MED-SURGE UNIT	131	DELIVERY	No	Elec	Fixed	Suspended - Ceiling	80	12 12	2 48 92	20	No No	No N	D CD	Yes	Yes N	o Def
)		HOSPITAL - BLDG 01	Main Floor	OLD MED-SURGE UNIT	138	DELIVERY	No	Arch	Other	Wall	1219	28 40) 94 81	20	No No	No N	0 CD	Yes	Yes N	o Def
		MAIN HOSPITAL - BLDG 01				CORRIDOR														
)	Sink	BLD-00469 - MAIN HOSPITAL -	Main Floor	OLD MED-SURGE UNIT	138	DELIVERY CORRIDOR	No	Arch	Other	Wall	1219	28 40	94 81	20	No No	No No	> CD	Yes	Yes No	o Def
)		BLDG 01 BLD-00469 - MAIN	Main Floor	OLD MED-SURGE UNIT	137	CLEAN WORK	No	Arch	Architectural Furniture	Floor	400	36 16	60 40	20	No No	No Ne	D E	No	No N	o Com
)		HOSPITAL - BLDG 01 BLD-00469 -	Main Floor	OLD MED-SURGE UNIT	137	CLEAN WORK	No	Arch	Architectural	Floor	1120	72 16	6 84 56	20	No No	No N	0 CD	Yes	Yes N	o Def
		MAIN HOSPITAL - BLDG 01					110		Furniture	. 1001								100		Del
)		BLD-00469 - MAIN HOSPITAL -	Main Floor	OLD MED-SURGE UNIT	137	CLEAN WORK	No	Arch	Architectural Furniture	Floor	747	48 16	6 84 56	20	No No	No No	> CD	Yes	Yes N	o Def
)		BLDG 01 BLD-00469 - MAIN	Main Floor	OLD MED-SURGE UNIT	137	CLEAN WORK	No	Arch	Architectural Furniture	Floor	747	48 16	6 84 56	20	No No	No No	D CD	Yes	Yes N	o Def
)		HOSPITAL - BLDG 01 BLD-00469 -	Main Floor	OLD MED-SURGE UNIT	137	CLEAN WORK	No	Arch	Other AME	Wall	80	24 12	2 24 40	20	Yes No	No N	0 00	Yes	Yes V.	es Com
		BLD-00469 - MAIN			13/		UNI			vvall	80	_ 4 12	- <u>-</u> + 40	⊥ ∠∪ Ì	1 US 1NO	NO INC	~ UU	168	. us Te	or Corr

cs://C2953019.01-Mendocino Coast NPC4 Survev/C2953019.01 Mendocino Coast NPC

2/6/2023 4:11:36 P

IF THIS DR	AWING IS NOT 30inx42in IT IS A REDU	CED PRINT
٨dv	ventist Health	loast
OWNER:		
DEGENK 428 J Stre Sacramer 916.418.9	Degenkolb OLB ENGINEERS eet, Suite 500 ito, CA 95814 100 PHONE enkolb.com umber:	
Consultan	ts	
Revision	Description	Date
	Description	Date
Enlarged F	-iari	
	/IENDOCINO COAS ⁻ ALTH CARE DISTRI	
	700 RIVER DRIVE FORT BRAGG, CA 95437	
NO Sheet Title		ION
Μ	AIN HOSPITAL - NP UIPMENT INVENTO	
Scale:		
Job Numb ————————————————————————————————————		Author
Design by		Designer
Checked t Date:	by:	Checker
Drawing N		
	A404	
	of She	eets

l	ame				ler		in Critical Care Area? (Y/N)	Category	е	ocation	Ai Project#	Ai Detail#				avity	sent	(Y/N) t Vicinity (Y/N)	Path (Y	ber PIN-68 Required	Calculations Required	ction?	Status (C/D)
	unent ∧	bu		tment	Numbe	Name	s or is	ment C	ting Ty	ting Lo	D/HCA	0/HC	nt (Ibs)	(in)	t (in)	Center of Gr Densitv (ncf)	uy (pci ors Pre	sential Patient	Egress		nic Calo	OK by Inspection?	ment S
- 	Equip	Building	Floor	Depar	Room	Room	Serve	Equip	Moun	Moun	GSHP	IdHSO	Weight	Width (in)				(1) Es (2) In	(3) In	An Co		-	Equip
)	Shelf, General, Wall Mounted	BLD-00469 - MAIN HOSPITAL -	Main Floor	OLD MED-SURGE UNIT	137	CLEAN WORK	No	Arch	Other AME	Wall			80	24 1	2 24	52 20) Yes	No No	No	CD Yes	3 Yes	Yes	Complia
)	Shelf, General, Wall Mounted	BLDG 01 BLD-00469 -	Main Floor	OLD MED-SURGE UNIT	137	CLEAN WORK	No	Arch	Other AME	Wall			80	24 1	2 24	64 2	0 Yes	No No	> No	CD Yes	s Yes	Yes	Complia
		MAIN HOSPITAL - BLDG 01																					·
)	Shelf, General, Wall Mounted	BLD-00469 - MAIN	Main Floor	OLD MED-SURGE UNIT	137	CLEAN WORK	No	Arch	Other AME	Wall			80	24 1	2 24	76 2	0 Yes	No No	No	CD Yes	s Yes	Yes	Complia
		HOSPITAL - BLDG 01																					
)	Refrigerator/Freezer,Med/Counte	BLD-00469 - MAIN HOSPITAL -	Main Floor	OLD MED-SURGE UNIT	141	FORMULA STORAGE	No	Med	Other	Floor			70	15 1	5 27	42 20) No	No No	No	E No) No	No	Complia
)	Sink	BLDG 01 BLD-00469 - MAIN HOSPITAL -	Main Floor	OLD MED-SURGE UNIT	130	MATERNITY STATION	No	Arch	Other	Wall			548	18 2	3 94	81 20	0 No	No No	No	CD Yes	s Yes	No	Deficie
)	Cabinet, Floor Standing	BLDG 01 BLD-00469 - MAIN HOSPITAL -	Main Floor	OLD MED-SURGE UNIT	132	LABOR	No	Arch	Architectural Furniture	Floor			333	30 1	6 60	40 20	0 No	No No	No	E No) No	No	Compli
)	Locker	BLDG 01 BLD-00469 - MAIN HOSPITAL -	Main Floor	OLD MED-SURGE UNIT	150	NURSES DRESSING	No	Arch	Architectural Furniture	Floor			360	36 1	2 72	48 20	0 No	No Nc	No	CD Yes	s Yes	No	Deficie
)	Locker	BLDG 01 BLD-00469 -	Main Floor	OLD MED-SURGE UNIT	150	NURSES	No	Arch	Architectural	Floor			360	36 1	2 72	48 2	0 No	No No) No	CD Yes	s Yes	No	Deficie
		MAIN HOSPITAL - BLDG 01				DRESSING			Furniture														
)	Cabinet, Floor Standing	BLD-00469 - MAIN HOSPITAL -	Main Floor	OLD MED-SURGE UNIT	150	NURSES DRESSING	No	Arch	Architectural Furniture	Floor			280	24 1	2 84	56 20) No	No Nc	No	CD Yes	3 Yes	No	Defici
)	Refrigerator	BLDG 01 BLD-00469 -	Main Floor	SURGERY DEPARTMENT	37	STAFF	Yes	Arch	Other	Floor			540	36 2	4 54	36 2	0 No	Yes No	> No	CD Yes	s Yes	No	Defici
		MAIN HOSPITAL - BLDG 01				LOUNGE	-						-										
)	Shelf, General, Wall Mounted	BLD-00469 - MAIN HOSPITAL -	Main Floor	SURGERY DEPARTMENT	37	STAFF LOUNGE	Yes	Arch	Other AME	Wall			120	36 1	2 24	64 20	0 Yes	Yes No	No	CD Yes	s Yes	Yes	Comp
)	Cabinet, Floor Standing	BLDG 01 BLD-00469 - MAIN HOSPITAL - BLDC 01	Main Floor	SURGERY DEPARTMENT	37	STAFF LOUNGE	Yes	Arch	Architectural Furniture	Floor			630	36 1	8 84	56 20	D No	Yes No	No	CD Yes	3 Yes	No	Defic
)	Cabinet, Floor Standing	BLDG 01 BLD-00469 - MAIN	Main Floor	SURGERY DEPARTMENT	37	STAFF LOUNGE	Yes	Arch	Architectural Furniture	Floor			630	36 1	8 84	56 2	0 No	Yes No	No	CD Yes	s Yes	No	Defic
		HOSPITAL - BLDG 01																					
)	Locker	BLD-00469 - MAIN HOSPITAL -	Main Floor	SURGERY DEPARTMENT	37	STAFF LOUNGE	Yes	Arch	Architectural Furniture	Floor			720	72 1	2 72	48 20) No	Yes No	No	CD Yes	s Yes	No	Defic
)	Locker	BLD-00469 -	Main Floor	SURGERY DEPARTMENT	37B	SHOWER	Yes	Arch	Architectural	Floor			300	30 1	2 72	48 2	0 No	Yes No	> No	CD Yes	s Yes	No	Defic
		MAIN HOSPITAL - BLDG 01							Furniture														
)	Cabinet, Floor Standing	BLD-00469 - MAIN	Main Floor	SURGERY DEPARTMENT	236	OR NO. 1	Yes	Arch	Architectural Furniture	Floor			405	27 1	6 81	54 2	0 No	Yes Ye	3 No	CD Yes	s Yes	No	Defic
	Panal Elac/Mark	HOSPITAL - BLDG 01			0005	SUB-STERILE	Ver			Wall			40	10	40	<u> </u>		Vec		E N		Nia	0-
)	Panel, Elec/Mech	BLD-00469 - MAIN HOSPITAL -	Main Floor	SURGERY DEPARTMENT	236B	SUB-STERILE	Yes	Elec	Fixed	vvali			10	12 4	18	60 20	JNO	Yes No	NO	E No	NO	NO	Comp
)	Sterilizer, Floor Standing	BLDG 01 BLD-00469 -	Main Floor	SURGERY DEPARTMENT	236B	SUB-STERILE	Yes	Med	Fixed	Floor			1619	45 3	7 84	56 2	0 No	Yes No) No	CD Yes	s Yes	No	Defic
		MAIN HOSPITAL - BLDG 01																					
)	Shelf, General, Wall Mounted	BLD-00469 - MAIN HOSPITAL -	Main Floor	SURGERY DEPARTMENT	236A	SUB-STERILE	Yes	Arch	Other AME	Wall			80	24 1	2 24	64 20) Yes	Yes No	No	CD Yes	s Yes	Yes	Comp
)	Shelf, General, Wall Mounted	BLDG 01 BLD-00469 -	Main Floor	SURGERY DEPARTMENT	236A	SUB-STERILE	Yes	Arch	Other AME	Wall			80	24 1	2 24	64 2	0 Yes	Yes No) No	CD Yes	s Yes	Yes	Comp
		MAIN HOSPITAL - BLDG 01																					
)		BLD-00469 - MAIN	Main Floor	SURGERY DEPARTMENT	238	OR NO. 2	Yes	Arch	Architectural Furniture	Floor			693	48 1	6 78	52 20	0 No	Yes Ye	s No	CD Yes	s Yes	No	Defic
		HOSPITAL - BLDG 01							0.1 115											07 V			
)	Shelf, General, Wall Mounted	BLD-00469 - MAIN HOSPITAL -	Main Floor	SURGERY DEPARTMENT	234	SURGICAL CORRIDOR	Yes	Arch	Other AME	Wall			200	60 1	2 24	64 20) Yes	Yes No	No	CD Yes	3 Yes	Yes	Comp
)	Shelf, General, Wall Mounted	BLDG 01 BLD-00469 -	Main Floor	SURGERY DEPARTMENT	234	SURGICAL	Yes	Arch	Other AME	Wall			200	60 1	2 24	64 2	0 Yes	Yes No) No	CD Yes	s Yes	Yes	Comp
		MAIN HOSPITAL - BLDG 01				CORRIDOR																	
)	Sink	BLD-00469 - MAIN HOSPITAL -	Main Floor	SURGERY DEPARTMENT	234	SURGICAL CORRIDOR	Yes	Arch	Other	Wall			300	30 2	4 36	60 20) No	Yes Nc	No	CD Yes	3 Yes	No	Defic
)	Sink	BLDG 01 BLD-00469 -	Main Floor	SURGERY DEPARTMENT	234	SURGICAL	Yes	Arch	Other	Wall			300	30 2	4 36	60 2	0 No	Yes No	> No	CD Yes	s Yes	No	Defic
		MAIN HOSPITAL - BLDG 01				CORRIDOR							-										
)	Sink	BLD-00469 - MAIN	Main Floor	SURGERY DEPARTMENT	234	SURGICAL CORRIDOR	Yes	Arch	Other	Wall			300	30 2	4 36	60 2	0 No	Yes No	No	CD Yes	s Yes	No	Defic
	Cint	HOSPITAL - BLDG 01	NA 1										0.05	00						0.5			-
)	Sink	BLD-00469 - MAIN HOSPITAL -	⊮ain Floor	SURGERY DEPARTMENT	234	SURGICAL CORRIDOR	Yes	Arch	Other	Wall			300	30 2	4 36	ъ0 2(J No	res No	No	CD Yes	3 Yes	NO	Defic
)	Wire Shelf, Mobile	BLDG 01 BLD-00469 -	Main Floor	SURGERY DEPARTMENT	234	SURGICAL	Yes	Arch	Architectural	Floor			550	60 1	2 66	44 2	0 No	Yes No) Yes	E No	> No	No	Comp
		MAIN HOSPITAL - BLDG 01				CORRIDOR			Furniture														
)	Shelf, General, Wall Mounted	BLD-00469 - MAIN	Main Floor	SURGERY DEPARTMENT	253	JAN	Yes	Arch	Other AME	Wall			220	66 1	2 24	76 20	0 Yes	Yes No	No	CD Yes	s Yes	Yes	Comp
)	Shelf, General, Wall Mounted	HOSPITAL - BLDG 01 BLD-00469 -	Main Floor	SURGERY DEPARTMENT	253	JAN	Yes	Arch	Other AME	Wall			120	36 4	2 24	64 0		Yes N.		CD Yes	S Voc	Yes	Com
		MAIN HOSPITAL -			200		י שט י			vvali			120			J-7 20		. 55 110			105		Jone
)	Shelf, General, Wall Mounted	BLDG 01 BLD-00469 - MAIN	Main Floor	SURGERY DEPARTMENT	253	JAN	Yes	Arch	Other AME	Wall			80	24 1	2 24	76 2	0 Yes	Yes No	No	CD Yes	s Yes	Yes	Com
		HOSPITAL - BLDG 01																					
)	Cabinet, Floor Standing	BLD-00469 - MAIN HOSPITAL -	Main Floor	SURGERY DEPARTMENT	254	CLEAN WORK	Yes	Arch	Architectural Furniture	Floor			747	48 1	6 84	56 20) No	Yes No	No	CD Yes	3 Yes	No	Defic
)	Cabinet, Floor Standing	BLDG 01 BLD-00469 -	Main Floor	SURGERY DEPARTMENT	254	CLEAN WORK	Yes	Arch	Architectural	Floor			747	48 1	6 84	56 2	0 No	Yes No	> No	CD Yes	s Yes	No	Defic
		MAIN HOSPITAL - BLDG 01					-		Furniture				-										2110
)	Cabinet, Floor Standing	BLD-00469 - MAIN	Main Floor	SURGERY DEPARTMENT	254	CLEAN WORK	Yes	Arch	Architectural Furniture	Floor			747	48 1	6 84	56 2	0 No	Yes No	No	CD Yes	s Yes	No	Defic
		HOSPITAL - BLDG 01					_									_							
)	Cabinet, Floor Standing	BLD-00469 - MAIN HOSPITAL -	Main Floor	SURGERY DEPARTMENT	254	CLEAN WORK	Yes	Arch	Architectural Furniture	Floor			747	48 1	6 84	56 20) No	Yes No	No	CD Yes	3 Yes	No	Defic
)	Cabinet, Floor Standing	BLDG 01 BLD-00469 -	Main Floor	SURGERY DEPARTMENT	254	CLEAN WORK	Yes	Arch	Architectural	Floor			747	48 1	6 84	56 2	0 No	Yes No	No	CD Yes	s Yes	No	Defic
		MAIN HOSPITAL -							Furniture														

ocs://C2953019.01-Mendocino Coast NPC4 Survev/C2953019.01 Mendocino Coast N

IF THIS DRA	WING IS NOT 30inx42in IT IS A REDU	ICED PRINT
Adv	entist Health	Coast
OWNER:		
DEGENKO 428 J Stree	kolb.com	
Consultants		
Revision		
No	Description	Date
Enlarged Pl	an	
	IENDOCINO COAS ALTH CARE DISTR	
	700 RIVER DRIVE FORT BRAGG, CA 95437	
NOT Sheet Title:	FOR CONSTRUC	ΓΙΟΝ
	AIN HOSPITAL - NF JIPMENT INVENTO	
Scale:	-	,,,,,,,,,,
Job Numbe Drawn by:		Author
Design by: Checked by		Designer
Date:		
Drawing Nu	^{mber:}	
	of Sh	eets

							(N/X)													
Equipment ID	Equipment Name	Building		Department	Room Number	Room Name	Serves or is in Critical Care Area?	Equipment Category	Mounting Type	Mounting Location	OSHPD/HCAi Project# OSHPD/HCAi Detail#	Weight (Ibs)	Width (Depth	Height (in) Center of Gravity	Bensity (pcf)	(1)	(3) In Egress Path (Y/	Condition per PIN-68 Anchorage Required	Seismic Calculations Required	Equipment Status (C/D)
ID Cabin	net, Floor Standing	BLD-00469 - MAIN HOSPITAL - BLDG 01	Main Floor SURGERY DEPAR		254	CLEAN WORK	Yes	Arch	Architectural Furniture	Floor		747	48 16	34 56	20 No	o Yes No		JD Yes	Yes No	Deficient
ID Cabin	net, Floor Standing	BLD-00469 - MAIN HOSPITAL - BLDG 01	Main Floor SURGERY DEPAR	RTMENT	255	RECOVERY	Yes	Arch	Architectural Furniture	Floor		747	48 16	34 56	20 No	Yes No	o No (CD Yes Y	Yes No	Deficient
ID Refrig Pharn	gerator/Freezer, Single Doo n/Med/Lab		Main Floor SURGERY DEPAR	RTMENT	255	RECOVERY	Yes	Med	Other	Floor		781	30 30	75 50	20 No	Yes No	o No (CD Yes '	Yes No	Deficient
	gerator/Freezer, Single partment Medical	BLD-00469 - MAIN HOSPITAL - BLDG 01	Main Floor SURGERY DEPAR	RTMENT	255	RECOVERY	Yes	Med	Other	Floor		500	30 24	60 40	20 No	o Yes No	D NO (CD Yes `	Yes No	Deficient
	net, Floor Standing, rdous	BLD-00469 - MAIN HOSPITAL - BLDG 01	Main Floor SURGERY DEPAR	RTMENT	255	RECOVERY	Yes	Hazardous	Other	Floor		90	18 18 2	24 16	20 No	o Yes No	o No	E No	No No	Compliant
ID Books	shelf, Wall	BLD-00469 - MAIN HOSPITAL - BLDG 01	Main Floor SURGERY DEPAR	RTMENT	233	SUPERVISORS STATION	Yes	Arch	Other	Wall		240	72 12 3	24 82	20 Ye	s Yes No	No (CD Yes `	Yes No	Deficient
ID Locke	er	BLD-00469 - MAIN HOSPITAL - BLDG 01	Main Floor SURGERY DEPAR	RTMENT	232	NURSES DRESSING	Yes	Arch	Architectural Furniture	Floor		480	48 12	72 48	20 No	o Yes No) Yes (CD Yes `	Yes No	Deficient
ID Locke	er	BLD-00469 - MAIN HOSPITAL - BLDG 01	Main Floor SURGERY DEPAR	RTMENT	232	NURSES DRESSING	Yes	Arch	Architectural Furniture	Floor		600	60 12	72 48	20 No	o Yes No) Yes (CD Yes '	Yes No	Deficient
ID Locke	er	BLD-00469 - MAIN HOSPITAL - BLDG 01	Main Floor SURGERY DEPAR	RTMENT	232	NURSES DRESSING	Yes	Arch	Architectural Furniture	Floor		300	30 12	72 48	20 No	o Yes No	o No (CD Yes '	Yes No	Deficient
ID Locke	er	BLD-00469 - MAIN HOSPITAL - BLDG 01	Main Floor SURGERY DEPAR	RTMENT	232A	TOILET	Yes	Arch	Architectural Furniture	Floor		300	36 12	60 40	20 No	o Yes No	o No	E No	No No	Compliant
ID Blank	et Warmer, Full Size	BLD-00469 - MAIN HOSPITAL - BLDG 01	Main Floor SURGERY DEPAR	RTMENT	203	EXAM	No	Med	Other	Floor		833	32 30	75 50	20 No	o No No	o No (CD Yes `	Yes No	Deficient
ID Metro	Shelf	BLD-00469 - MAIN HOSPITAL - BLDG 01	Main Floor SURGERY DEPAR	RTMENT	203	EXAM	No	Arch	Architectural Furniture	Floor		1170	72 18	78 52	20 No	o No No	o No (CD Yes Y	Yes No	Deficient
ID Metro	Shelf	BLD-00469 - MAIN HOSPITAL - BLDG 01	Main Floor SURGERY DEPAR	RTMENT	203	EXAM	No	Arch	Architectural Furniture	Floor		780	48 18	78 52	20 No	o No No	o No (CD Yes '	Yes No	Deficient
	gerator/Freezer, Single partment Medical	BLD-00469 - MAIN HOSPITAL - BLDG 01	Main Floor SURGERY DEPAR	RTMENT	202	OP RECOVERY	No	Med	Other	Wall		133	20 24 2	24 64	20 No	o No No	o No	D Yes	No No	Deficient

trdeck Doce-//C2053019.01-Mendocino Coset NDC/LSUrvev/C2053010.01. Mendocino Coset ND

Adver	ntis			no Co
OWNER:				
DEGENKOLB E 428 J Street, Su Sacramento, CA 916.418.9100 P www.degenkolb	NGINEI iite 500 A 95814 HONE		colb	
DE Job Number				
Consultants				
Revision				
No		Descripti	on	
Enlarged Plan				
Enlarged Fian				
Project				
MEN HEAL				DAST STRIC
		0 RIVER BRAGG	DRIVE , CA 9543	7
NOT F	OR	CON	ISTR	UCTI
				- NPC NTOF
Scale:				
Job Number:				
Drawn by:				
Design by:				De
Checked by: Date:				С
Date: Drawing Numbe	r:			
	A	4	06	
			of	Sheet

	Eduipment Nall	BLD-00470 -	boo U Main Floor	ADMINIST	TRATION	Department		Room Number 38B		Room Name	Serves or is in Critical Care Area	Equipment Category	Architectural	Mounting Location	OSHPD/HCAi Project#	OSHPD/HCAi Detail#	Meight (Ips)	(ii) Midth (in)	The contract of the contract o	88 Center of Gravity	0 Density (pcf) Anchors Present	$\frac{2}{2}$ (1) Essential (Y/N)	 Z (2) In Patient Vicinity (Y/N) Z (3) In Egress Path (Y/N) 	Condition pe	Seismic Calculations Required	OK by Inspection?	Delici Equipment Status (C/D)
)	Shelf, General, Wall Mounted	CENTRAL PLANT - BLDG 02 BLD-00470 -	Main Floor	ADMINIST	TRATION			40A		VEST	No	Arch	Furniture Other AME	Wall			160	48	12 24	88	20 Yes	s No	No No	CD	Yes Yes	Yes	Comp
		CENTRAL PLANT - BLDG 02																									
)	Shelf, General, Wall Mounted	BLD-00470 - CENTRAL PLANT - BLDG 02	Main Floor	ADMINIST	TRATION			40A		VEST	No	Arch	Other AME	Wall			160	48	12 24	76	20 Yes	5 NO	No No	CD	Yes Yes	Yes	Comp
)	Bookshelf, Floor Standing	BLD-00470 - CENTRAL PLANT - BLDG 02	Main Floor	ADMINIST	TRATION			39	MA	NAGER	No	Arch	Architectural Furniture	Floor			560	48	12 84	56	20 No	No	No No	CD Y	Yes Yes	No	Defi
)	Electrical Switchboard	BLD-00470 - CENTRAL PLANT - BLDG 02	Main Floor	ELECTRIC SPACE	CAL / CON	MUNICA	ATION	M4	ELE	CTRICAL	No	Elec	Fixed	Floor			1800	48	18 90	60	40 No	No	No No	CD 1	Yes Yes	No	Defi
)	Electrical Switchboard	BLD-00470 - CENTRAL PLANT - BLDG	Main Floor	ELECTRIC SPACE	CAL / CON	MUNICA	TION	M4	ELE	CTRICAL	No	Elec	Fixed	Floor			1800	36	24 90	60	40 No	No	No No	CD	Yes Yes	No	Defi
)	Electrical Switchboard	02 BLD-00470 - CENTRAL PLANT - BLDG	Main Floor	ELECTRIC SPACE	CAL / CON	MUNICA	ATION	M4	ELE	CTRICAL	No	Elec	Fixed	Floor			3600	36	48 90	60	40 No	No	No No	CD	Yes Yes	No	Defi
)	Electrical Switchboard	02 BLD-00470 - CENTRAL	Main Floor	ELECTRIC SPACE	CAL / CON	MUNICA	TION	M4	ELE	CTRICAL	No	Elec	Fixed	Floor			7200	72	48 90	60	40 No	No	No No	CD	Yes Yes	No	Defi
)	Electrical Switchboard	PLANT - BLDG 02 BLD-00470 - CENTRAL	Main Floor		CAL / CON	MUNICA	TION	M4	ELE	CTRICAL	No	Elec	Fixed	Floor			1350	36	18 90	60	40 No	No	No No	CD	Yes Yes	No	Defi
)	Transformer	PLANT - BLDG 02 BLD-00470 - CENTRAL	Main Floor		CAL / COM	MUNICA	TION	M4	ELE	CTRICAL	No	Elec	Fixed	Floor			188	15	15 36	24	40 No	No	No No	D	Yes No	No	Def
1	Panel, Elec/Mech	PLANT - BLDG 02 BLD-00470 -	Main Floor	ELECTRI	CAL / CON	MUNICA	ATION	M4	ELE	CTRICAL	No	Elec	Fixed	Wall			90	36	6 36	36	20 No	No	No No	CD	Yes Yes	Yes	Com
	Panel, Elec/Mech	CENTRAL PLANT - BLDG 02 BLD-00470 -	Main Floor	SPACE	CAL / COM			M4	FIF	CTRICAL	No	Elec	Fixed	Wall			90	18	12 36	72	20 No	No	No No	CD	Yes Yes	Yes	Corr
		CENTRAL PLANT - BLDG 02		SPACE																							
	Shelf, General, Wall Mounted	BLD-00470 - CENTRAL PLANT - BLDG 02	Main Floor					M8	0	NAGER'S DFFICE	No	Arch	Other AME	Wall									No No				Con
	Shelf, General, Wall Mounted	BLD-00470 - CENTRAL PLANT - BLDG 02	Main Floor	MECHANI	ICAL SUPI	PORT SF	PACE	M8		NAGER'S DFFICE	No	Arch	Other AME	Wall			120	24	12 36	72	20 Yes	s No	No No	CD	Yes Yes	Yes	Con
	Shelf, General, Wall Mounted		Main Floor	MECHANI	ICAL SUP	PORT SF	PACE	M8		NAGER'S DFFICE	No	Arch	Other AME	Wall			120	24	12 36	72	20 Yes	8 No	No No	CD	Yes Yes	Yes	Con
	Cabinet, Floor Standing	02 BLD-00470 - CENTRAL PLANT - BLDG	Main Floor	MECHANI	ICAL SUP	PORT SF	PACE	M6.1	ST	ORAGE	No	Arch	Architectural Furniture	Floor			433	30	16 78	52	20 No	No	No Yes	CD	Yes Yes	No	Def
	Cabinet, Floor Standing	02 BLD-00470 - CENTRAL PLANT - BLDG	Main Floor	MECHANI	ICAL SUP	PORT SF	PACE	M6.1	ST	ORAGE	No	Arch	Architectural Furniture	Floor			462	32	16 78	52	20 No	No	No Yes	CD	Yes Yes	No	Def
	Cabinet, Floor Standing	02 BLD-00470 - CENTRAL	Main Floor	MECHANI	ICAL SUP	PORT SF	PACE	M6.1	ST	ORAGE	No	Arch	Architectural Furniture	Floor			462	32	16 78	52	20 No	No	No Yes	CD	Yes Yes	No	Det
	Cabinet, Floor Standing	CENTRAL	Main Floor	MECHANI	ICAL SUP	PORT SF	PACE	M6.1	ST	ORAGE	No	Arch	Architectural Furniture	Floor			462	32	16 78	52	20 No	No	No No	CD	Yes Yes	No	Def
	Cabinet, Floor Standing	PLANT - BLDG 02	Main Floor	MECHANI	ICAL SUP	PORT SF	PACE	M6.1	ST	ORAGE	No	Arch	Architectural	Floor			462	32	16 78	52	20 No	No	No No	CD	Yes Yes	No	Def
	Cabinet, Floor Standing	PLANT - BLDG 02 BLD-00470 -	Main Floor	MECHANI	ICAL SUP	PORT SF	PACE	M6.1	ST	ORAGE	No	Arch	Architectural	Floor			462	32	16 78	52	20 No	No	No No	CD	Yes Yes	No	Def
	Cabinet, Floor Standing	CENTRAL PLANT - BLDG 02 BLD-00470 -	Main Floor	MECHAN	ICAL SUP	PORT SF	PACE	M6.1	ST	ORAGE	No	Arch	Furniture Architectural	Floor			433	30	16 78	52	20 No	No	No No	CD	Yes Yes	No	Def
	Cabinet, Wall	CENTRAL PLANT - BLDG 02	Main Floor					M6		NTENANC	No	Arch	Other	Wall									No No				Def
		CENTRAL PLANT - BLDG 02							E	SHOP																	
	Cabinet, Wall	BLD-00470 - CENTRAL PLANT - BLDG 02	Main Floor	MECHAN	ICAL SUP	PORT SF	ACE	M6		NTENANC SHOP	No	Arch	Other	Wall			240	48	12 36	84	20 Yes	s No	No No	CD	Yes Yes	No	Def
	Cabinet, Wall	BLD-00470 - CENTRAL PLANT - BLDG 02	Main Floor	MECHANI	ICAL SUP	PORT SF	PACE	M6		NTENANC SHOP	No	Arch	Other	Wall			240	48	12 36	84	20 Yes	s No	No Yes	CD '	Yes Yes	No	Def
	Bookshelf, Wall	BLD-00470 - CENTRAL PLANT - BLDG	Main Floor	MECHANI	ICAL SUP	PORT SF	PACE	M6		NTENANC SHOP	No	Arch	Other	Wall			210	36	12 42	76	20 Yes	S No	No No	CD '	Yes Yes	No	Def
	Cabinet, Wall	02 BLD-00470 - CENTRAL PLANT - BLDG	Main Floor	MECHANI	ICAL SUP	PORT SF	PACE	M6		NTENANC SHOP	No	Arch	Other	Wall			420	72	12 42	76	20 Yes	s No	No No	CD	Yes Yes	No	Def
	Chemical Tank, Boiler	02 BLD-00470 - CENTRAL PLANT - BLDG	Main Floor	MECHANI	ICAL SUP	PORT SF	PACE	M5		CHANICAL OOM 2	No	Mech	Fixed	Floor	HS021153-0	C/M3.1	23166	132	54 90	60	62 Yes	s Yes	No No	CD	Yes Yes	No	Con
	Chemical Tank, Boiler	02 BLD-00470 - CENTRAL	Main Floor	MECHANI	ICAL SUP	PORT SF	PACE	M5		CHANICAL OOM 2	No	Mech	Fixed	Floor	HS021153-0	C/M3.1	23166	132	54 90	60	62 Yes	S Yes	No No	CD	Yes Yes	No	Com
	Tank, Expansion	PLANT - BLDG 02 BLD-00470 - CENTRAL	Main Floor	MECHANI	ICAL SUP	PORT SF	PACE	M1		CHANICAL OOM 1	No	Mech	Fixed	Floor			26	12	12 20	13	20 No	No	No No	D	Yes No	No	Def
	Tank	PLANT - BLDG 02 BLD-00470 -	Main Floor	MECHANI	ICAL SUP	PORT SF	PACE	M5	MEC	HANICAL	No	Mech	Fixed	Floor	HS021153-0	C/P3.1	7449	48	114 48	32	62 Yes	S Yes	No No	CD	Yes Yes	No	Com
	Tank, Expansion	CENTRAL PLANT - BLDG 02 BLD-00470 -	Main Floor	MECHAN	ICAL SUP	PORT SF	PACE	M5	MEC	OOM 2	No	Mech	Fixed	Floor	HS021153-0	E/M3.1	466	30	30 57	38	20 No	No	No No	CD	Yes Yes	No	Com
	Tank, Expansion	CENTRAL PLANT - BLDG 02 BLD-00470 -	Main Floor						R	OOM 2	No	Mech	Fixed	Floor	HS021153-0	E/M3.1							No No				Com
		CENTRAL PLANT - BLDG 02							R	OOM 2																	
	Water Pump, Domestic Hot	BLD-00470 - CENTRAL PLANT - BLDG 02	Main Floor	MECHAN	ICAL SUP	PORT SF	ACE	M5		CHANICAL OOM 2	No	Mech	Fixed	Ceiling	HS021153-0	G/P3.1	25	12	18 10	7	20 No	No	No No	CD	Yes Yes	No	Corr
	Water Pump, Domestic Hot	BLD-00470 - CENTRAL PLANT - BLDG 02	Main Floor	MECHANI	ICAL SUP	PORT SF	PACE	M5		CHANICAL OOM 2	No	Mech	Fixed	Ceiling	HS021153-0	G/P3.1	25	12	18 10	7	20 No	No	No No	CD	Yes Yes	No	Com
	Tank	02 BLD-00470 - CENTRAL PLANT - BLDG	Main Floor	MECHANI	ICAL SUP	PORT SF	PACE	M5	MEC	CHANICAL OOM 2	No	Mech	Fixed	Floor	HS021153-0	B/P3.2	3422	30	39 81	54	62 Yes	s No	No No	CD	Yes Yes	No	Com

ocs://C2953019.01-Mendocino Coast NPC4 Survev/C2953019.01 Mendocino Coast NPC

IF THIS D	RAWING IS NOT 30inx42in IT IS A REDU	CED PRINT
Ad	ventist Health	loast
OWNEF	R:	
428 J S Sacram 916.418 www.de	KOLB ENGINEERS treet, Suite 500 ento, CA 95814 9.9100 PHONE genkolb.com Number:	
Consulta	ants	
Revisior No	Description	Date
Enlarge	d Plan	
Project		
Н	MENDOCINO COAS ⁻ EALTH CARE DISTRI	
	700 RIVER DRIVE FORT BRAGG, CA 95437	
NC Sheet T		ION
	ENTRAL PLANT - NF QUIPMENT INVENTO	
Scale: Job Nun	nber:	///////
Drawn b Design l	-	Author Designer
Checkee Date:	d by:	Checker
	Number:	
	A407	
	of She	eets

D Equipment ID	Eduipment Name Tank	CENTRAL	or MECHANICAL SUPF	DORT SPACE	Room Number M2	MECHANICAL ROOM 2	Serves or is in Critical Care Area? (Y/N)	Equipment Category	Mounting Type Eixed	Mounting Location Ceiling	BS021153-0	OSHPD/HCAi Detail# G/M3.2	Meight (Ibs)	Image: Nidth (in) Depth (in)	Heigh	111112113114114114114114114114114114114114114114114114114114114114114114114114114114114114114114114114114114114114114114114114114114114114114114114114114114114114114114114114114114114114114114114114114114114114114114114114114114114114114114114114114114114114114114114114114114114114114114114114114114114114114114114114114114114114114114114114114114114114114114114114114114114114114114114114114114114114114114114114114114114114114114114114114114114114114114114114114114114114114114114114114114114114114114114114<l< th=""><th></th><th>© (1) Essential (Y/N) ☑ (2) In Patient Vicinity (Y/N)</th><th>In Egress</th><th></th><th> a) Anchorage Required b) Seismic Calculations Required b) OK by Inspection? </th><th>Equ</th></l<>		© (1) Essential (Y/N) ☑ (2) In Patient Vicinity (Y/N)	In Egress		 a) Anchorage Required b) Seismic Calculations Required b) OK by Inspection? 	Equ
ID	Water Pump, Heating Hot	PLANT - BLDG 02 BLD-00470 - Main Flor CENTRAL	or MECHANICAL SUPF	PORT SPACE	M5	MECHANICAL ROOM 2	No	Mech	Fixed	Ceiling	HS021153-0	F/M3.1	240	24 48	18	108 20	Yes Y	es No	o No	CD Y	res Yes No	o Compliant
ID	Water Pump, Heating Hot	PLANT - BLDG 02 BLD-00470 - Main Flor	or MECHANICAL SUPF	PORT SPACE	M5	MECHANICAL	No	Mech	Fixed	Ceiling	HS021153-0	F/M3.1	240	24 48	18	108 20	Yes Y	es No	o No	CD Y	es Yes No	o Compliant
ID	Panel, Elec/Mech	CENTRAL PLANT - BLDG 02 BLD-00470 - Main Flor	or MECHANICAL SUPF	PORT SPACE	M5	ROOM 2 MECHANICAL	No	Elec	Fixed	Wall			38	12 6	45	42 20	Yes Y	es No) No	CD Y	es Yes Yes	s Compliant
		CENTRAL PLANT - BLDG 02				ROOM 2																
ID	Panel, Elec/Mech	CENTRAL PLANT - BLDG 02	or MECHANICAL SUPF		M5	MECHANICAL ROOM 2	No	Elec	Fixed	Wall			38								Yes Yes Yes	
ID	Locker	BLD-00470 - Main Flor CENTRAL PLANT - BLDG 02	or MECHANICAL SUPF	PORT SPACE	M5	MECHANICAL ROOM 2	No	Arch	Architectural Furniture	Floor			240	24 12	72	48 20	No N	lo No	o No	CD Y	res Yes No	Deficient
ID	Cabinet, Floor Standing	BLD-00470 - Main Floo CENTRAL PLANT - BLDG 02	or MECHANICAL SUPF	PORT SPACE	M5	MECHANICAL ROOM 2	No	Arch	Architectural Furniture	Floor			693	48 16	78	52 20	No N	lo No	o No	CD Y	res Yes No	Deficient
ID	Transfer Switch, Automatic	BLD-00470 - Main Floo CENTRAL PLANT - BLDG	or MECHANICAL SUPF	PORT SPACE	M1	MECHANICAL ROOM 1	No	Elec	Movable	Floor			1838	42 21	90	60 40	No N	lo No	o No	CD Y	Yes Yes No	Deficient
ID	Transfer Switch, Automatic	02 BLD-00470 - Main Floo CENTRAL PLANT - BLDG	or MECHANICAL SUPF	PORT SPACE	M1	MECHANICAL ROOM 1	No	Elec	Movable	Floor			1575	36 21	90	60 40	No N	lo No	o No	CD Y	es Yes No	Deficient
ID	Transfer Switch, Automatic	02	or MECHANICAL SUPF	PORT SPACE	M1	MECHANICAL ROOM 1	No	Elec	Movable	Floor			1575	36 21	90	60 40	No N	lo No	o No	CD Y	és Yes No	Deficient
ID	Electrical Equipment	02 BLD-00470 - Main Floo CENTRAL	or MECHANICAL SUPF	PORT SPACE	M1	MECHANICAL ROOM 1	No	Elec	Fixed	Floor			15000	96 75	90	60 40	No N	lo No	o No	CD Y	'es Yes No	Deficient
ID	Electrical Equipment	CENTRAL	or MECHANICAL SUPF	PORT SPACE	M1	MECHANICAL ROOM 1	No	Elec	Fixed	Floor			1800	48 18	90	60 40	No N	lo No	o No	CD Y	res Yes No	Deficient
ID	Electrical Equipment	PLANT - BLDG 02 BLD-00470 - Main Flor CENTRAL	or MECHANICAL SUPF	PORT SPACE	M1	MECHANICAL ROOM 1	No	Elec	Fixed	Floor			1350	36 18	90	60 40	No N	lo No	o No	CD Y	res Yes No	Deficient
ID	Electrical Equipment	PLANT - BLDG 02 BLD-00470 - Main Floo	or MECHANICAL SUPF	PORT SPACE	M1	MECHANICAL	No	Elec	Fixed	Floor			900	36 12	90	60 40	No N	lo No	o No	CD Y	res Yes No	Deficient
ID	Electrical Equipment	CENTRAL PLANT - BLDG 02 BLD-00470 - Main Floo	or MECHANICAL SUPF	PORT SPACE	M1	ROOM 1 MECHANICAL	No	Elec	Fixed	Wall			63	15 12	15	46 40	No N	lo No) No	CD Y	es Yes No	Deficient
	Panel, Elec/Mech	CENTRAL PLANT - BLDG 02 BLD-00470 - Main Floo			M1	ROOM 1 MECHANICAL	No	Elec	Fixed	Wall			30	19 6	24	40 20			No		es Yes Ye	s Compliant
		CENTRAL PLANT - BLDG 02				ROOM 1																
ID	Electrical Equipment	BLD-00470 - Main Flor CENTRAL PLANT - BLDG 02	or MECHANICAL SUPF	PORT SPACE	M1	MECHANICAL ROOM 1	No	Elec	Fixed	Floor			600	48 15	36	24 40	No M	lo No	o No	CD Y	res Yes No	Deficient
ID	Air Compressor	BLD-00470 - Main Flor CENTRAL PLANT - BLDG 02	or MECHANICAL SUPF	PORT SPACE	M1	MECHANICAL ROOM 1	No	Mech	Fixed	Floor			273	41 12	48	32 20	Yes N	lo No) No	DY	res No No	o Compliant
ID	Air Compressor		or MECHANICAL SUPF	PORT SPACE	M1	MECHANICAL ROOM 1	No	Mech	Fixed	Floor			273	41 12	48	32 20	Yes N	lo No	o No	D Y	res No No	Compliant
ID	Shelf, General, Wall Mounted	CENTRAL PLANT - BLDG	or MECHANICAL SUPF	PORT SPACE	M1	MECHANICAL ROOM 1	No	Arch	Other AME	Wall			40	12 12	24	64 20	Yes N	lo No	o No	CD Y	és Yes Yes	s Compliant
ID	Panel, Elec/Mech	02 BLD-00470 - Main Floo CENTRAL PLANT - BLDG	or MECHANICAL SUPF	PORT SPACE	M1	MECHANICAL ROOM 1	No	Elec	Fixed	Wall			30	18 6	24	40 20	No N	lo No	o No	CD Y	es Yes Yes	s Compliant
ID	Generator	02	or MECHANICAL SUPF	PORT SPACE	M2	GENERATOR ROOM	No	Mech	Fixed	Floor			3500	84 30	60	40 40	No N	lo No	o No	CD Y	res Yes No	Deficient
ID	Tank	02 BLD-00470 - Main Floo CENTRAL	or MECHANICAL SUPF	PORT SPACE	M2	GENERATOR ROOM	No	Mech	Fixed	Floor			2145	30 30	66	44 62	No N	lo No	o No	CD Y	res Yes No	Deficient
ID	Panel, Elec/Mech	CENTRAL	or MECHANICAL SUPF	PORT SPACE	M2	GENERATOR ROOM	No	Elec	Fixed	Wall			135	36 9	36	108 20	No N	lo No	o No	CD Y	es Yes Yes	s Compliant
ID	Panel, Elec/Mech	PLANT - BLDG 02	or MECHANICAL SUPF	PORT SPACE	M2	GENERATOR ROOM	No	Elec	Fixed	Wall			135	36 9	36	108 20	No N	lo No	o No	CD Y	es Yes Yes	s Compliant
ID	Panel, Elec/Mech	PLANT - BLDG 02 BLD-00470 - Main Floo	or MECHANICAL SUPF	PORT SPACE	M2	GENERATOR	No	Elec	Fixed	Wall			45	27 9	16	59 20	Yes N	lo No	o No	CD Y	es Yes Yes	s Compliant
ID	Generator, Filter		or MECHANICAL SUPF	PORT SPACE	M2	ROOM GENERATOR	No	Mech	Fixed	Floor			270	72 18	18	96 20	Yes N	lo No	o No	D Y	res No No	D Compliant
		CENTRAL PLANT - BLDG 02				ROOM	-															

odesk Docs://C2953019.01-Mendocino Coast NPC4 Survev/C2953019.01 Mendocino Coast NPC 32

12/6/2023 4:11:41 P

IF THIS D	DRAWING IS NOT 30inx42in IT IS A REDU	CED PRINT
Ad	Ventist Health	loast
OWNEF	<u>.</u>	
428 J S Sacram 916.418 www.de	A Degenkolb KOLB ENGINEERS treet, Suite 500 ento, CA 95814 9.9100 PHONE agenkolb.com Number:	
Revisior	ı	
No	Description	Date
Enlarge	d Plan	
Project		Ŧ
H	MENDOCINO COAS	
	700 RIVER DRIVE FORT BRAGG, CA 95437	
	T FOR CONSTRUCT	ION
	CENTRAL PLANT - NE QUIPMENT INVENTC	
Scale:		
Job Nur Drawn b		Author
Drawn b Design	-	Designer
Checkee Date:	d by:	Checker
Drawing	Number:	
	A408	
	of She	eets

Equipment ID	Equipment Name	Building	Floor		Department Room Number	Room Name	Serves or is in Critical Care Area? (Y/N)	Equipment Category	Mounting Type	Mounting Location	OSHPD/HCAi Project#	OSHPD/HCAi Detail#	Weight (Ibs)	Width (in)	Depth (in) Height (in)	Center of Gravity	Density (pcf)		(2) In Patient Vicinity (Y/N)	(3) In Egress Path (Y/N) Condition per PIN-68	je Re	Seismic Calculations Required OK by Inspection?	Equipment Status (C/D)
ID	Bookshelf, Floor Standing	BLD-02787 - RESPIRATORY NEUROPHYSI OLOGY LAB - BLDG 03		CARDIOLOGY	CA5	EEG ADMIN	No	Arch	Architectural Furniture	Floor		-	360	36						Yes CI) Yes	Yes No	
ID	Bookshelf, Floor Standing	BLD-02787 - RESPIRATORY NEUROPHYSI OLOGY LAB - BLDG 03	Main Floor	CARDIOLOGY	CA9	FILES	No	Arch	Architectural Furniture	Floor			360	36	12 72	2 48	20 N	o No	No	No CI) Yes	Yes No	Deficient
ID	Bookshelf, Floor Standing	BLD-02787 - RESPIRATORY NEUROPHYSI OLOGY LAB - BLDG 03	Main Floor	CARDIOLOGY	CA9	FILES	No	Arch	Architectural Furniture	Floor			804	60	16 72	2 48	20 N	o No	No	No CI) Yes	Yes No	Deficient
ID	Bookshelf, Floor Standing	BLD-02787 - RESPIRATORY NEUROPHYSI OLOGY LAB - BLDG 03	Main Floor	CARDIOLOGY	CA9	FILES	No	Arch	Architectural Furniture	Floor			804	60	16 72	2 48	20 N	o No	No	No CI) Yes	Yes No	Deficient
ID	Shelf, General, Wall Mounted	BLD-02787 - RESPIRATORY NEUROPHYSI OLOGY LAB - BLDG 03	Main Floor	CARDIOLOGY	CA2	EKG STRESS TEST	No	Arch	Other AME	Wall			240	72	12 24	40	20 Ye	es No	Yes	Yes CI) Yes	Yes Yes	s Compliant
ID	Bookshelf, Floor Standing	BLD-02787 - RESPIRATORY NEUROPHYSI OLOGY LAB - BLDG 03	Main Floor	CARDIOLOGY	CA15	CARDIOLOGY WORKROOM	No	Arch	Architectural Furniture	Floor			573	48	12 86	57	20 N	o No	No	Yes CI) Yes	Yes No	Deficient
ID	Shelf, General, Floor Standing	BLD-02787 - RESPIRATORY NEUROPHYSI OLOGY LAB - BLDG 03		CARDIOLOGY	CA13	R/T STORAGE	No	Arch	Architectural Furniture	Floor			845	78	12 78	3 52	20 N	o No	No	No CI) Yes	Yes No	Deficient
ID	Shelf, General, Floor Standing	BLD-02787 - RESPIRATORY NEUROPHYSI OLOGY LAB - BLDG 03		CARDIOLOGY	CA13	R/T STORAGE	No	Arch	Architectural Furniture	Floor			560	48	12 84	56	20 N	o No	No	No CI) Yes	Yes No	Deficient
ID	Shelf, General, Wall Mounted	BLD-02787 - RESPIRATORY NEUROPHYSI OLOGY LAB - BLDG 03		CARDIOLOGY	CA10	CARDIOLOGIS T OFFICE	No	Arch	Other AME	Wall			240	72	12 24	76	20 Ye	es No	No	No CI) Yes	Yes Yes	s Compliant

IF THIS D	RAWING IS NOT 30inx42in IT IS A REDU	CED PRINT
Ad	ventist Health	loast
OWNER	R:	
	Degenkolb	
428 J S	KOLB ENGINEERS treet, Suite 500 ento, CA 95814	
www.de	9.9100 PHONE egenkolb.com Number:	
Consulta	ants	
Revisior	1	
No	Description	Date
Enlarge	d Plan	I
Lindigo		
Project		
Н	MENDOCINO COAS EALTH CARE DISTRI	
	700 RIVER DRIVE	
	FORT BRAGG, CA 95437	
	T FOR CONSTRUCT	ION
Sheet T	RESPIRATORY	
NE	EUROPHYSIOLOGY I - NPC EQUIPMENT	
	INVENTORY	
Scale: Job Nun	nber:	///////
Drawn b	-	Author
Design I		Designer Checker
Date: Drawing	Number:	
	A409	
	of She	eets
<u> </u>		

Appendix E Reference Documents

Appendix E: Reference Documents

Electronic files of the documents listed below are included in the attached files located within the 10301_Mendocino Coast Health Care District.zip folder:

- OSHPD/HCAI Permitted Project Drawings
 - Some drawings have been annotated to flag information that is pertinent to the NPC evaluation (for reference only).
 - See the summary table on the following pages.

OSHPD/HCAI Permitted Projects

No.	BUILDING	FLOOR	OSHPD PROJECT #	PROJECT NAME	PROJECT STATUS	CODE YEAR	NPC SCOPE	Drawing File Name
1	Main Hopsital	Main Floor	HS090745-23	Pharmacy Remodel	Closed	2007 CBC	This project was for renovation of the existing pharmacy department in the main hospital building.	10301_HS090745-23_Pharmacy
								Remodel.pdf
2	Main Hansital	Main Floor	SS000111-23	Surgery Light Replacement	Closed	1998 CBC	The project enclosed is for the replacement of the surgical light in the surgery rooms.	10301_SS000111-23_Surgery Light
2	Main Hopsital	Iviain Floor	55000111-23					Replacement.pdf
2			110000044	X-Ray Film Storage	Closed	1995 CBC	This project is for the construction of the X-Ray file storage building. It includes some remodel work in the main hospital	10301_HS982041_X-Ray Film
3	Main Hopsital	Main Floor	HS982041				building to nuclear medicine space.	Storage.pdf
				Central Plant Renovation	Closed	1998 CBC	The project enclosed is for the structural upgrade of the central plant building. As part of this project the space was	
4	Central Plant	Main Floor	HS021153-23				remodeled with multiple pieces of equipment were replaced. Including new piping and electrical lines to support the new	10301_HS021153-23_Central Plant
							equipment.	Renovation.pdf
	Respiratory	Main Floor,		Respiratory Therapy Laboratory Modular Building	Closed	1979 UBC	This project is for the original construction of the Respiratory Neurophysiology Lab building. This project was done under	
5	Neurophysiology	1	H1196				OSA jurisdiction.	10301_H1196_Respiratory Therapy
	Lab	Roof						Laboratory Modular Building.pdf

Appendix F Clarification of Item to be (or not to be) Surveyed/Cataloged



No	Nonstructural Evaluation Report – Appendix F App F1 of		
V4		· · · ·	
Fac	ility:		
App	endix F Table of Contents		
F.1	General Notes and Assumpt	ions	2
F.2	F.2 Degenkolb NPC Flowchart		

Γ.Ζ		,
F.3	Example Equipment	5



V4

Facility:

Nonstructural Evaluation Report – Appendix F

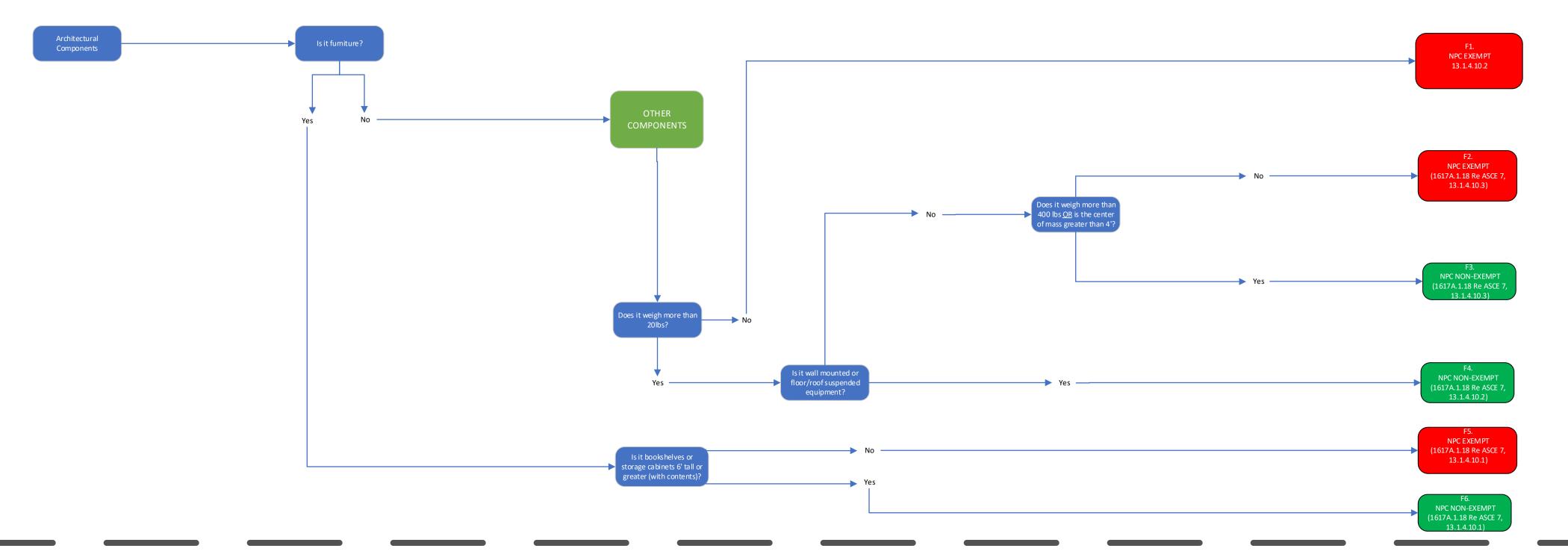
F.1 General Notes and Assumptions

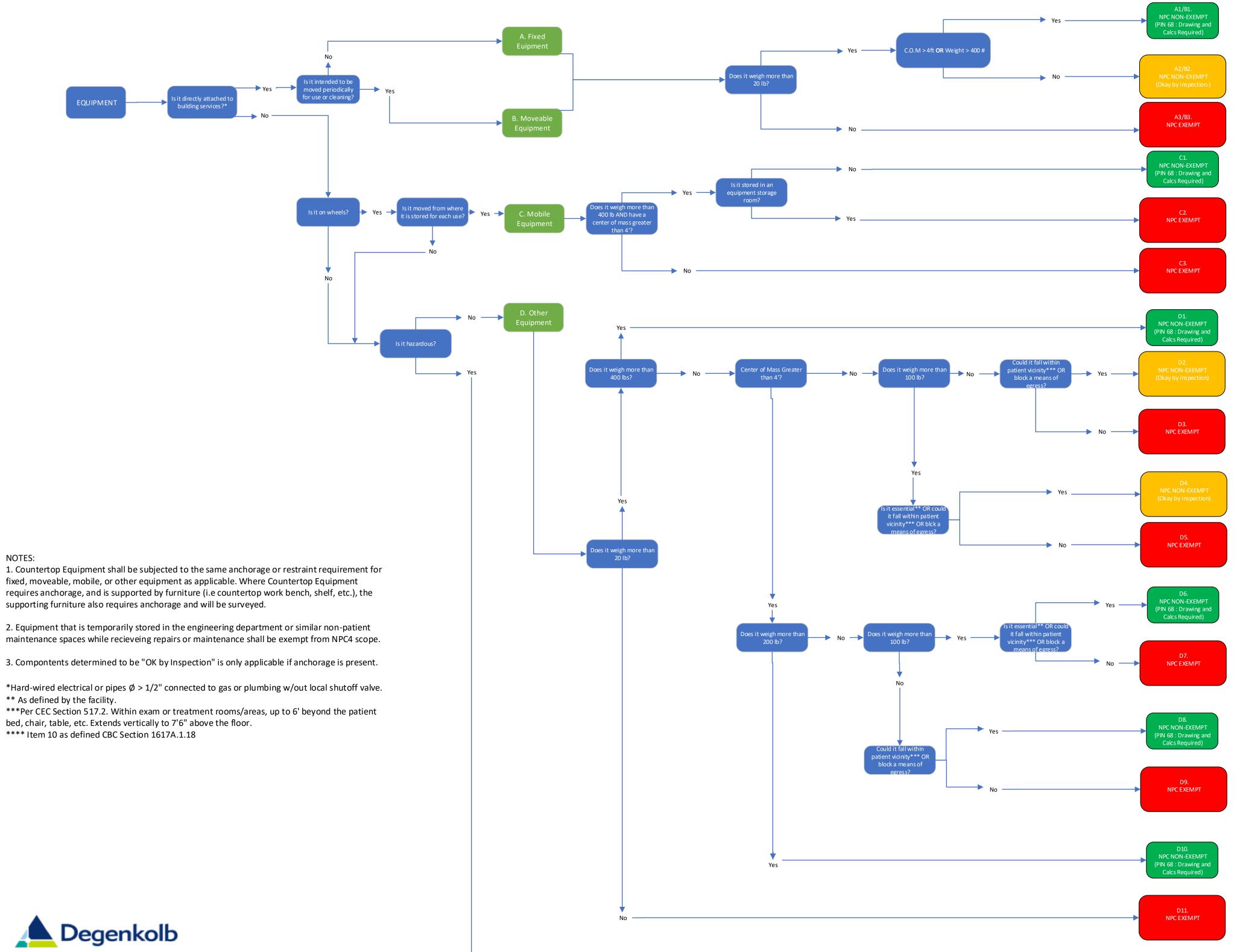
- 1. The purpose of this appendix is to illustrate how PIN 68 criteria are implemented for the purposes of existing equipment evaluation and future anchorage design requirements for NPC 4.
- 2. Photographs presented in this appendix are meant for illustrative purposes only. These conditions may or may not occur in the subject facility.
- 3. All conditions encountered in an existing facility may not be represented in this appendix.
- 4. NPC non-exempt components noted to be "OK By Inspection", if cataloged, will be noted as "Compliant" in the Equipment Inventory (Appendix D).



Nonstructural Evaluation Report – Appendix F App F3 of				
V4				
Facility:				

F.2 Degenkolb NPC Flowchart





NOTES:

1. Countertop Equipment shall be subjected to the same anchorage or restraint requirement for fixed, moveable, mobile, or other equipment as applicable. Where Countertop Equipment requires anchorage, and is supported by furniture (i.e countertop work bench, shelf, etc.), the supporting furniture also requires anchorage and will be surveyed.

2. Equipment that is temporarily stored in the engineering department or similar non-patient maintenance spaces while recieveing repairs or maintenance shall be exempt from NPC4 scope.

3. Compontents determined to be "OK by Inspection" is only applicable if anchorage is present.

*Hard-wired electrical or pipes $\emptyset > 1/2$ " connected to gas or plumbing w/out local shutoff valve. ** As defined by the facility.

bed, chair, table, etc. Extends vertically to 7'6" above the floor. **** Item 10 as defined CBC Section 1617A.1.18





Nonstructural Evaluation Report – Appendix F App F5 of 40				
V4				
Facility:				


F.3 Example Equipment




App F6 of 40

V4

Component Type (General)	Architectural Component - Furniture
Component Type (Specific)	Desks/Cubicles
PIN 68 Category	Other AME Components
Degenkolb Flowchart Reference	F5
NPC Exempt	Yes
OK by Inspection	N/A
Notes	Furniture except storage cabinets and bookshelves taller than 6'-0" (including contents) is exempt and is not required to be cataloged.








_

App F7 of 40

V4 Facility:

Component Type (General)	Architectural Component – Wall Mounted
Component Type (Specific)	Wall Mounted Shelves
PIN 68 Category	Other AME Components
Degenkolb Flowchart Reference	F4
NPC Exempt	No
OK by Inspection	Yes per Notes
Notes	The example component shown below is NPC non-exempt and will be cataloged.
	Wall-mounted or suspended architectural components will be cataloged if the component (including contents) weighs more than 20 lbs.
	Gravity load controls the design of the cantilevered shelf bracket. Contents are not restrained to the shelf during an earthquake. Therefore, the component attachment is "OK by Inspection". Evaluation/upgrade of the attachment for the component is not required.





App F8 of 40

V4

Component Type (General)	Architectural Component – Furniture
Component Type (Specific)	Furniture - Floor standing Cabinets (H>6'-0")
PIN 68 Category	Other AME Components
Degenkolb Flowchart Reference	F6
NPC Exempt	No
OK by Inspection	No
Notes	The example component shown below is NPC non-exempt and will be cataloged.
	Storage cabinets and bookshelves taller than 6'-0", including contents, will be cataloged.






App F9 of 40

V4 Facility:

Component Type (General)	Architectural Component – Furniture
Component Type (Specific)	Lockers
PIN 68 Category	Other AME Components
Degenkolb Flowchart Reference	F6
NPC Exempt	No
OK by Inspection	No
Notes	The example component shown below is NPC non-exempt and will be cataloged.
	Lockers, like storage cabinets and bookshelves, taller than 6'-0", will be cataloged.







App F10 of 40

V4

Facility:

Component Type (General)	Architectural Components – Furniture
Component Type (Specific)	Small Cabinets
PIN 68 Category	Other AME Components
Degenkolb Flowchart Reference	F1, F2, and F5
NPC Exempt	Yes
OK by Inspection	N/A
Notes	Furniture except storage cabinets and bookshelves 6' tall or greater with contents considered is NPC exempt and will not be cataloged.





App F11 of 40

V4

Facility:

Component Type (General)	Architectural Component – Furniture	
Component Type (Specific)	Furniture - Metro Shelves (H>6'-0")	
PIN 68 Category	Other AME Components	
Degenkolb Flowchart Reference	F6	
NPC Exempt	No	
OK by Inspection	No	
Notes	The example component(s) below is NPC non-exempt and will be cataloged.	
	Metro shelves and similar components taller than 6'-0", including contents, will be cataloged.	









App F12 of 40

V4

Facility:

	And its struct Osman and Osman and
Component Type (General)	Architectural Component – Casework
Component Type (Specific)	Built-in Wall Mounted Upper Cabinets
PIN 68 Category	Other AME Components
Degenkolb Flowchart Reference	F4
NPC Exempt	No
OK by Inspection	Yes per Notes
Notes	The example component shown below is NPC non-exempt and is not required to be cataloged.
	Wall-mounted or suspended architectural components will be surveyed if the component weighs more than 20 lbs.
	Gravity load controls the wall mounted cabinets. If screws are present at regular stud spacing, anchorage is "OK by Inspection". Evaluation/upgrade of the attachment for the component is not required.





App F13 of 40

V4

Component Type (General)	Architectural Component – Casework
Component Type (Specific)	Built-in Full Height Cabinets
PIN 68 Category	Other AME Components
Degenkolb Flowchart Reference	F6
NPC Exempt	No
OK by Inspection	Yes
Notes	The example component(s) shown below is NPC non-exempt and is not required to be cataloged.
	It is assumed the component(s) is integral to the wall construction and would not fall during a seismic event. Therefore, the component(s) is "OK by Inspection".







App F14 of 40

V4

Facility:

Component Type (General)	Architectural Component – Casework
Component Type (Specific)	Built-in Wall Mounted Lower Cabinets
PIN 68 Category	Other AME Components
Degenkolb Flowchart Reference	F2
NPC Exempt	Yes
OK by Inspection	NA
Notes	The example component shown below is NPC exempt and is not required to be cataloged.
	Floor supported architectural components will be cataloged if any of the following is true:
	 Weighs more than 400 lbs Center of mass greater than 4'-0"
	Otherwise, the component is NPC exempt and is not required to be cataloged.
	If the component is supporting countertop equipment that requires anchorage, see subsequent sections for Lower Cabinets/Furniture supporting Countertop
	Equipment.







App F15 of 40

V4

Facility:

Component Type (General)	Architectural Component – Furniture
Component Type (Specific)	Nursing Station Desks
PIN 68 Category	Other AME Components
Degenkolb Flowchart Reference	F5
NPC Exempt	Yes
OK by Inspection	N/A
Notes	The example component(s) shown below are NPC exempt and are not required to be cataloged.










App F16 of 40

V4

Component Type (General)	Electrical Components – Wall Mounted
Component Type (Specific)	Wall-mounted TVs (20 lbs – 200 lbs)
PIN 68 Category	Other AME Components
Degenkolb Flowchart Reference	F4
NPC Exempt	No
OK by Inspection	Yes per Notes
Notes	The example component shown below is NPC non-exempt and is not required to be cataloged.
	Wall-mounted or suspended architectural components will be surveyed if the component weighs more than 20 lbs. No TVs were observed to weigh more than 200lbs.
	Gravity load controls the wall-mounted TVs. If TVs appear to have appropriately sized mounting brackets and are attached to studs, attachment is assumed to be "OK by Inspection".







App F17 of 40

V4

Facility:

Component Type (General)	Refrigerators/Freezers
Component Type (Specific)	Non-Medical (staff refrigerators) and Vending Machine
PIN 68 Category	Other AME Components
Degenkolb Flowchart Reference	F2
NPC Exempt	Yes
OK by Inspection	N/A
Notes	The example component(s) shown below is NPC exempt is not required to be cataloged.
	"Other AME Components" will be cataloged if any of the following is true:
	 Weighs more than 400 lbs Center of mass greater than 4'-0"
	Mini and staff refrigerators clearly used for non-patient food storage do not fall under these requirements and therefore are NPC exempt.





App F18 of 40

V4

Component Type (Conerel)	Dlumbing Fixtures
Component Type (General)	Plumbing Fixtures
Component Type (Specific)	Restroom Fixtures
PIN 68 Category	Other AME Components
Degenkolb Flowchart Reference	F4
NPC Exempt	No
OK by Inspection	Yes per Notes
Notes	The example component(s) shown below will not be cataloged as the attachments of the component(s) are assumed to be "OK by Inspection".
	These are non-essential and usually installed based on manufacturer-provided brackets and assumed to be correctly installed. Therefore, they are "OK by inspection and not required to be cataloged.







App F19 of 40

∨4 Facility:

Component Type (General)	Fixtures & Decorations
Component Type (Specific)	Wall-Mounted Gift Shop Displays
PIN 68 Category	Other AME Components
Degenkolb Flowchart Reference	F5
NPC Exempt	Yes
OK by Inspection	N/A
Notes	The example components shown below will not be cataloged.





App F20 of 40

V4

|--|--|

Component Type (General)	Architectural Component – Furniture
Component Type (Specific)	Wall Mounted Display/Board
PIN 68 Category	Other AME Components
Degenkolb Flowchart Reference	F5
NPC Exempt	Yes
OK by Inspection	N/A
Notes	The example component shown below is NPC non-exempt and is not required to be cataloged.





App F21 of 40

V4

Component Type (General)	Electrical Components
Component Type (Specific)	Bed Lights (< 50 lbs)
PIN 68 Category	Other AME Components
Degenkolb Flowchart Reference	F1
NPC Exempt	Yes if less than 20 lbs
OK by Inspection	Yes per Notes
Notes	The example component shown below is NPC exempt and will not be to be cataloged.
	These lights are generally light (less than 20 lbs) and therefore they are not required to be cataloged. Light fixtures up to 50 lbs is "OK by Inspection".








App F22 of 40


V4

Facility:

Component Type (General)	Electrical Equipment
Component Type (Specific)	Wall-mounted electrical equipment/distribution NOT in panel (20 lbs – 100 lbs)
PIN 68 Category	Other AME Components
Degenkolb Flowchart Reference	F4
NPC Exempt	Yes if < 20 lbs
OK by Inspection	Yes per Notes
Notes	The example equipment below is NPC non- exempt and will not be cataloged.
	The equipment is generally light and uniformly distributed across wall studs with little eccentricity therefore, "OK by Inspection".










App F23 of 40

V4

Facility:

Component Type (General)	Architectural Components – Furniture
Component Type (Specific)	Tables/Chairs
PIN 68 Category	Other AME Components
Degenkolb Flowchart Reference	F1, F2, and F5
NPC Exempt	Yes
OK by Inspection	N/A
Notes	Furniture except storage cabinets and bookshelves 6'-0" tall or greater with contents considered is NPC exempt and will not be cataloged.






App F24 of 40

V4

Component Type (General)	Component with Hazardous Contents
Component Type (Specific)	Waste/Storage Bins for Hazardous Materials
PIN 68 Category	Other AME Components
Degenkolb Flowchart Reference	F5
NPC Exempt	Yes
OK by Inspection	N/A
Notes	Small waste and storage bins for hazardous materials are NPC exempt and is not required to be cataloged.







.....

App F25 of 40

V4

Component Type (General)	Mechanical
Component Type (Specific)	Tanks >400 lbs or C.G. > 4'-0"
PIN 68 Category	Fixed or Moveable Equipment
Degenkolb Flowchart Reference	A1
NPC Exempt	No
OK by Inspection	No
Notes	The example component shown below is NPC non-exempt and will be cataloged. The tank shown below is attached to building utility line(s) and is considered to be Fixed Equipment.





App F26 of 40

V4

Component Type (General)	Mechanical
Component Type (Specific)	Tanks 20 lbs – 400 lbs and C.G. < 4'
PIN 68 Category	Fixed or Movable Equipment
Degenkolb Flowchart Reference	B2
NPC Exempt	Yes
OK by Inspection	N/A
Notes	The example component(s) shown below is NPC exempt and is not required to be cataloged.
	The tanks shown below are attached to building utility line(s) and are routinely replaced. Therefore, the component is considered to be Moveable Equipment. Furthermore, the tanks weigh less than 400# and have center of mass less than 4'-0", therefore the component is NPC exempt.





_

App F27 of 40

∨4 Facility:

Component Type (General)	Mechanical
Component Type (Specific)	MEP Equipment
	20 lbs – 400 lbs and C.G. < 4'
PIN 68 Category	Fixed Equipment
Degenkolb Flowchart Reference	A1
NPC Exempt	No
OK by Inspection	Yes
Notes	The example component(s) shown below is NPC exempt and is not required to be cataloged.







App F28 of 40

V4

Component Type (General)	Medical Equipment
Component Type (Specific)	Headwall Units
PIN 68 Category	Fixed Equipment
Degenkolb Flowchart Reference	A1
NPC Exempt	No
OK by Inspection	Yes per Notes
Notes	The example component(s) shown below NPC non-exempt and is not required to be cataloged. Headwall units often include connections to MEP lines (i.e. med gas).
	Headwall units are built integral with the wall and the component would not fall during a seismic event, and therefore the attachments is assumed to be "OK by Inspection" and not required to be cataloged.










App F29 of 40

V4

Component Type (General)	Electrical Equipment
Component Type (Specific)	Recessed Panels (< 200 lbs)
PIN 68 Category	Fixed Equipment
Degenkolb Flowchart Reference	A1
NPC Exempt	No
OK by Inspection	Yes per Notes
Notes	The example component(s) shown is not required to be cataloged as the attachments of the component(s) are assumed to be "OK by Inspection".
	Recessed panels are built integral with the wall and assumed the component would not fall during a seismic event, therefore, the attachment is assumed to be "OK by Inspection" and not required to be cataloged.







App F30 of 40

V4

Facility:

Component Type (General)	Medical Equipment
Component Type (Specific)	Pneumatic Tube Station (< 200 lbs)
PIN 68 Category	Fixed Equipment
Degenkolb Flowchart Reference	A2/B2
NPC Exempt	No
OK by Inspection	Yes per Notes
Notes	The example component(s) shown is not required to be cataloged as the attachments of the component(s) are assumed to be "OK by Inspection".
	The component built integral with the wall and assumed the component would not fall during a seismic event, therefore, the attachment is assumed to be "OK by Inspection" and not required to be cataloged.






_

App F31 of 40

V4

Component Type (General)	Appliances
	••
Component Type (Specific)	Kitchen Stove/Oven
PIN 68 Category	Moveable Equipment
Degenkolb Flowchart Reference	A1
NPC Exempt	No
OK by Inspection	No
Notes	This example component(s) shown below is NPC non-exempt and will be cataloged.
	Moveable Equipment attached to building services will be cataloged if any of the following is true:
	 Weighs more than 400 lbs Center of mass greater than 4'-0"





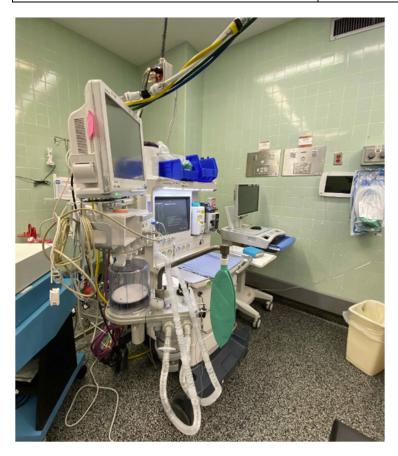


_

App F32 of 40

V4

Component Type (General)	Mobile Equipment
Component Type (Specific)	Medical Equipment >400 lbs and C.G. > 4'-0"
PIN 68 Category	Mobile Equipment
Degenkolb Flowchart Reference	C1
NPC Exempt	No
OK by Inspection	No
Notes	The example component shown below is NPC non-exempt and will be cataloged.
	Mobile Equipment is cataloged if all the following is true:
	 Weighs more than 400 lbs and has a center of mass greater than 4'-0" Not in a storage room
	Otherwise, the component is NPC exempt and is not required to be cataloged.





App F33 of 40

V4

Component Type (General)	Mobile Equipment
Component Type (Specific)	Medical Equipment <400 lbs or C.G. < 4'-0"
PIN 68 Category	Mobile Equipment
Degenkolb Flowchart Reference	C3
NPC Exempt	Yes
OK by Inspection	NA
Notes	The example component shown below is NPC exempt and is not required to be cataloged.
	Mobile Equipment is cataloged if all the following is true:
	 Weighs more than 400 lbs. and has a center of mass greater than 4'-0" Not in a storage room
	Otherwise, it is NPC exempt and not required to be cataloged.





App F34 of 40

V4 Facility:

Component Type (General)	Refrigerators/Freezers
Component Type (Specific)	Medical Refrigerators/Freezers
PIN 68 Category	Other Equipment
Degenkolb Flowchart Reference	D1, D5, D7, D9
NPC Exempt	No
OK by Inspection	No
Notes	The example component(s) shown below is NPC non-exempt and may be cataloged.
	This type of equipment will be surveyed but considered "Okay By Inspection" if any of the following is true:
	 Essential and greater than 100 lbs and has a center of mass less than 4'-0" Within patient vicinity, greater than 20 lbs, and has a center of mass less than 4'-0" If fallen, would block path of egress, greater than 20 lbs, and has a center of mass less than 4'-0"
	This type of equipment will be cataloged if any of the following is true:
	 Essential and greater than 100 lbs and has a center of mass greater than 4'-0" Within patient vicinity, greater than 20 lbs, and has a center of mass greater than 4'-0" If fallen, would block path of egress, greater than 20 lbs, and has a center of mass greater than 4'-0" Weighs more than 200 lbs and has a center of mass greater than 4'-0" Weighs more than 400 lbs
	Otherwise, the component is NPC exempt and is not required to be cataloged.



App F35 of 40

V4 Facility:





App F36 of 40

V4

|--|

	1	
Component Type (General)	Mechanical	
Component Type (Specific)	Refill Tanks	
PIN 68 Category	Other Equipment	
Degenkolb Flowchart Reference	D1, D5, D7, D9 (most common)	
NPC Exempt	No	
OK by Inspection	Yes	
Notes	The example component(s) shown below is NPC non-exempt and not required to be cataloged.	
	Similar components are NPC exempt if all the following are true:	
	 Essential and greater than 100 lbs and has a center of mass greater than 4'-0" Within patient vicinity, greater than 20 lbs, and has a center of mass greater than 4'-0" If fallen, would block path of egress, greater than 20 lbs, and has a center of mass greater than 4'-0" Weighs more than 200 lbs and has a center of mass greater than 4'-0" Weighs more than 400 lbs 	
	Otherwise, the component will be cataloged.	
	Tanks in storage are assumed to be "OK by Inspection" if chained or restrained.	





App F37 of 40

V4 Facility:

Component Type (General)	Counter Mounted Equipment	
Component Type (Specific)	Countertop Lab Equipment	
PIN 68 Category	Countertop Equipment (Fixed, Movable, Mobile or Other)	
Degenkolb Flowchart Reference	N/A	
NPC Exempt	No	
OK by Inspection	No	
Notes	The example component shown below is NPC non-exempt and will be cataloged.	
	Countertop Equipment will be classified and evaluated as either Fixed, Movable, Mobile or Other. It will be cataloged if it requires calculations or anchorage per PIN 68.	







App F38 of 40

∨4 Facility:

Component Type (General)	Architectural Component – Casework/Furniture
Component Type (Specific)	Lower Cabinets/Furniture supporting Countertop Equipment
PIN 68 Category	Other AME Components
Degenkolb Flowchart Reference	N/A
NPC Exempt	No
OK by Inspection	No
Notes	The example component shown below is NPC non-exempt and will be cataloged.
	Components supporting Countertop Equipment are to be cataloged when the countertop equipment requires calculations or anchorage.







App F39 of 40

V4

Component Type (General)	Equipment with Hazardous Contents	
Component Type (Specific)	Floor-standing Cabinets – Hazardous	
PIN 68 Category	Hazardous Contents	
Degenkolb Flowchart Reference	F6	
NPC Exempt	No	
OK by Inspection	No	
Notes	The example component shown below is NPC non-exempt and will be cataloged.	
	Equipment that is clearly or known to be housing hazardous contents will be cataloged.	







App F40 of 40

V4

Component Type (General)	Medical Equipment	
Component Type (Specific)	Medical Equipment	
PIN 68 Category	Temporary Equipment	
Degenkolb Flowchart Reference	N/A	
NPC Exempt	Yes	
OK by Inspection	N/A	
Notes	This example equipment is temporarily stored in the engineering department, or similar non- patient maintenance spaces while receiving repairs or maintenance shall be exempt from NPC 4 scope.	









Appendix G Letters for Buildings Exempt from NPC Evaluation

AHMC NPC-5 Evaluation 8 December 2023 pg. 1

NPC 5 – Size of Emergency Water Storage

Emergency Water Storage Requirements:

The emergency water storage capacity is computed based on the existing water usage under normal operating conditions.

For acute care hospital facilities or buildings required to meet NPC-5, on-site water supply of not less than 150 gallons of potable water per licensed bed shall be provided. In no event shall the campus on-site water storage capacity be less than one tank with at least 5,000 gallons capacity.

The NPC-5 requirement refers to both potable water as well as industrial/process water to operate hospital utilities and equipment to support 72 hours of emergency operations.

Emergency Water Storage Tanks Sizing:

Water Usage under Normal Operating Conditions:

1. Building Water Meter Readings:

There are four water meters under 700 River Dr: Main Hospital (BLD-00469), ED addition/Labs (BLD-00471, BLD-00473), Diagnostic Imaging, and Patient Service Building (PSB). PSB is an outpatient service building and is excluded from the NPC 5 study. The table below lists the average gallon per day for the NPC-5 buildings/areas.

Buildings/BLD Numbers	Avg. Gallons Per Day	Total Gallons in 72 hours
Main Hospital (BLD-00469)	6,183	18,550
ED Additions/Labs	947	2,842
(BLD-00471, BLD-00473)	547	2,842
Diagnostic Imaging	222	666
Total	7,353	22,060

- 2. Current Licensed Bed Counts for the campus is 25 beds.
- 3. Under normal operating conditions the average water consumption is 294 gallons/day/bed.

Existing Water Storage Tanks and Connections on Campus:

- 1. There is an existing 5,000-gallon water storage tank located at the south side of the PSB. The tank is connected to city water main which serves PSB and AJ Gray Building (non-acute care buildings)
- Another 2,500-gallon water storage tank is located at the north side of the Central Utility Plant (BLD-00470). The tank is connected to an underground well which serves irrigation water, it is considered non-potable, although the well water is tested weekly. The 2,500 gallons water storage is excluded from this NPC-5 study.

Analysis and Findings:

- The existing 5,000-gollon water storage tank serving PSB and AJ Gray Building is located away from the existing water main serving the acute-care buildings, as shown in the Emergency Water Storage Exhibit attached, as such, connecting the existing water storage tank to the water main will require extensive piping connection.
- 2. When utilizing the well water as the emergency water supply source, a future well study shall be conducted to confirm water quality or water treatment for potable use, and to show anticipated average daily output from the well.
- 3. Installing a new emergency water storage tank near the existing water main is recommended. The table below lists the required water storage without water rationing:

Water Storage Tank	Volume
Emergency Water Storage	22,060 gallons
required over 72 hours (under	,,,,,,,,,,,,,,,,,,,,,,,,,,,,,,,,,,,,,,,
normal operation without rationing plan)	
Recommended new tank size (assume tank full at 80% or less of	30,000 gallons
rated capacity)	

4. The table below summarizes the infrastructure/equipment required for the emergency water storage and water delivery to the hospital, and recommendations.

Equipment	Location	Capacity	Recommendations
 A new 30,000 Gallons Underground Fiberglass Storage Tank for Potable Water New set of duplex pumps 	New Yard	30,000 gallons Approx. 12'dia. X 44'L	 Install a 30,000 gallons underground water storage tank. Install a new set of pumps to deliver water to the hospital from the tank. Connect a water main from the tank to the main hospital. 480V, 3W+G will have to be derived from the HCAI Building – CUP (BLD-00470)

AHMC NPC-5 Evaluation 8 December 2023 pg. 3

NPC 5 – Size of Emergency Wastewater Storage

Emergency Sanitary Waste Holding Requirements:

The Hospital shall have an onsite holding tank(s) to store sewage and liquid waste sufficient to operate essential hospital utilities and equipment in the acute care hospital building, to support 72 hours of continuing operation in the event of an emergency. The emergency waste holding capacity calculation is based on the Emergency Water Usage under this evaluation.

Emergency Sanitary Waste Holding Tank Sizing:

Sanitary Waste under Normal Operating Conditions:

 Assume sanitary drainage under normal operation is based on the potable water usage over 72 hours. The total anticipated wastewater will be less or equal to 22,060 gallons, considering industrial water loss is due to evaporation or equipment process in lieu of direct drainage.

Possible Water Rationing Plan:

- 1. A maximum 30,000-gallon of wastewater holding tank is based on the 72 hours of normal operating conditions.
- 2. A minimum of 24 hours, 10,000-gallon of holding tank is recommended.
- 3. In the 24-72-hour time frame, sewer trucks can be utilized for pumping wastewater from the holding tank.

Analysis and Recommendations:

- 1. The hospital currently does not have an on-site sanitary waste holding tank.
- 2. There is a single underground lateral 8" sanitary sewer (SS) connected to the City Sewer Manhole on Cypress Street.
- 3. It's recommended that a sanitary waste holding tank be installed underground north of the Central Utility Plant (BLD-00470). The waste holding tank will intercept the existing 8" SS from the hospital. Wastewater will be diverted to the storage tank during emergencies. A service call for a sewage truck to remove waste from the tank or an automatic pumping station can be provided as part of the tank installation. (See Emergency Waste Holding Tank Exhibit for location)

NPC 5 – Onsite Fuel Oil Supply for 72 hours

Onsite Fuel Oil Supply Capacity Requirements:

An onsite emergency system as defined in the California Electrical Code is incorporated into the building electrical system for critical care areas. Additionally, the system shall provide radiological service and an onsite fuel supply for 72 hours of acute care operation.

Existing Generators and Fuel Oil Storage on Campus Summary:

Location	Generator Equipment (Kw)	Existing Fuel Oil Storage	
Existing Tank Yard,	80	1,000 gallons	
South of PSB			
Generator Room,	250	5,000 gallons	
North of Main Hospital		_	

Fuel Oil Storage required to support 72 hours of operation:

Location	Generator Equipment (Kw)	Fuel Supply over 72 Hrs*	Required Fuel Oil Tank Capacity**
Existing Tank Yard, South of PSB	80	540 gallons	720 gallons
Generator Room, North of Main Hospital	250	1,700 gallons	2,300 gallons
Total Fuel Oil Required over 72 Hrs:		2,240 gallons	

*Calculation based on 7 gallon per hour fuel consumption per 100 kw for worse case scenario of 100% load at each Generator.

**NFPA 110 requires tank capacity at least 133% of required consumption.

Based on the calculated fuel supply for 72 hrs, the existing onsite Fuel Tanks therefore has sufficient capacity to provide the required NPC-5 Fuel Supply Storage.



2023-08-28

Mendocino Coast District Hospital Water Info:

Total Patient Beds: 25

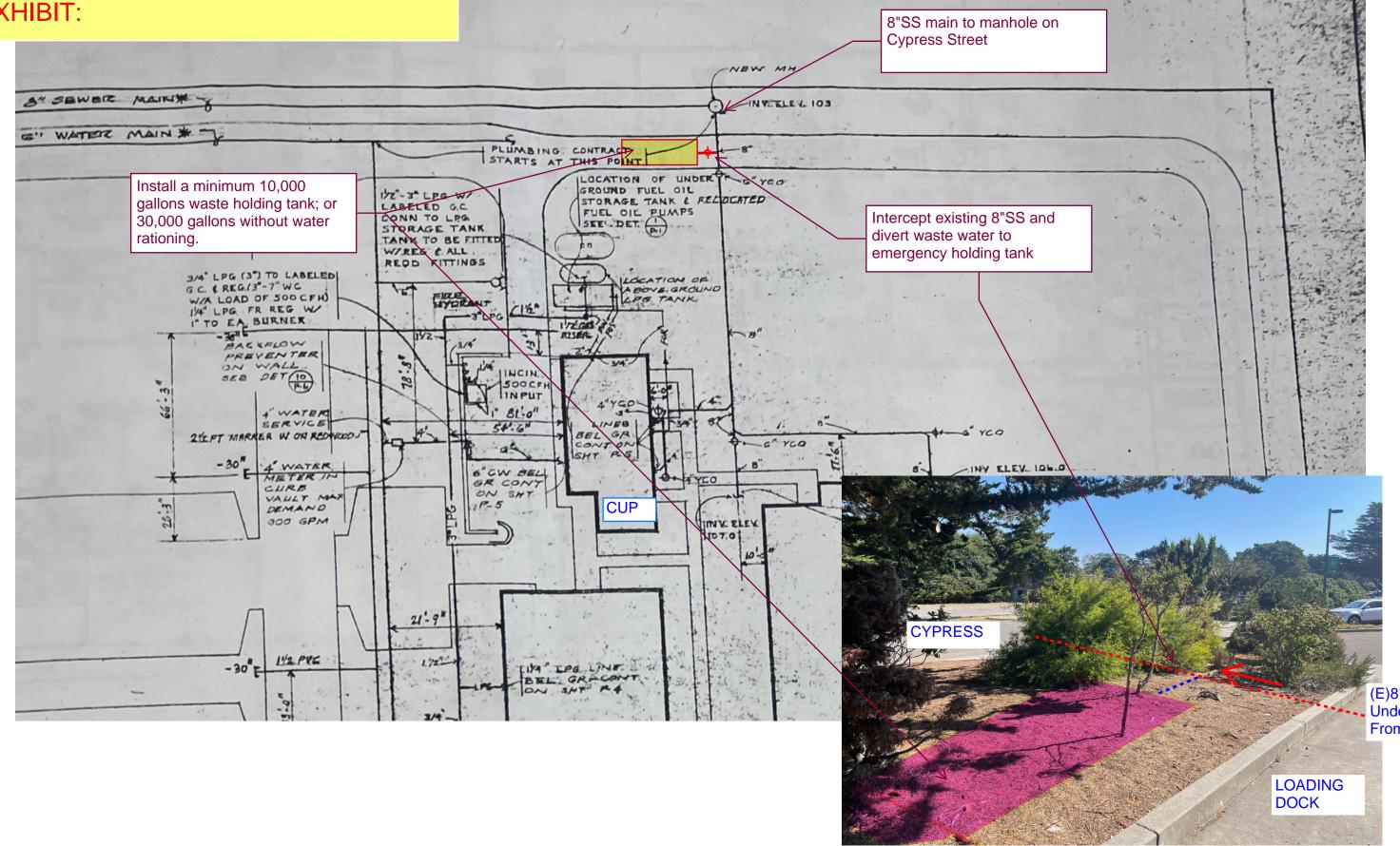
Four existing water meters:

- 1. Main Hospital
- 2. Emergency/Lab
- 3. Diagnostic Imaging
- 4. Patent Service Bldg (PSB).

Two existing water storage tanks and a well (see Exhibit to the left)

Well water test weekly. Well currently serve irrigation.

EMERGENCY WASTE HOLDING TANK EXHIBIT:



(E)8"SS Underground From Buildings

